



IOA Price Guide Index

*For ease of use click on the page number to view specific product page

General Information	3	Sleepers	98
Statement of Limited Warranty	4	Stay 88 Sleeper	99
Purchase Order Requirements	6	Cama Sofa	100
Specifying COM Upholstery with Repeats	8	Full House Sleeper	101
Standard Product Finishes	9	Horizon Sleeper	102
Waiting Room and Lounge Seating	15	Lota Sleeper	103
25 Square	16	Nook Sleeper	104
30 Square	28	Sideline Sleeper	105
Capri Lounge	41	Stay Sleeper Bench	107
Leo Lounge	43	Sonno Sleeper	108
Milano Lounge	46	Specialty Products	109
Behavioral Health Lounge	48	360 Ottoman	110
		Breeze	111
Tandem Seating	49	Delos Benches	113
Catesby Tandem	51	FunForms	115
Oliver Tandem	58		
Paola Tandem	67	Tables	117
		Cama Tables	118
		Cantilever Tables	119
Recliners	74	Catesby Tables	121
Annina Recliner	75	Delos Tables	125
Cama Recliner	77	Joey Tables	130
Eva Recliner	78	Leo Tables	131
Ivy Recliner	80	Prato Tables	132
Kangaroo Recliner	81		
Suspend Recliner	85	Accessories	134
		Standard Accessories Glider Lock-Out	135
Gliders / Rockers	93	Rolling Foot Tray Casters Tables	136
Annina Glider	94	Ergotron Arm and Electronics Drawers	137
Cama Glider & Ottoman Kangaroo Glider		Folding Arm Rest Central Locking System Stirrups	



General Information

Statement of Limited Warranty
Purchase Order Requirements
Shipping Program
Specifying COM Upholstery with Repeats
Standard Product Finishes

Statement of Limited Warranty

Subject to the limitations set forth below, Images of America, Inc. ("IoA") warrants to the original purchaser and subject to the limitations stated herein that, all merchandise manufactured by IoA (except electrical components) shall be free of defects in material and workmanship for a period of TWELVE (12) YEARS. Electrical components shall carry a FIVE (5) YEAR warranty. No other person or entity is authorized to make or express any warranty, promise, and affirmation of fact or assume any other liability on behalf of IoA in connection with its products except, as specifically set forth in the warranty. IoA does not make any warranties other than those included within this Statement of Limited Warranty.

All warranty periods start running as of the product's original shipping date from IoA to the original purchaser.

During the applicable warranty period, IoA will repair or replace, at IoA's sole discretion, defective products free of charge.

To request warranty service, the original purchaser must send a detailed description of the specific defect as well as the date the product was purchased, the original purchase invoice number (or other documentation that establishes proof of purchase) to IoA, Inc., 829 Blair St., Thomasville NC, 27360 or by fax to 336.476.3016 or by e-mail to ioa@ioa-hcf.com.

1) The TWELVE YEAR warranty applies to the following:

- A) All moving and nonmoving components within IoA-manufactured chairs, tables, recliners, and sleepers including the non-electrical mechanisms included within any such product.
- B) The structural components comprising IoA-manufactured products including arms, seats, back rest and foot rest construction.
- C) This warranty includes all parts and labor required for the repair or replacement of covered parts/components.

2) The FIVE YEAR warranty applies to the following:

- A) All electric motors, transformers, switches, wiring and any additional electrical components within an IoA manufactured product.
- B) This warranty includes all parts and labor required for the repair or replacement of covered parts/components.

3) This Statement of Limited Warranty does not apply to the following:

- A) Damages to IoA products caused by purchaser's transfer, storage, handling, mainTWELVEance, accident, modifications, alterations, or repair/service to a product performed by anyone other than IoA's personnel.
- B) Damages caused by purchaser's installation of an IoA product in a manner not in accordance with either IoA's recommended installation instructions or standard industry procedures.
- C) Damages caused by purchaser's abuse, misuse and/or negligence of or with respect to the IoA product.
- D) Damages caused to an IoA product in purchaser's possession due to fire, flood, excessive corrosion, acts of God, war or terrorism.
- E) Damages to an IoA product's wood finishes caused by impact and/or abrasion.
- F) Covering materials and fabrics incorporated into or on an IoA product.
- G) Damages caused to an IoA product by chemical agents or solvents including without limitation, germicides, but excluding alcohol or bleach solutions.
- H) Damages sustained during transit to any IoA product that were NOT noted by the purchaser on the original bill of lading at the time of delivery.
- I) Changes in color to an IoA product caused by excessive sunlight or intense lighting.
- J) Noises emitted from an IoA product (including, without limitation, squeaks and popping).

Statement of Limited Warranty

No other person or entity is authorized to make or express any warranty, promise, and affirmation of fact or assume any other liability on behalf of IoA in connection with its products except, as specifically set forth in the warranty. IoA does not make any warranties other than those included within this Statement of Limited Warranty.

TO THE EXTENT PERMITTED BY LAW, IOA HEREBY DISCLAIMS ALL OTHER WARRANTIES WHATSOEVER, EXPRESSED OR IMPLIED, INCLUDING ANY WARRANTY OF MERCHANTABILITY OR FITNESS FOR A PARTICULAR PURPOSE. IF ANY IMPLIED WARRANTY ARISES UNDER STATE LAW, ANY AND ALL IMPLIED WARRANTIES (INCLUDING ANY WARRANTY OF MERCHANTABILITY AND FITNESS FOR A PARTICULAR PURPOSE) ARE LIMITED IN DURATION TO THE DURATION OF THIS WRITTEN WARRANTY, TO THE EXTENT ALLOWED BY LAW. IN NO EVENT SHALL IOA HAVE ANY OTHER LIABILITY OR ANY MONETARY LIABILITY TO BUYER IN EXCESS OF THE PURCHASE PRICE OF IOA PRODUCTS. IOA EXCLUDES AND WILL NOT BE LIABLE FOR OR PAY INCIDENTAL, CONSEQUENTIAL OR SPECIAL DAMAGES UNDER IOA'S WARRANTIES. SOME JURISDICTIONS DO NOT ALLOW EXCLUSIONS OR LIMITATIONS OR INCIDENTAL, CONSEQUENTIAL OR SPECIAL DAMAGES OR LIMITATIONS ON HOW LONG AN IMPLIED WARRANY LASTS, SO THE ABOVE LIMITATIONS OR EXCLUSIONS MAY NOT APPLY TO PURCHASER.

The language within this Statement of Limited Warranty shall be construed according to the laws of the State of North Carolina without regard to its choice of law provisions. The parties acknowledge the exclusive jurisdiction of the federal and state courts of the State of North Carolina. Any claims or disputes under this Statement of Limited Warranty shall be heard exclusively in any state or federal courts sitting in Davidson County, North Carolina, and both parties expressly consent to the personal jurisdiction and venue of the North Carolina state and federal courts for such actions.

For any assistance, questions or comments, please contact: IoA Customer Service at (336) 475-7106.

All prices herein are list prices effective with the date printed on the cover, and supersede all other published price lists. Prices are subject to change without notice, unless quoted in writing.

Purchase Order Requirements

- 1. All purchase orders must be faxed, mailed, or e-mailed to us.
- 2. Contact person, phone, fax numbers and "end user' must be included on all purchase orders.
- 3. Please specify whether the order is to be made with COM or IoA Fabric.
- 4. Fabric specifications must include fabric manufacturer, pattern, and color and must be listed on purchase order, EVEN IF IT IS COM FABRIC.
- 5. If you are providing the fabric for the order (COM fabric), we will need to know the repeat information.
- 6. If a quotation was provided, please reference this quote # on your purchase order so that we may honor any special pricing you may have been given.
- ** IF ANY OF THE ABOVE REQUIREMENTS ARE NOT MET, THE PURCHASE ORDER WILL BE LISTED AS INCOMPLETE, AND YOUR ORDER WILL BE PLACED ON A TEMPORARY HOLD PENDING RECEIPT OF REQUIRED INFORMATION.

ORDER ACKNOWLEDGMENT

Once we receive and process the purchase order, you will receive an order acknowledgement which lists the product specifications by which your order will be manufactured. We ask that you carefully review the acknowledgment, sign it and fax back to our office as soon as possible. If any changes need to be made, please let us know immediately. Along with the acknowledgement, you will receive a request for deposit unless terms have been set-up for you.

PAYMENT TERMS

Payment terms are net 30 days from date of invoice for customers with pre-approved credit. Credit terms are established on an order-by-order basis, based on the customer's willingness and ability to meet their payment obligations as they become due. Past due accounts are subject to finance charges of 1.5% per month (18% annually) or the maximum rate allowed by law. Credit terms are subject to change without notice. If you have any questions on your account please contact our credit department. Because our products here at Images of America are custom created to fit each individual customer's needs and specifications, a 50% nonrefundable deposit is required before production can be scheduled, with the remaining balance due before shipment according to our standard terms of payment. It also allows us to keep our prices within the customer budget.

New Accounts: To apply for credit, complete an IoA credit application. Credit terms will be considered from this information.

FREIGHT IS NOT INCLUDED IN PRICING - FOB FACTORY Prices are intended for FOB Factory even if Prepaid/Add.

Purchase Order Requirements

FABRIC SELECTION

If your order includes a fabric selection being provided by Images of America (IoA Fabric), we must receive your deposit (if required) before ordering fabric. At that time, we will order the fabric and if we are advised of any anticipated delay, we will contact you immediately. If your order includes fabric being provided by you or your customer (COM fabric), we must receive it, as well as the deposit if required, before production will begin.

SHIP DATE / LEAD TIME

Once we receive your COM fabric (if applicable) AND/OR deposit, we will notify you of the estimated ship date and lead time. If you require a lead time of less than the date given by your customer service representative, you must indicate this in writing so that we can schedule an emergency production meeting to determine if a sooner ship date will be possible. Custom items will require a 12-16 week lead time. When your order is nearing completion, we will contact you to request the remaining balance. Upon receipt of the balance, we will ship your order as scheduled.

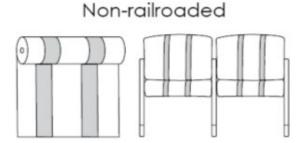
We welcome any questions you may have and look forward to working together to provide the best experience possible with the team at Images of America, Inc.

PLEASE REMEMBER TO ALWAYS INDICATE ON YOUR PURCHASE ORDER EXACTLY WHAT YOU ARE EXPECTING TO RECEIVE.

Include fabric and wood finishes, urethane, acrovyn selections, any special customizations, split fabric locations (which fabric goes on which part of the chair), optional accessories, and any special delivery requirements.

Specifying COM Upholstery with Repeats: (Customers Own Material)





The yardage requirements shown in the fabric price list are based on non-directional 54" wide material applied railroaded. The following conversion chart should be used to calculate the yardage required when the COM used us less than 54" wide and/or has a repeat of 2" or more.

Width	54"	50"	48"	45"	36"
0"-2"	0%	10%	15%	40%	60%
2"-7"	12%	20%	27%	52%	72%
7"-13"	20%	30%	35%	60%	80%
13"-21"	22%	32%	37%	62%	82%
21"-27"	25%	35%	40%	65%	85%
72"-36"	28%	40%	55%	75%	95%

As standard procedure, IoA Healthcare cuts and reserves the right to cut fabric as railroaded, or apply the fabric according to the weave unless the purchase order specifies otherwise. Fabrics are railroaded when possible on larger items. It is best to send a cutting to the factory for quotation if there is a question or when an order requires 50 yards or more of fabric.

Orders specifying COM are not scheduled for production until all material is received, inspected and approved by our cutting department.

How to ship COM


All COM must be shipped prepaid, and the supplier of the material must have properly marked the package with the yardage included, your company name and purchase order number. IoA Healthcare is not responsible for the failure of any COM and acceptance does not imply any liability whatsoever. We inspect for flaws and mill imperfections and as some are difficult to recognize, we are not responsible for defects color or dye variations. **You may send a cutting or memo sample for approval before placing your order to be sure that any particular material may be approved for use on our products.

COM should be sent to:

IoA Healthcare Furniture 1010 Blair St. Thomasville, NC 27360

Standard Product Finishes

Please note: Some finishes may not be available on all products. Please verifiy availability before specifying. *Digital colors are an approximation, please order physical samples for selecting finishes.



Standard Product Finishes

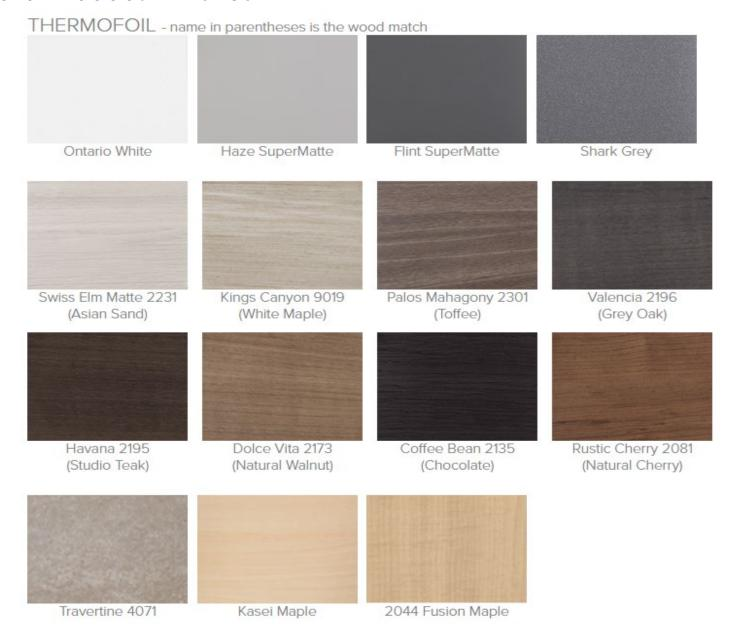




Standard Product Finishes



Standard Product Finishes



Standard Product Finishes

LAMINATE - name in parentheses is the wood match



Standard Product Finishes





Waiting Room and Lounge Seating

25 Square Frame Typical

Product Code	Style	Type	Description	Dimens	ions	Weight Cap.
25sq-1	25 Square	Frame Typical	25square - Frame - 1	Overall	Specific	350 lbs.
			zosquare - Frame - 1	25w x 25d	12.5h	each seat
= =	List			'		
	\$540					
Product Code	Style	Туре	Description	Dimens	sions	Weight Cap.
25sq-2	25 Square	Frame Typical	25square - Frame - 2 inline	Overall	Specific	350 lbs.
			zosquare - Frame - z mine	50w x 25d	12.5h	each seat
	List			'		
1 1 1	\$920					
Product Code	Style	Туре	Description	Dimens	ions	Weight Cap.
25sq-3	25 Square	Frame Typical	25square - Frame - 3 inline	Overall	Specific	350 lbs.
	-		zosquare - Frame - 3 mille	75w x 25d	12.5h	each seat
 -	List			'		
	\$1,666					
Product Code	Style	Туре	Description	Dimens	sions	Weight Cap.
25sq-4	25 Square	Frame Typical	05 5 4:1:	Overall	Specific	350 lbs.
			25square - Frame - 4 inline	100w x 25d	12.5h	each seat
 	List			ı		
	\$2,144					
	ΨΖ,1→4					

25 Square Frame Typical Options

Base Color Options

STANDARD Powder coated base in standard IOA colors - must specify color

No Upcharge

4000CPF Custom powder coated finish upcharge per color - NET

\$164

\$2,660

25 Square Frame Typical

Product Code	Style	Туре	Description	Dimer	nsions	Weight Cap.
25sq-5	25 Square	Frame Typical	25square - Frame - 5 inline	Overall	Specific	350 lbs.
tra materia materia materia materia			zosquare - Frame - 5 iniline	125w x 25d	12.5h	each seat
	List			•		

Product Code	Style	Type	Description	Dimens	ions	Weight Cap.
25sq-6	25 Square	Frame Typical	25square - Frame - 6 inline	Overall	Specific	350 lbs.
			23square - Frame - O inime	150w x 25d	12.5h	each seat
	List			ı		

Product Code	Style	Туре	Description	Dimen	sions	Weight Cap.
25sq-7	25 Square	Frame Typical	25square - L-Frame 2x2	Overall	Specific	350 lbs.
			23square - L-Frame 2x2	75w x 75d	12.5h	each seat
	List					

Product Code	Style	Туре	Description	Dimensi	ons	Weight Cap.
25sq-8	25 Square	Frame Typical	25square - L-Frame 3x2	Overall	Specific	350 lbs.
	l ich		255quare - L-France 3x2	75w x 50d	12.5h	each seat
	<u>List</u> \$2,144					

Product Code	Style	Туре	Description	Dimen	sions	Weight Cap.
25sq-9	25 Square	Frame Typical	25square - L-Frame 3x3	Overall	Specific	350 lbs.
	List		235quale - E-Frame 3X3	75w x 75d	12.5h	each seat
- 	\$2,618					

25 Square Frame Typical Options

Base Color Options

STANDARD Powder coated base in standard IOA colors - must specify color 4000CPF Custom powder coated finish upcharge per color - NET

No Upcharge

\$164

25 Square Frame Typical

Product Code	Style	Type	Description	Dimens	ions	Weight Cap.
25sq-10	25 Square	Frame Typical	05	Overall	Specific	350 lbs.
			25square - L-Frame 4x4	100w x 100d	12.5h	each seat
	List			ı		
}- { -}	\$3,611					
}- 	ψ3,011					
L_±i						
Product Code	Style	Type	Description	Dimens	sions	Weight Cap.
25sq-11	25 Square	Frame Typical	25square - L-Frame 4x2	Overall	Specific	350 lbs.
			233quare Errame 4x2	100w x 50d	12.5h	each seat
1 1 1 1	List			'		
	\$2,054					
<u>. 43</u>	+-,					
B 1 10 1	01.1		5	<u>.</u> .		
Product Code	Style	Type	Description	Dimens		Weight Cap.
25sq-12	25 Square	Frame Typical	25square - L-Frame 5x2	Overall	Specific	350 lbs.
						anch cont
			200quare E Francosse	125w x 50d	12.5h	each seat
	List		255quare E France 5A2	125w x 50d	12.5h	each seat
	List \$3,376		255quare E France 5A2	125w x 50d	12.5h	each seat
	List \$3,376		255qddr E Ffdrie 5A2	125w x 50d	12.5h	each seat
Product Code	\$3,376	Type		ļ		
Product Code	\$3,376 Style	Type	Description Description	Dimens	sions	Weight Cap.
Product Code 25sq-13	\$3,376	Type Frame Typical		Dimen: Overall	sions Specific	Weight Cap. 350 lbs.
	\$3,376 Style		Description	Dimens	sions	Weight Cap.
	\$3,376 Style		Description	Dimen: Overall	sions Specific	Weight Cap. 350 lbs.
	\$3,376 Style 25 Square		Description	Dimen: Overall	sions Specific	Weight Cap. 350 lbs.

Product Code	Style	Type	Description	Dimensi	OHS	weight cap.
25sq-14	25 Square	Frame Typical	iquare Frame Typical 25square - Z-Frame	Overall	Specific	350 lbs.
			23square - 2-Franie	75w x 50d	12.5h	each seat
	List					

25 Square Frame Typical Options

Base Color Options

STANDARD Powder coated base in standard IOA colors - must specify color 4000CPF Custom powder coated finish upcharge per color - NET

\$2,314

No Upcharge

\$164

25 Square Frame Typical

Product Code	Style	Type	Description	Dimens	ions	Weight Cap.
25sq-15	25 Square	Frame Typical	25square - L-Frame 2x2	Overall	Specific	350 lbs.
			zosquare - L-Frame zxz	75w x 75d	12.5h	each seat
	List \$1,668					
Product Code	Style	Type	Description	Dimens	ions	Weight Cap.
25sq-16	25 Square	Frame Typical	25square - L-Frame 2x3	Overall	Specific	350 lbs.
yu u u u u			25Square - L-Frame 2XS	75w x 50d	12.5h	each seat
	List			· ·		
	\$2,144					
Product Code	Style	Type	Description	Dimens	ions	Weight Cap.
25sq-17	25 Square	Frame Typical	25-min 5mm 4.4	Overall	Specific	350 lbs.
			25square - L-Frame 4x4	100w x 100d	12.5h	each seat
	List			•		
	\$3,611					
Product Code	Style	Type	Description	Dimens	ions	Weight Cap.
25sq-18	25 Square	Frame Typical	25square - L-Frame 2x4	Overall	Specific	350 lbs.
			·	100w x 50d	12.5h	each seat
	List			·		
	\$2,054					

Product Code	Style	Туре	Description	Dimens	ions	Weight Cap.
25sq-19	25 Square	Frame Typical	25square - L-Frame 2x5	Overall	Specific	350 lbs.
	-		235quare - L-Frairie 2X3	125w x 50d	12.5h	each seat

25 Square Frame Typical Options

Base Color Options

STANDARD Powder coated base in standard IOA colors - must specify color 4000CPF Custom powder coated finish upcharge per color - NET

No Upcharge

\$164

25 Square Frame Typical

Product Code	Style	Туре	Description	Dimensio	ons	Weight Cap.
25sq-20	25 Square	Frame Typical	25square - S-Frame	Overall	Specific	350 lbs.
			23square - 3-Franie	75w x 50d	12.5h	each seat
	List					
[\$2.314					

Product Code	Style	Type	Description	Dimens	sions	Weight Cap.
25sq-21	25 Square	Frame Typical	25square - L-Frame 3x3	Overall	Specific	350 lbs.
	List \$2,618		23square - L-Frame 3x3	75w x 75d	12.5h	each seat

25 Square Frame Typical Options

Base Color Options

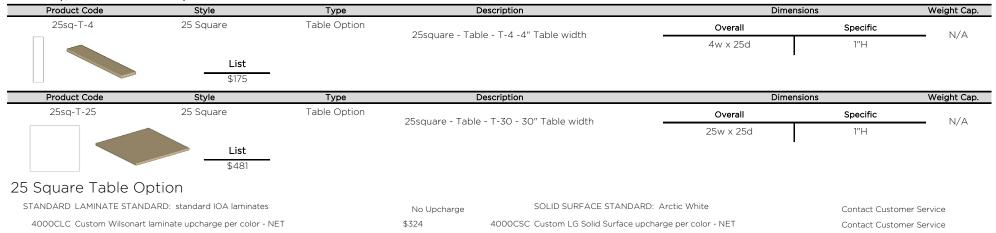
STANDARD Powder coated base in standard IOA colors - must specify color

No Upcharge

4000CPF Custom powder coated finish upcharge per color - NET

\$164

25 Square Table Option



25 Square Arm Typical

Prod	luct Code	St	yle	Ту	pe		Description				Dime	nsions		Weight Cap.
259	sq-A-2	25 Sc	quare	Arm T	ypical	2Esquaro	- Arm - 2 - 2"	arm width		Ove	erall	Spe	ecific	- N/A
		COM require	ment : 1 yds ea	ach no repeats	3.	zosquare	- AIIII - 2 - 2	ann width		2w >	〈 25d	11	"H	- 14/ A
COM	<u>Grade A</u>	<u>Grade B</u>	<u>Grade C</u>	<u>Grade D</u>	<u>Grade E</u>	<u>Grade F</u>	<u>Grade G</u>	<u>Grade H</u>	<u>Grade I</u>	<u>Grade J</u>	<u>Grade K</u>	<u>Grade L</u>	<u>Grade M</u>	<u>Grade N</u>
\$289	\$338	\$364	\$391	\$418	\$444	\$471	\$498	\$524	\$551	\$577	\$604	\$631	\$657	\$703
Prod	luct Code	St	yle	Ту	ре		Description				Dime	nsions		Weight Cap.
25s	sq-A-4	25 Sc	quare	Arm T	ypical	25cquaro	- Arm - 4 - 4"	arm width		Ove	erall	Spe	ecific	- N/A
		COM require	ment : 1 yds ea	ach no repeats	5.	200 qu ui e	7	ann waan		2w >	〈 25d	11	"H	- 14/7
<u>COM</u> \$342	<u>Grade A</u> \$388	<u>Grade B</u> \$414	<u>Grade C</u> \$441	<u>Grade D</u> \$468	<u>Grade E</u> \$494	Grade F \$521	<u>Grade G</u> \$548	<u>Grade H</u> \$574	<u>Grade I</u> \$601	<u>Grade J</u> \$627	<u>Grade K</u> \$654	Grade L \$681	<u>Grade M</u> \$707	<u>Grade N</u> \$753
25 Squa	are Arm T	ypical Op	tions											
Arm Cap	o Options							Accessori	ies					
A25-a2 poly	25square Poly o	cap 2" (per cap)				Contact Custon	ner Service	4000POP	One 3-prong ou	tlet, no USB - rou	and plug w/pow	er cord		\$266
A25-a3 poly	25square Poly o	cap 3" (per cap)				Contact Custon	ner Service	4000USBC-P	One USB-A por	t and One USB-C	Port			\$442
A25-a4 poly	25square Poly o	cap 4" (per cap)				Contact Custon	ner Service							
A25-a2 SS	25square Flat s	olid surface arm	caps - Artic Whit	e 2" (per cap)		Contact Custon	ner Service							
A25-a3 SS	25square Flat s	olid surface arm	caps - Artic Whit	e 3" (per cap)		Contact Custon	ner Service							
A25-a4 SS	05 51 1	11.1	caps - Artic Whit	- All (Contact Custon								

25 Square Chair Typical

Produ	ıct Code	St	yle	Ту	ре		Description				Dime	nsions		Weight Cap.
25sq	q-C-21	25 Sc	quare	Chair ⁻	ГурісаІ	25square -	Chair - 21 - 21"	chair width			erall	•	cific	– N/A
		COM requirer	ment : 4 yds e	ach no repeat	S.					21w :	x 25d	20)"H	
COM	Grade A	Grade B	<u>Grade C</u>	Grade D	<u>Grade E</u>	Grade F	Grade G	<u>Grade H</u>	<u>Grade I</u>	<u>Grade J</u>	<u>Grade K</u>	<u>Grade L</u>	Grade M	<u>Grade N</u>
\$1,088	\$1,286	\$1,390	\$1,498	\$1,606	\$1,710	\$1,818	\$1,926	\$2,030	\$2,138	\$2,242	\$2,350	\$2,458	\$2,562	\$2,746
Produ	ıct Code	St	yle	Ту	pe		Description				Dime	nsions		Weight Cap.
25sq	q-C-23	25 Sc	quare	Chair ⁻	ГурісаІ	2Ecquara	Chair - 23 - 23'	' obair width		Ov	erall	Spe	cific	– N/A
		COM requirer	ment : 4 yds e	ach no repeat	rs.					2500	x 25d)"H	
<u>COM</u> \$1,090	Grade A \$1,288	<u>Grade B</u> \$1,392	<u>Grade C</u> \$1,500	<u>Grade D</u> \$1,608	<u>Grade E</u> \$1,712	<u>Grade F</u> \$1,820	<u>Grade G</u> \$1,928	<u>Grade H</u> \$2,032	<u>Grade I</u> \$2,140	<u>Grade J</u> \$2,244	<u>Grade K</u> \$2,352	<u>Grade L</u> \$2,460	<u>Grade M</u> \$2,564	<u>Grade N</u> \$2,748
Produ	ıct Code	St	yle	Ту	pe		Description				Dime	nsions		Weight Cap.
25sq	q-C-25	25 Sc	quare	Chair ⁻	ГурісаІ	25cguaro -	Chair - 25 - 25'	' chair width		Ov	erall	Spe	cific	– N/A
		COM require	ment : 4 yds e	ach no repeat	cs.	23square -	CHail - 23 - 23	Chair Width		25w	x 25d	20)"H	– 14/ A
COM \$1,215	<u>Grade A</u> \$1,406	<u>Grade B</u> \$1,510	<u>Grade C</u> \$1,618	<u>Grade D</u> \$1,726	<u>Grade E</u> \$1,830	<u>Grade F</u> \$1,938	<u>Grade G</u> \$2,046	<u>Grade H</u> \$2,150	<u>Grade I</u> \$2,258	<u>Grade J</u> \$2,362	<u>Grade K</u> \$2,470	<u>Grade L</u> \$2,578	<u>Grade M</u> \$2,682	<u>Grade N</u> \$2,866

25 Square Chair Typical Options

25 Square Corner Typical

Product Code	Sty	'le	Туј	oe		Description				Dimer	nsions		Weight Cap.
25sq-CNR	25 Sq	uare	Corner	ГурісаІ	25cauaro - C	Corpor - CND -	Corpor Unit		Ove	erall	Spe	ecific	- N/A
			ach no repeate		25square - Corner - CNR - Corner Unit 25w x 25d 20"H		D"H	.,,,					
	COM requiren	nent : 5 yds ea	ach no repeat:	5.									
OM Grade A		nent : 5 yds ea <u>Grade C</u>	ach no repeat: <u>Grade D</u>	s. <u>Grade E</u>	<u>Grade F</u>	<u>Grade G</u>	<u>Grade H</u>	<u>Grade I</u>	<u>Grade J</u>	<u>Grade K</u>	<u>Grade L</u>	<u>Grade M</u>	<u>Grade</u>

25 Square Corner Typical Options

Accessories

4000POP One 3-prong outlet, no USB - round plug w/power cord \$266 4000USBC-P One USB-A port and One USB-C Port \$442

25 Square Ottoman Typical

Produ	ct Code	St	yle	Ty	rpe		Description				Dime	nsions		Weight Cap.
25sq	₁ -O-21	25 Sc	quare	Ottoma	n Typical	25square - (Ottoman - 21 -	21" Ottoman		Ove	erall	Spe	cific	- N/A
		COM requirer	ment : 2 vds e	ach no repeat	:		width			21w :	x 25d	5	"H	14,71
COM	Grade A	<u>Grade B</u>	<u>Grade C</u>	Grade D	<u>Grade E</u>	<u>Grade F</u>	Grade G	<u>Grade H</u>	<u>Grade I</u>	<u>Grade J</u>	<u>Grade K</u>	<u>Grade L</u>	<u>Grade M</u>	<u>Grade N</u>
\$444	\$549	\$601	\$655	\$709	\$761	\$815	\$869	\$921	\$975	\$1,027	\$1,081	\$1,135	\$1,187	\$1,279
Produ	ct Code	St	yle	Ту	pe		Description				Dime	nsions		Weight Cap.
25sq	-0-23	25 Sc	quare	Ottomar	n Typical	25square - C	Ottoman - 23 - :	23" Ottoman		Ove	erall	Spe	cific	- N/A
		COM requirer	ment : 2 yds e	ach no repeat	·s.		width			23W	x 25d	5	"H	
COM \$451	<u>Grade A</u> \$555	<u>Grade B</u> \$607	<u>Grade C</u> \$661	<u>Grade D</u> \$715	Grade E \$767	Grade F \$821	<u>Grade G</u> \$875	<u>Grade H</u> \$927	<u>Grade I</u> \$981	<u>Grade J</u> \$1,033	Grade K \$1,087	<u>Grade L</u> \$1,141	Grade M \$1,193	<u>Grade N</u> \$1,285
	ct Code		yle		rpe		Description				Dime	nsions		Weight Cap
25sq	-0-25	25 Sc	quare	Ottomai	n Typical	25square - C	Ottoman - 25 - :	25" Ottoman		Ov	erall	Spe	cific	- N/A
		COM requirer	ment : 2 yds e	ach no repeat	·s.		width			25w	x 25d	5	"H	
COM	Grade A	<u>Grade B</u>	Grade C	Grade D	<u>Grade E</u>	<u>Grade F</u>	Grade G	Grade H	<u>Grade I</u>	Grade J	Grade K	<u>Grade L</u>	Grade M	Grade N

25 Square Ottoman Typical Options

25 Square Privacy Panel Option

Product Code	Style	Type		Description		Dimensions		Weight Cap.
25sq-PPA-1	25 Square	Privacy Panel Option	25	Daires Dar Dale	Overall		Specific	N1/A
			25SQL	uare - Privacy - P25 - Poly	25w x 1"d		30"H	N/A
	List					•		
	\$1,089							
Product Code	Style	Туре		Description		Dimensions		Weight Cap.
25sq-PPA-2	25 Square	Privacy Panel Option	25	Driver DEO Delv	Overall		Specific	N1/A
			25 S QL	uare - Privacy - P50 - Poly	50w x 1"d		30"H	N/A
	List					Ī		
	\$2,050							
Product Code	Style	Туре		Description		Dimensions		Weight Cap.
25sq-PPA-3	25 Square	Privacy Panel Option			Overall		Specific	
			25sqı	uare - Privacy - P75 - Poly	75w x 1"d		30"H	N/A
	List					ļ		
	\$2,366							
Product Code	Style	Туре		Description		Dimensions		Weight Cap
25sq-PPL-1	25 Square	Privacy Panel Option		·	Overall		Specific	
			25	square - Privacy - P30	25w x 1"d		30"H	N/A
	List							
	\$1,282							
Product Code	Style	Туре		Description		Dimensions		Weight Cap.
25sq-PPL-2	25 Square	Privacy Panel Option			Overall		Specific	
			25	square - Privacy - P50	50w x 1"d		30"H	N/A
	List					l		
	\$1,936							
Product Code	Style	Туре		Description		Dimensions		Weight Cap.
25sq-PPL-3	25 Square	Privacy Panel Option			Overall		Specific	
			25	square - Privacy - P75	75w x 1"d		30"H	N/A
	List					į		
	\$2,713							
Cause Drive		\nc						
•	cy Panel Option Optio	ITIS						
Acrylic 25sq-Ppa-1	Single wide panel for a single chair		\$2,050	Laminated 25sq-Ppl-1	Single wide panel for a single chair		\$1,282	
25sq-Ppa-2	Double wide panel for 2 joined chair	S	\$2,366	25sq-Ppl-2	Double wide panel for 2 joined chairs		\$1,936	
25sq-Ppa-3	Triple wide panel for 3 joined chairs		\$2,366	25sq-Ppl-3	Triple wide panel for 3 joined chairs		\$2,713	
								Back to Inde

\$426

25 Square Power Option

Product Code	Style	Type	Description	Dimen	sions	Weight Cap.
4000POP	25 Square	Power Option	One 3-prong outlet, no USB - round plug	Overall	Specific	N/A
	List \$257		w/power cord	N/A	N/A	- N/A
Product Code	Style	Туре	Description	Dimen	sions	Weight Cap.
4000USBC-P	25 Square	Power Option	One USB-A port and One USB-C Port	Overall	Specific	N/A
			One USB-A port and One USB-C Fort	N/A	N/A	N/A
	List			•		

30 Square Frame Typical

Product Code	Style	Туре	Description	Dimens	ions	Weight Cap.
30sq-1	30 Square	Frame Typical	30square - Frame - 1	Overall	Specific	350 lbs.
			SUSQuare - Frame - 1	30w x 30d	12.5h	each seat
	List					
	\$540					

Product Code	Style	Type	Description	Dimen	sions	Weight Cap.
30sq-2	30 Square	Frame Typical	30square - Frame - 2 inline	Overall	Specific	350 lbs.
			Sosquare - Frame - 2 inilite	60w x 30d	12.5h	each seat
	List \$920			,		

Product Code	Style	Туре	Description	Dimen	Dimensions	
30sq-3	30 Square	Frame Typical	30square - Frame - 3 inline	Overall	Specific	350 lbs.
			Sosquare - Frame - S inime	90w x 30d	12.5h	each seat
	List \$1,666			'		

Product Code	Style	Туре	Description	Dimens	sions	Weight Cap.
30sq-4	30 Square	Frame Typical	30square - Frame - 4 inline	Overall	Specific	350 lbs.
			50square - Frame - 4 mille	120w x 30d	12.5h	each seat
	1:-4			ı		



List \$2,144

30 Square Frame Typical Options

Base Color Options

STANDARD Powder coated base in standard IOA colors - must specify color
4000CPF Custom powder coated finish upcharge per color - NET

No Upcharge

\$164

30 Square Frame Typical

Product Code	Style	Type	Description	Dimen:	sions	Weight Cap.
30sq-5	30 Square	Frame Typical	70aguaga Franca 7v2	Overall	Specific	350 lbs.
			30square - L-Frame 3x2	90w x 60d	12.5h	each seat
	List			,		
	\$2,144					
Product Code	Style	Туре	Description	Dimen	sions	Weight Cap.
30sq-6	30 Square	Frame Typical	70	Overall	Specific	350 lbs.
			30square - L-Frame 3x3	90w x 90d	12.5h	each seat
	List			Į.		
	\$2,618					
Product Code	Style	Type	Description	Dimen	sions	Weight Cap.
30sq-7	30 Square	Frame Typical	30square - L-Frame 4x2	Overall	Specific	350 lbs.
			303quare E Frame 4X2	120w x 60d	12.5h	each seat
	List			,		
	\$2,054					
L_1/						
Product Code	Style	Туре	Description	Dimen	sions	Weight Cap.
30sq-8	30 Square	Frame Typical	30square - Frame, 4 square back-to-back	Overall	Specific	350 lbs.
			Susquare - Frame, 4 square back-to-back	60w x 60d	12.5h	each seat
	List					
	\$1,983					
[]						
Product Code	Style	Туре	Description	Dimen	sions	Weight Cap.
Product Code 30sq-9	Style 30 Square	Type Frame Typical	Description 30square - Z-Frame	Dimen: Overall	sions Specific	Weight Cap.

30 Square Frame Typical Options

Base Color Options

STANDARD Powder coated base in standard IOA colors - must specify color 4000CPF Custom powder coated finish upcharge per color - NET

List

No Upcharge \$164

Back to Index

30 Square Frame Typical

	Style	Type	Description	Dimens	ions	Weight Cap.
30sq-10	30 Square	Frame Typical	30square - L-Frame 2x2	Overall	Specific	350 lbs.
			SOSquare - L-Frame 2X2	90w x 90d	12.5h	each seat
	List			•		
	\$1,668					
Product Code	Style	Туре	Description	Dimens	ions	Weight Cap.
30sq-11	30 Square	Frame Typical	30square - L-Frame 4x4	Overall	Specific	350 lbs.
			30square - L-Frame 4X4	120w x 120d	12.5h	each seat
	List			•		
	\$3,611					
La. I						
Product Code	Style	Type	Description	Dimens	ions	Weight Cap.
Product Code 30sq-12	Style 30 Square	Type Frame Typical		Dimens Overall	ions Specific	Weight Cap.
			Description 30square - Frame - 6 inline			350 lbs.
				Overall	Specific	
	30 Square			Overall	Specific	350 lbs.

Product Code	Style	Туре	Description	Dimen	Weight Cap.	
30sq-13	30 Square	Frame Typical	30square - Frame - 5 inline	Overall	Specific	350 lbs.
			Sosquare - Frame - Simile	150w x 30d	12.5h	each seat
	List					

Product Code	Style	Type	Description	Dimensi	Weight Cap.	
30sq-14	30 Square	Frame Typical	30square - L-Frame 5x2	Overall	Specific	350 lbs. each seat
pa			SUSQuare - L-Frame SX2	150w x 60d	12.5h	
	List					
	\$3,376					

30 Square Frame Typical Options

Base Color Options

STANDARD Powder coated base in standard IOA colors - must specify color 4000CPF Custom powder coated finish upcharge per color - NET

\$2,660

No Upcharge

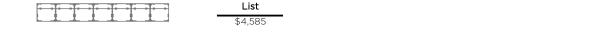
\$164

30 Square Frame Typical

Product Code	Style	Type	Description	Dimens	ions	Weight Cap.
30sq-15	30 Square	Frame Typical	30square - L-Frame 2x5	Overall	Specific	350 lbs. each seat
			Sosquare - E-Frame 2XS	150w x 60d	12.5h	
	List			·		
	\$3,376					

Product Code	Style	Type Description		Dimensi	Weight Cap.	
30sq-16	30 Square Frame Typical 30square - L-Frame 4x5		ZOsquaro II. Eramo AvE	Overall	Specific	350 lbs.
	List \$4,025		Susquare - E-Frame 4X3	150w x 120d	12.5h	each seat

Product Code	Product Code Style Type		Description	Dimen	Weight Cap.	
30sq-17	30 Square	Frame Typical	30square - Frame - 7 inline	Overall	Specific	350 lbs.
			Josquare Traine - 7 Illille	210w x 30d	12.5h	each seat



Product Code	Style	Type	Description	Dimen:	Dimensions		
30sq-18	30 Square	Frame Typical	30square - L-Frame 2x3	Overall	Specific	350 lbs.	
			Sosquare - E-Franie 2x3	90w x 60d	12.5h	each seat	
	List			1			
[]	\$2,144						

Product Code	Style	Type	Description	Dimens	ions	Weight Cap.
30sq-19	30 Square	Frame Typical	70aauaga Egama 7u7	Overall	Specific	350 lbs.
			30square - L-Frame 3x3	90w x 90d	12.5h	each seat
	List					
 	\$2,618					


30 Square Frame Typical Options

Base Color Options

STANDARD Powder coated base in standard IOA colors - must specify color 4000CPF Custom powder coated finish upcharge per color - NET

No Upcharge \$164

30 Square Frame Typical



30 Square Frame Typical Options

Base Color Options

STANDARD Powder coated base in standard IOA colors - must specify color
4000CPF Custom powder coated finish upcharge per color - NET

No Upcharge

\$164

30 Square Arm Typical

Produ	uct Code	St	yle	Ту	rpe		Description				Dime	nsions		Weight Cap.
30s	sq-A-3	30 Sc	quare	Arm T	ypical	30square	- Arm - 3 - 3" a	arm width			erall		cific	- N/A
										3w x	: 30d	11	"H	
Ш		COM requirer	ment : 1 yds ea	ach no repeat:	S.									
<u>COM</u> \$289	<u>Grade A</u> \$338	<u>Grade B</u> \$364	<u>Grade C</u> \$391	<u>Grade D</u> \$418	<u>Grade E</u> \$444	<u>Grade F</u> \$471	<u>Grade G</u> \$498	<u>Grade H</u> \$524	<u>Grade I</u> \$551	<u>Grade J</u> \$577	<u>Grade K</u> \$604	Grade L \$631	<u>Grade M</u> \$657	<u>Grade N</u> \$703
Produ	uct Code	St	yle	Туре			Description				Dimensions			Weight Cap.
30s	q-A-6	30 Square Arm Typical		ypical	70cauaro	- Arm - 6 - 6"	arm width		Overall Specific		cific	- N/A		
						Sosquare	- AIIII - 0 - 0	ariii widiii		6w x	30d	11	'H	- N/A
		COM requirer	ment : 1 yds ea	ach no repeat:	S.									
COM	<u>Grade A</u>	<u>Grade B</u>	<u>Grade C</u>	<u>Grade D</u>	<u>Grade E</u>	<u>Grade F</u>	<u>Grade G</u>	<u>Grade H</u>	<u>Grade I</u>	<u>Grade J</u>	<u>Grade K</u>	<u>Grade L</u>	<u>Grade M</u>	<u>Grade N</u>
\$342	\$388	\$414	\$441	\$468	\$494	\$521	\$548	\$574	\$601	\$627	\$654	\$681	\$707	\$753
	uct Code		yle		pe .		Description				Dime	nsions		Weight Cap.
30s	sq-A-9	30 Sc	quare	Arm I	ypical	30square	- Arm - 9 - 9"	arm width			erall		cific	- N/A
		COM requirer	ment : 1 yds ea	ach no repeat:	s.					9w x	30d	11	"H	
сом	Grade A	<u>Grade B</u>	Grade C	<u>Grade D</u> \$468	<u>Grade E</u> \$494	<u>Grade F</u> \$521	<u>Grade G</u> \$548	<u>Grade H</u> \$574	<u>Grade I</u> \$601	<u>Grade J</u> \$627	<u>Grade K</u> \$654	<u>Grade L</u> \$681	<u>Grade M</u> \$707	<u>Grade N</u> \$753
\$342	\$388	\$414	\$441	Ф400	Ψ-5-	Φ3Z1	Ф Ј40	Φ3/ 4	\$601	ΨO27	Ψ00 .			
\$342				\$400	ΨτΟτ	\$321	Ψ040	φ2/4 ————————————————————————————————————	\$601	Ψ027	Ψοσ .			
^{\$342} 30 Squa	are Arm T			\$400	Ψ+3+	Ф 321	ΨJ40	Accessori		Ψ027				
\$342 30 Squa Arm Cap	are Arm T			\$400	Ψ-3-	Contact Custom		Accessori						\$266
\$342 30 Squa Arm Cap 30sq-poly3	are Arm To Options 30square Poly	ypical Op		\$400	Ψ+3+		er Service	Accessori 4000POP	es	tlet, no USB - rou	und plug w/powe			\$266 \$442
\$342 30 Squa Arm Cap 30sq-poly3 30sq-poly6	Options 30square Poly (ypical Op		\$400	Ψ+3-4	Contact Custom	er Service er Service	Accessori 4000POP	es One 3-prong ou	tlet, no USB - rou	und plug w/powe			
\$342 30 Squa Arm Cap 30sq-poly3 30sq-poly6 30sq-poly9	Options 30square Poly of 30square Poly o	ypical Op	tions		¥434	Contact Custom	ier Service ier Service ier Service	Accessori 4000POP	es One 3-prong ou	tlet, no USB - rou	und plug w/powe			
^{\$342} 30 Squa	Options Option	ypical Op cap 3" (per cap) cap 6" (per cap) cap 9" (per cap)	caps - Artic Whit	e 3" (per cap)	¥434	Contact Custom Contact Custom Contact Custom	er Service er Service er Service er Service	Accessori 4000POP	es One 3-prong ou	tlet, no USB - rou	und plug w/powe			

30 Square Chair Typical

Produ	uct Code	St	yle	Τλ	/pe		Description				Dime	nsions		Weight Cap.
30sc	q-C-21	30 S	quare	Chair	Typical	700011272	Chair - 21 - 21"	ob air width		Ov	erall	Spe	cific	– N/A
						sosquare -	Cridir - 21 - 21	Chair Width		21w :	x 30d	20)"H	- N/A
		COM require	ment : 4 yds e	each no repeat	ts.									
<u>COM</u> \$1,088	<u>Grade A</u> \$1,286	<u>Grade B</u> \$1,390	<u>Grade C</u> \$1,498	<u>Grade D</u> \$1,606	<u>Grade E</u> \$1,710	<u>Grade F</u> \$1,818	<u>Grade G</u> \$1,926	<u>Grade H</u> \$2,030	<u>Grade I</u> \$2,138	<u>Grade J</u> \$2,242	<u>Grade K</u> \$2,350	<u>Grade L</u> \$2,458	<u>Grade M</u> \$2,562	<u>Grade N</u> \$2,746
Produ	uct Code	St	yle	Τζ	/ре		Description				Dime	nsions		Weight Cap.
30sc	q-C-24	30 S	quare	Chair	Typical	7.0	01 : 04 04	,		Ov	Overall Specific		/.	
	4					30square -	Chair - 24 - 24	" chair width		24w x 30d 20"H)"H	- N/A	
		COM require	ment : 4 yds e	each no repeat	ts.									
<u>COM</u>	Grade A	Grade B	Grade C	<u>Grade D</u>	<u>Grade E</u>	<u>Grade F</u>	Grade G	<u>Grade H</u>	<u>Grade I</u>	<u>Grade J</u>	<u>Grade K</u>	<u>Grade L</u>	<u>Grade M</u>	<u>Grade N</u>
\$1,090	\$1,288	\$1,392	\$1,500	\$1,608	\$1,712	\$1,820	\$1,928	\$2,032	\$2,140	\$2,244	\$2,352	\$2,460	\$2,564	\$2,748
Produ	uct Code	St	yle	T	/pe		Description				Dime	nsions		Weight Cap.
30sc	q-C-27	30 S	quare	Chair '	Typical	70000000	Chair - 27 - 27'	" ab air width		Ov	erall	Spe	cific	NI/A
						sosquare -	Cilaii - 27 - 27	Chair Width		27w	x 30d	20)"H	– N/A
		COM require	ment : 4 yds e	each no repeat	ts.									
COM	<u>Grade A</u>	<u>Grade B</u>	<u>Grade C</u>	<u>Grade D</u>	<u>Grade E</u>	<u>Grade F</u>	<u>Grade G</u>	<u>Grade H</u>	<u>Grade I</u>	<u>Grade J</u>	<u>Grade K</u>	<u>Grade L</u>	<u>Grade M</u>	<u>Grade N</u>
\$1,121	\$1,318	\$1,422	\$1,530	\$1,638	\$1,742	\$1,850	\$1,958	\$2,062	\$2,170	\$2,274	\$2,382	\$2,490	\$2,594	\$2,778
Produ	uct Code	St	yle	Ty	/pe		Description				Dime	nsions		Weight Cap.
30sc	q-C-30	30 S	quare	Chair '	Typical	30square -	Chair - 30 - 30	" chair width		Ov	erall	Spe	cific	– N/A
		l COM require	ment : 4 yds e	each no repea	ts.	Sosquare -	Chail - 30 - 30	Chair Width		30w	x 30d	20)"H	– N/A
<u>COM</u> \$1,215	<u>Grade A</u> \$1,406	<u>Grade B</u> \$1,510	<u>Grade C</u> \$1,618	<u>Grade D</u> \$1,726	<u>Grade E</u> \$1,830	<u>Grade F</u> \$1,938	<u>Grade G</u> \$2,046	<u>Grade H</u> \$2,150	<u>Grade I</u> \$2,258	<u>Grade J</u> \$2,362	<u>Grade K</u> \$2,470	<u>Grade L</u> \$2,578	<u>Grade M</u> \$2,682	<u>Grade N</u> \$2,866

30 Square Chair Typical Options

30 Square Corner Typical

4000USBC-P One USB-A port and One USB-C Port

Produc	t Code	Sty	yle	Ту	pe		Description			Dimensions				Weight Cap.
30sq-	-CNR	30 Sc	quare	Corner	Typical	30square - (Corner - CNR -	Corner I Init		Ove	erall	Spe	cific	– N/A
		COM requirer	nent : 5 yds e	ach no repeat	s.	303quare V	COME CIVIC	Comer ome		30w :	x 30d	20)"H	- 17/4
СОМ	Grade A	Grade B	Grade C	Grade D	<u>Grade E</u>	Grade F	Grade G	<u>Grade H</u>	<u>Grade I</u>	<u>Grade J</u>	<u>Grade K</u>	Grade L	Grade M	<u>Grade N</u>
\$1,555	\$1,792	\$1,922	\$2,057	\$2,192	\$2,322	\$2,457	\$2,592	\$2,722	\$2,857	\$2,987	\$3,122	\$3,257	\$3,387	\$3,617
Produc	t Code	Sty	yle	Ту	ре		Description			Dimensions				Weight Cap.
30sq-Cl	NR-LSF	30 Sc	quare	Corner	Typical	30square - (Corner - CNR-L	SF - Corner		Overall Specific				– N/A
		COM requirer	ment : 5 yds e	ach no repeat	s.	Uni	it Left Side Fac	ing		30w :	x 30d	20)"H	- 11/4
COM	Grade A	<u>Grade B</u>	<u>Grade C</u>	<u>Grade D</u>	<u>Grade E</u>	<u>Grade F</u>	<u>Grade G</u>	<u>Grade H</u>	<u>Grade I</u>	<u>Grade J</u>	<u>Grade K</u>	<u>Grade L</u>	<u>Grade M</u>	<u>Grade N</u>
\$1,628	\$1,861	\$1,991	\$2,126	\$2,261	\$2,391	\$2,526	\$2,661	\$2,791	\$2,926	\$3,056	\$3,191	\$3,326	\$3,456	\$3,686
Produc	Product Code Style		Style		Туре		Description				Dimensions			Weight Cap.
30sq-CN	NR-RSF	30 Sc	quare	Corner	O T : 1		Corner - CNR-F	RSF - Corner		Ove	erall	Spe	cific	N1/A
		COM requirer	ment : 5 yds e	ach no repeat	s.	Unit	: Right Side Fa	cing		30w :	x 30d	20)"H	– N/A
COM	Grade A	Grade B	Grade C	Grade D	<u>Grade E</u>	Grade F	Grade G	Grade H	Grade I	Grade J	Grade K	Grade L	Grade M	<u>Grade N</u>
\$1,628	\$1,861	\$1,991	\$2,126	\$2,261	\$2,391	\$2,526	\$2,661	\$2,791	\$2,926	\$3,056	\$3,191	\$3,326	\$3,456	\$3,686
0 Squar	re Corner	Typical (Options											
Accessori	es													
700033011														

\$442

30 Square Love Seat Typical

Product Code		Style		Ту	pe	Description				Dimensions				Weight Cap.
30sq-LOVE-48		30 Square		Love Seat Typical		30square - Chair - 48 - 48" chair width				Overall		Specific		– N/A
) COM requirer	ment : 8 yds e	ach no repeat	:S.					48w	x 30d	20	"H	
COM	Grade A	Grade B	Grade C	<u>Grade D</u>	<u>Grade E</u>	<u>Grade F</u>	Grade G	Grade H	<u>Grade I</u>	<u>Grade J</u>	Grade K	<u>Grade L</u>	Grade M	<u>Grade N</u>
\$2,349	\$2,736	\$2,944	\$3,160	\$3,376	\$3,584	\$3,800	\$4,016	\$4,224	\$4,440	\$4,648	\$4,864	\$5,080	\$5,288	\$5,656
Produ	Product Code		Style		Туре		Description				Dime	isions		Weight Cap.
30sq-L	30sq-LOVE-54		30 Square		Love Seat Typical		30square - Chair - 54 - 54" chair width			Overall		Specific		– N/A
						sosquare chain si si chain whati				54w x 30d		20"H		_ IVA
		COM requirer	ment : 8 yds e	ach no repeat	s.									
<u>COM</u> \$2,353	<u>Grade A</u> \$2,740	<u>Grade B</u> \$2,948	Grade C \$3,164	Grade D \$3,380	<u>Grade E</u> \$3,588	<u>Grade F</u> \$3,804	<u>Grade G</u> \$4,020	<u>Grade H</u> \$4,228	<u>Grade I</u> \$4,444	<u>Grade J</u> \$4,652	<u>Grade K</u> \$4,868	<u>Grade L</u> \$5,084	<u>Grade M</u> \$5,292	<u>Grade N</u> \$5,660
Product Code		Style		Type		Description				Dimensions				Weight Cap.
30sq-L	30sq-LOVE-57		30 Square		Love Seat Typical		30square - Chair - 57 - 57" chair width			Overall		Specific		– N/A
						Josquare	Citali 37 37	Chair Width		57w	x 30d	20)"H	<u> </u>
COM requirement : 8 yds each no repeats.														
COM \$2,423	Grade A \$2,806	Grade B \$3,014	Grade C \$3,230	Grade D \$3,446	Grade E \$3,654	Grade F \$3,870	<u>Grade G</u> \$4,086	<u>Grade H</u> \$4,294	<u>Grade I</u> \$4,510	Grade J \$4,718	<u>Grade K</u> \$4,934	Grade L \$5,150	<u>Grade M</u> \$5,358	<u>Grade N</u> \$5,726

30 Square Love Seat Typical Options

30 Square Ottoman Typical

Produ	uct Code	St	yle	Ту	/pe		Description				Dime	nsions		Weight Cap.
30sc	q-O-21	30 S	quare	Ottoma	n Typical	30square -	Ottoman - 21 -	21" Ottoman		Ove	erall	Spe	cific	- N/A
							width			21w >	< 30d	5'	"H	- N/A
												ļ		
		COM require	ment : 2 yds e	ach no reneat										
		•	•	·										
<u>COM</u> \$444	<u>Grade A</u> \$549	Grade B	<u>Grade C</u> \$655	<u>Grade D</u> \$709	<u>Grade E</u> \$761	<u>Grade F</u> \$815	<u>Grade G</u> \$869	Grade H	Grade I	Grade J	Grade K	Grade L	Grade M	Grade N
		\$601	,		, -	\$815	,	\$921	\$975	\$1,027	\$1,081	\$1,135	\$1,187	\$1,279
	uct Code		yle		/pe		Description				Dime	nsions		Weight Cap.
30sc	q-O-24	30 S	quare	Ottomai	n Typical	30square - 0	Ottoman - 24 -	24" Ottoman		Ove	erall	Spe	cific	- N/A
							width			24w	x 30d	5'	"H	14//
		J COM require	ment : 2 yds e	ach no reneat	٠ς									
		•	-	•										
COM CAF1	<u>Grade A</u>	Grade B	Grade C	Grade D	<u>Grade E</u> \$767	Grade F	Grade G	Grade H	Grade I	Grade J	Grade K	Grade L	Grade M	Grade N
\$451	\$555	\$607	\$661	\$715	\$/6/	\$821	\$875	\$927	\$981	\$1,033	\$1,087	\$1,141	\$1,193	\$1,285
	uct Code		yle		/pe		Description				Dime	nsions		Weight Cap.
	q-O-27		yle quare		/pe n Typical	30square - (Ottoman - 27 -	27" Ottoman		Ove	Dime erall		cific	
			•			30square - (•	27" Ottoman		Ov (27w:	erall	Spe	cific "H	Weight Cap. N/A
			•			30square - (Ottoman - 27 -	27" Ottoman			erall	Spe		
		30 Si	quare	Ottomai	n Typical	30square - (Ottoman - 27 -	27" Ottoman			erall	Spe		
30sc	q-0-27	30 So	quare ment : 2 yds e	Ottomai	n Typical	·	Ottoman - 27 - width		Condada	27w :	erall x 30d	Spe 5	"H	- N/A
30sc	q-0-27 Grade A	30 So COM requires Grade B	quare ment : 2 yds e <u>Grade C</u>	Ottomai ach no repeat <u>Grade D</u>	n Typical cs. Grade E	<u>Grade F</u>	Ottoman - 27 - width	<u>Grade H</u>	Grade I	27w : Grade J	erall x 30d <u>Grade K</u>	Spe 5' <u>Grade L</u>	"H <u>Grade M</u>	N/A Grade N
30sc COM \$475	Grade A \$578	30 So COM required Grade B \$630	quare ment : 2 yds e <u>Grade C</u> \$684	Ottomai ach no repeat <u>Grade D</u> \$738	n Typical s. Grade E \$790	·	Ottoman - 27 - width Grade G \$898		Grade I \$1,004	27w :	erall x 30d Grade K \$1,110	Spe 5' <u>Grade L</u> \$1,164	"H	- N/A Grade N \$1,308
30sc COM \$475	Grade A \$578	30 St COM require Grade B \$630	quare ment : 2 yds e <u>Grade C</u> \$684 yle	Ottomai each no repeat <u>Grade D</u> \$738	n Typical S.S. Grade E \$790	<u>Grade F</u> \$844	Ottoman - 27 - width Grade G \$898 Description	<u>Grade H</u> \$950		27w : Grade J \$1,056	erall x 30d Grade K \$1,110 Dime	Spe 5' <u>Grade L</u> \$1,164 nsions	"H Grade M \$1,216	N/A Grade N
30sc COM \$475	Grade A \$578	30 St COM require Grade B \$630	quare ment : 2 yds e <u>Grade C</u> \$684	Ottomai each no repeat <u>Grade D</u> \$738	n Typical s. Grade E \$790	<u>Grade F</u> \$844	Ottoman - 27 - width Grade G \$898 Description Ottoman - 30 -	<u>Grade H</u> \$950		27w : <u>Grade J</u> \$1,056	erall x 30d Grade K \$1,110 Dime	Spe 5' Grade L \$1,164 nsions	"H Grade M \$1,216	- N/A Grade N \$1,308
30sc COM \$475	Grade A \$578	30 St COM require Grade B \$630	quare ment : 2 yds e <u>Grade C</u> \$684 yle	Ottomai each no repeat <u>Grade D</u> \$738	n Typical S.S. Grade E \$790	<u>Grade F</u> \$844	Ottoman - 27 - width Grade G \$898 Description	<u>Grade H</u> \$950		27w : <u>Grade J</u> \$1,056	erall x 30d Grade K \$1,110 Dime	Spe 5' Grade L \$1,164 nsions	"H Grade M \$1,216	Grade N \$1,308 Weight Cap.
30sc COM \$475	Grade A \$578	30 St COM require Grade B \$630	quare ment : 2 yds e <u>Grade C</u> \$684 yle	Ottomai each no repeat <u>Grade D</u> \$738	n Typical S.S. Grade E \$790	<u>Grade F</u> \$844	Ottoman - 27 - width Grade G \$898 Description Ottoman - 30 -	<u>Grade H</u> \$950		27w : <u>Grade J</u> \$1,056	erall x 30d Grade K \$1,110 Dime	Spe 5' Grade L \$1,164 nsions	"H Grade M \$1,216	Grade N \$1,308 Weight Cap.
30sc COM \$475	Grade A \$578	30 Si COM require Grade B \$630 St 30 Si	quare ment : 2 yds e <u>Grade C</u> \$684 yle	Ottomai each no repeat Grade D \$738 Ty Ottomai	Grade E \$790 */pe n Typical	<u>Grade F</u> \$844	Ottoman - 27 - width Grade G \$898 Description Ottoman - 30 -	<u>Grade H</u> \$950		27w : <u>Grade J</u> \$1,056	erall x 30d Grade K \$1,110 Dime	Spe 5' Grade L \$1,164 nsions	"H Grade M \$1,216	Grade N \$1,308 Weight Cap.
30sc COM \$475 Produ 30sc	Grade A \$578 uct Code	COM required Grade B \$630 St 30 Sc	quare ment : 2 yds e Grade C \$684 yle quare ment : 2 yds e	Ottomai ach no repeat Grade D \$738 Ty Ottomai	Grade E \$790 ype n Typical	Grade F \$844 30square - C	Ottoman - 27 - width Grade G \$898 Description Ottoman - 30 - width	Grade H \$950 30" Ottoman	\$1,004	27w : Grade J \$1,056 Over	Grade K \$1,110 Dime erall	Spe 5' Grade L \$1,164 nsions Spe 5'	"H Grade M \$1,216 cific "H	Grade N \$1,308 Weight Cap.
30sc COM \$475	Grade A \$578	30 Si COM require Grade B \$630 St 30 Si	quare ment : 2 yds e Grade C \$684 yle quare	Ottomai each no repeat Grade D \$738 Ty Ottomai	Grade E \$790 */pe n Typical	<u>Grade F</u> \$844	Ottoman - 27 - width Grade G \$898 Description Ottoman - 30 -	<u>Grade H</u> \$950		27w : <u>Grade J</u> \$1,056	erall x 30d Grade K \$1,110 Dime	Spe 5' Grade L \$1,164 nsions	"H Grade M \$1,216	Grade N \$1,308 Weight Cap.

30 Square Ottoman Typical Options

30 Square Table Option



30 Square Privacy Panel Option

Product Code	Style	Type		Description		Dimensions		Weight Cap.
30sq-PPA-1	30 Square	Privacy Panel Option	70	D.:	Overall		Specific	N1/A
			3USQL	uare - Privacy - P30 - Poly	30w x 1"d		30"H	N/A
	List							
	\$1,089							
Product Code	Style	Туре		Description		Dimensions		Weight Cap.
30sq-PPA-2	30 Square	Privacy Panel Option	30saı	uare - Privacy - P60 - Poly	Overall		Specific	N/A
			30390	date trivacy 100 foly	60w x 1"d		30"H	
	List							
	\$2,050							
Product Code	Style	Туре		Description		Dimensions		Weight Cap.
30sq-PPA-3	30 Square	Privacy Panel Option			Overall		Specific	
			30squ	uare - Privacy - P90 - Poly	90w x 1"d		30"H	N/A
	List					ı		
	\$2,366							
Product Code	Style	Туре		Description		Dimensions		Weight Cap.
30sq-PPL-1	30 Square	Privacy Panel Option		·	Overall		Specific	
			30	square - Privacy - P30	30w x 1"d		30"H	N/A
	Liet				30 W X 1 G	ı	00 11	
	List \$1,282							
Product Code	Style	Туре		Description		Dimensions		Weight Cap.
30sq-PPL-2	30 Square	Privacy Panel Option		Description	Overall	Dimensions	Specific	Weight Cap.
	and the second s		30	square - Privacy - P60	60w x 1"d		30"H	N/A
					oow x i d	l	30 11	
	List							
	\$1,936	_						
Product Code 30sq-PPL-3	Style 30 Square	Type Privacy Panel Option		Description		Dimensions		Weight Cap.
305Q-PPL-3	30 Square	Privacy Parier Option	30	square - Privacy - P90	Overall	<u> </u>	Specific	N/A
					90w x 1"d		30"H	
	List							
	\$2,713							
Square Priva	cy Panel Option Option	ons						
Acrylic 30sq-Ppa-1	Single wide panel for a single chair		\$2,050	Laminated 30sq-Ppl-1	Single wide panel for a single chair		\$1,282	
30sq-Ppa-2	Double wide panel for 2 joined chair	s	\$2,366	30sq-Ppl-2	Double wide panel for 2 joined chairs		\$1,936	
30sq-Ppa-3	Triple wide panel for 3 joined chairs		\$2,366	30sq-Ppl-3	Triple wide panel for 3 joined chairs		\$2,713	
								Back to Inde
								2001. 00 11100

30 Square Power Option

Product Code	Style	Type	Description	Dimen	sions	Weight Cap.
4000POP	30 Square	Power Option	One 3-prong outlet, no USB - round plug	Overall	Specific	N1/A
	List \$266		w/power cord	N/A	N/A	N/A
Product Code	Style	Type	Description	Dimen	sions	Weight Cap.
4000USBC-P	30 Square	Power Option	One USB-A port and One USB-C Port	Overall	Specific	N/A
	List		One OSB-A port and One OSB-C Port	N/A	N/A	— N/A

Capri Lounge

Produ	ct Code	St	yle	Ту	ре		Description				Dime	nsions		Weight Cap.
703	3-0	Ca	pri	Loui	nge		6: 1 6 1:			Ove	erall	Spe	cific	750 !!
							Single Section			28w x 26	d x 30.5h	sh: 17.5	5 sd: 19	3 50 lbs.
	T	COM require	ment : 3 yds e	ach no repea	ats.									
<u>COM</u>	<u>Grade A</u>	<u>Grade B</u>	<u>Grade C</u>	<u>Grade D</u>	<u>Grade E</u>	<u>Grade F</u>	<u>Grade G</u>	<u>Grade H</u>	<u>Grade I</u>	<u>Grade J</u>	<u>Grade K</u>	<u>Grade L</u>	<u>Grade M</u>	<u>Grade N</u>
\$3,565	\$3,760	\$3,838	\$3,919	\$4,000	\$4,078	\$4,159	\$4,240	\$4,318	\$4,399	\$4,477	\$4,558	\$4,639	\$4,717	\$4,855
Produ	ct Code	St	yle	Ту	ре		Description				Dime	nsions		Weight Cap
703-	703-O-NP Capri Lounge				nge	Sino	gle Section - No F	anol		Ove	erall	Spe	cific	– 350 lbs.
La sin						SILIÇ	gie Section - No F	ariei		28w x 26	d x 30.5h	sh: 17.5	sd: 19	330 105.
											•			
	COM requirement : 5 yds each no repeats.													
COM	<u>Grade A</u>					<u>Grade F</u>	<u>Grade G</u>	<u>Grade H</u>	<u>Grade I</u>	<u>Grade J</u>	<u>Grade K</u>	<u>Grade L</u>	Grade M	<u>Grade N</u>
\$3,086	\$3,411	\$3,541	\$3,676	\$3,811	\$3,941	\$4,076	\$4,211	\$4,341	\$4,476	\$4,606	\$4,741	\$4,876	\$5,006	\$5,236
Produ	ct Code	St	yle	Ту	ре		Description				Dime	nsions		Weight Cap.
7C)3-I	Ca	pri	Loui	nge		Double Section			Ove	erall	Spe	cific	– 350 lbs.
							Double Section			42.5w x 26	6d x 30.5h	sh: 17.5	sd: 19	_ 550 153.
		COM require	ment : 6 yds e	ach no repea	ats.									
COM	Grade A	Grade B	Grade C	Grade D	Grade E	<u>Grade F</u>	<u>Grade G</u>	<u>Grade H</u>	<u>Grade I</u>	<u>Grade J</u>	Grade K	Grade L	Grade M	<u>Grade N</u>
\$4,324	\$4,714	\$4,870	\$5,032	\$5,194	\$5,350	\$5,512	\$5,674	\$5,830	\$5,992	\$6,148	\$6,310	\$6,472	\$6,628	\$6,904
anri Lo	ounge Op	tions												
rm Optio		70115						Leg Opti	ions					
•	Divider arm						\$354	• •		base in IOA stand	dard colors - mu	st specify color		No Upcharg
	Capri full arm F	ully upholstered a	arm for Capri mo	dular used on t	he end of the se	eating.	\$728			coated finish up		· ·		\$164
	COM requireme	nt: 2 yds. w/o rep	peats or split fab	rics			Ψ.20			ss steel legs -per				\$375
rim Opti	ons							Accesso	ries					
•														
·	NDARD: standa	rd IOA laminates					No Upcharge	4000POP	One 3-prong ou	itlet, no USB - rou	ind plug w/powe	er cord		\$266
MINATE STA	NDARD: standa						No Upcharge \$324			itlet, no USB - rou t and One USB-C		er cord		\$266 \$442

Capri Lounge

	Product Code Style Type 703-I-NP Capri Loung						Description				Dime	nsions		Weight Cap.
703	S-I-NP	Ca	pri	Loui	nge	Davi	ble Section - No F) an al		Ove	erall	Spe	cific	– 350 lbs.
						Dou	bie Section - No F	ranei		42.5w x 26	6d x 30.5h	sh: 17.5	5 sd: 19	– 350 lbs.
		COM requirer	ment : 7 yds e	ach no repea	ats.									
COM	<u>Grade A</u>	<u>Grade B</u>	<u>Grade C</u>	<u>Grade D</u>	<u>Grade E</u>	<u>Grade F</u>	<u>Grade G</u>	<u>Grade H</u>	<u>Grade I</u>	<u>Grade J</u>	<u>Grade K</u>	<u>Grade L</u>	<u>Grade M</u>	<u>Grade N</u>
\$3,614	\$4,069	\$4,251	\$4,440	\$4,629	\$4,811	\$5,000	\$5,189	\$5,371	\$5,560	\$5,742	\$5,931	\$6,120	\$6,302	\$6,624
Produ	uct Code	St	yle	Ту	ре		Description				Dime	nsions		Weight Cap.
7	704 Capri Lo					Guest Ch	air with Panel Ou	tsido Trim		Ove	erall	Spe	cific	– 350 lbs.
						Guest Cit	ali Witti Fatiei Ou	iside ITIIII		36w x 2	7d x 31h	sh: 17.5	sd: 19	<u> </u>
												1		
	COM requirement : 6 yds each no repeats.													
COM	Grade A	Grade B	Grade C	Grade D	Grade E	Grade F	Grade G	Grade H	Grade I	<u>Grade J</u>	Grade K	Grade L	Grade M	Grade N
\$4,205	\$4,595	\$4,751	\$4,913	\$5,075	\$5,231	\$5,393	\$5,555	\$5,711	\$5,873	\$6,029	\$6,191	\$6,353	\$6,509	\$6,785
Produ	uct Code	St	yle	Ту	pe		Description				Dime	nsions		Weight Cap.
704	4s-NP	Ca	pri	Loui	nge					Ove	erall	Spe	cific	
						C	Objects Objects Labor NI			0,10	J. G.I.			
						Guest	Chair-Stainless-N	opanel.			7d x 31h		sd: 19	— 350 lbs.
						Guest	Chair-Stainless-N	opanel.					5 sd: 19	— 350 lbs.
		COM require	ment : 7 vds e	ach no repea	ats.	Guest	Chair-Stainless-N	opanel.					5 sd: 19	— 350 lbs.
COM		COM require	•	·					Consider I	36w x 2	7d x 31h	sh: 17.5		
COM \$3.862	Grade A \$4 317	Grade B	Grade C	Grade D	<u>Grade E</u>	<u>Grade F</u>	<u>Grade G</u>	<u>Grade H</u>	<u>Grade I</u> \$5.808	36w x 2	7d x 31h Grade K	sh: 17.5	<u>Grade M</u>	<u>Grade N</u>
\$3,862	\$4,317	Grade B \$4,499	•	·					Grade I \$5,808	36w x 2	7d x 31h	sh: 17.5		
\$3,862 Capri Lo	\$4,317 ounge Op	Grade B \$4,499	Grade C	Grade D	<u>Grade E</u>	<u>Grade F</u>	<u>Grade G</u>	Grade H \$5,619	\$5,808	36w x 2	7d x 31h Grade K	sh: 17.5	<u>Grade M</u>	<u>Grade N</u>
\$3,862	\$4,317 ounge Op	Grade B \$4,499	Grade C	Grade D	<u>Grade E</u>	<u>Grade F</u>	<u>Grade G</u>	<u>Grade H</u>	\$5,808	36w x 2	7d x 31h Grade K	sh: 17.5	<u>Grade M</u>	<u>Grade N</u>
\$3,862 Capri Lo Arm Optio	\$4,317 Ounge Op ons A Divider arm	Grade B \$4,499 otions	<u>Grade C</u> \$4,688	Grade D \$4,877	<u>Grade E</u> \$5,059	<u>Grade F</u> \$5,248	<u>Grade G</u>	<u>Grade H</u> \$5,619 Leg Opt	\$5,808 ions	36w x 2	7d x 31h Grade K \$6,179	sh: 17.5 Grade L \$6,368	<u>Grade M</u>	<u>Grade N</u>
\$3,862 Capri Lo Arm Optio	\$4,317 OUNGE Op Ons A Divider arm A Capri full arm Fu	Grade B \$4,499 Otions	Grade C \$4,688	Grade D \$4,877	<u>Grade E</u> \$5,059	<u>Grade F</u> \$5,248	Grade G \$5,437	Grade H \$5,619 Leg Opt STANDARD 4000CPF	\$5,808 ions Powder coated Custom powder	36w x 2 Grade J \$5,990 base in IOA stand	7d x 31h Grade K \$6,179 dard colors - mu charge per color	sh: 17.5 Grade L \$6,368 st specify color	<u>Grade M</u>	Grade N \$6,872 No Upcharge \$164
\$3,862 Capri Lo Arm Optio	\$4,317 OUNGE Op Ons A Divider arm A Capri full arm Fu	Grade B \$4,499 otions	Grade C \$4,688	Grade D \$4,877	<u>Grade E</u> \$5,059	<u>Grade F</u> \$5,248	Grade G \$5,437	Grade H \$5,619 Leg Opt STANDARD 4000CPF	\$5,808 ions Powder coated Custom powder	36w x 2 Grade J \$5,990 base in IOA stand	7d x 31h Grade K \$6,179 dard colors - mu charge per color	sh: 17.5 Grade L \$6,368 st specify color	<u>Grade M</u>	Grade N \$6,872
\$3,862 Capri Lo Arm Optio 4703DVA 703FA	\$4,317 OUNGE OF ONS A Divider arm A Capri full arm For COM requireme	Grade B \$4,499 Otions	Grade C \$4,688	Grade D \$4,877	<u>Grade E</u> \$5,059	<u>Grade F</u> \$5,248	Grade G \$5,437	Grade H \$5,619 Leg Opt STANDARD 4000CPF 4700-SSL	\$5,808 ions Powder coated Custom powder Brushed stainles	36w x 2 Grade J \$5,990 base in IOA stand	7d x 31h Grade K \$6,179 dard colors - mu charge per color	sh: 17.5 Grade L \$6,368 st specify color	<u>Grade M</u>	Grade N \$6,872 No Upcharge \$164
\$3,862 Capri Lo Arm Option 4703DVA 703FA Trim Option	\$4,317 OUNGE Opons A Divider arm A Capri full arm Ficom requirements	Grade B \$4,499 Otions ully uphoistered a nt: 2 yds. w/o reg	Grade C \$4,688	Grade D \$4,877	<u>Grade E</u> \$5,059	<u>Grade F</u> \$5,248	Grade G \$5,437 \$354 \$728	Grade H \$5,619 Leg Opt STANDARD 4000CPF 4700-SSL Accesso	\$5,808 ions Powder coated Custom powder Brushed stainles	Grade J \$5,990 base in IOA stand coated finish up	Grade K \$6,179 dard colors - mu charge per color unit	sh: 17.5 Grade L \$6,368 st specify color - NET	<u>Grade M</u>	Grade N \$6,872 No Upcharge \$164 \$375
\$3,862 Capri Lo Arm Option 4703DVA 703FA Trim Option LAMINATE STA	\$4,317 OUNGE OF ONS A Divider arm A Capri full arm For COM requireme	Grade B \$4,499 Otions ully upholstered a nt: 2 yds. w/o reg	Grade C \$4,688 arm for Capri mo peats or split fabi	Grade D \$4,877	<u>Grade E</u> \$5,059	<u>Grade F</u> \$5,248	Grade G \$5,437	Grade H \$5,619 Leg Opt STANDARD 4000CPF 4700-SSL Accesso 4000POP	\$5,808 ions Powder coated Custom powder Brushed stainles ries One 3-prong ou	36w x 2 Grade J \$5,990 base in IOA stand	Grade K \$6,179 dard colors - mu charge per color unit	sh: 17.5 Grade L \$6,368 st specify color - NET	<u>Grade M</u>	Grade N \$6,872 No Upcharge \$164

Leo Lounge

Produ	ct Code	yle	Тур	oe		Description				Dimei	nsions		Weight Cap.	
275-	-ACA	Le	90	Lour	nge		Lounge Chair			Ove	erall	Spe	cific	– 350 lbs.
						Powd	dercoated steel	base		35 h x 26	S w x 27d	sh: 18 SW	V: 22 ah:25	– 330 lbs.
		COM requirer	ment : 5 yds e	ach no repea	ts.									
<u>COM</u>	62 \$2,587 \$2,717 \$2,8			<u>Grade D</u>	<u>Grade E</u>	<u>Grade F</u>	<u>Grade G</u>	<u>Grade H</u>	<u>Grade I</u>	<u>Grade J</u>	<u>Grade K</u>	<u>Grade L</u>	<u>Grade M</u>	<u>Grade N</u>
\$2,262	\$2,587	\$2,717	\$2,852	\$2,987	\$3,117	\$3,252	\$3,387	\$3,517	\$3,652	\$3,782	\$3,917	\$4,052	\$4,182	\$4,412
Produ	ct Code	St	yle	Тур	oe .		Description				Dime	nsions		Weight Cap.
275	-LCL	Le	90	Lour	nge	Lou	ınge Chair Arml	less		Ove	erall	Spe	cific	– 350 lbs.
	275-LCL Leo					Powe	dercoated steel	base		35 h x 26	6 w x 27d	sh: 18 \$	SW: 22	<u> </u>
COM	Grade A	COM requirer	ment : 5 yds e <u>Grade C</u>	ach no repea <u>Grade D</u>	ts. <u>Grade E</u>	<u>Grade F</u>	<u>Grade G</u>	<u>Grade H</u>	<u>Grade I</u>	<u>Grade J</u>	<u>Grade K</u>	<u>Grade L</u>	<u>Grade M</u>	<u>Grade N</u>
COM \$2,012	Grade A \$2,337	•	-			<u>Grade F</u> \$3,002	<u>Grade G</u> \$3,137	<u>Grade H</u> \$3,267	<u>Grade I</u> \$3,402	<u>Grade J</u> \$3,532	<u>Grade K</u> \$3,667	<u>Grade L</u> \$3,802	<u>Grade M</u> \$3,932	<u>Grade N</u> \$4,162
\$2,012		Grade B	Grade C \$2,602	<u>Grade D</u>	Grade E \$2,867		<u></u>	· · · · · · · · · · · · · · · · · · ·		· · · · · · · · · · · · · · · · · · ·	\$3,667			· · · · · · · · · · · · · · · · · · ·
\$2,012 Produ	\$2,337	Grade B \$2,467	Grade C \$2,602	Grade D \$2,737	<u>Grade E</u> \$2,867		\$3,137	· · · · · · · · · · · · · · · · · · ·		· · · · · · · · · · · · · · · · · · ·	\$3,667 Dime	\$3,802 nsions		\$4,162 Weight Cap.
\$2,012 Produ	\$2,337 ct Code	Grade B \$2,467	Grade C \$2,602	Grade D \$2,737	<u>Grade E</u> \$2,867	\$3,002	\$3,137 Description	\$3,267		\$3,532	\$3,667 Dime	\$3,802 nsions	\$3,932	\$4,162
\$2,012 Produ	\$2,337 ct Code	Grade B \$2,467	Grade C \$2,602 yle	Grade D \$2,737 Typ Lour	Grade E \$2,867 Dee	\$3,002	\$3,137 Description Bariatric Chair	\$3,267		\$3,532	\$3,667 Dimer	\$3,802 nsions	\$3,932 ecific	\$4,162 Weight Cap.
\$2,012 Produ	\$2,337 ct Code	<u>Grade B</u> \$2,467 <u>St</u>	Grade C \$2,602 yle	Grade D \$2,737 Typ Lour	Grade E \$2,867 Dee	\$3,002	\$3,137 Description Bariatric Chair	\$3,267		\$3,532	\$3,667 Dimer	\$3,802 nsions	\$3,932 ecific	\$4,162 Weight Cap.

4275SSA Solid surface armcaps - Arctic white or Marta gray

Contact Customer Service

4275PEA Polyester Arm Caps - Must specify IOA standard color

\$339 pair

Base Options

STANDARD Heavy gauge steel frame - Silver Metallic

4000CPF Custom powdercoat finish upcharge per color - NET

No Upcharge

\$164

Leo Lounge

Produc	ct Code	St	yle	Туј	ре		Description				Dime	nsions		Weight Cap.
275-	LBL	Le	90	Lour	nge	Bari	atric Armless C	hair		Ove	erall	Spe	cific	– 550 lbs.
						Powe	dercoated steel	base		35 h x 33	.5 w x 27d	sh: 18 SW:	: 22 ah: NA	– 550 lbs.
	T	COM requirer	ment : 5 yds e	ach no repea	ts.									
COM \$2,377	<u>Grade A</u> \$2,702	<u>Grade B</u> \$2,832	<u>Grade C</u> \$2,967	<u>Grade D</u> \$3,102	<u>Grade E</u> \$3,232	Grade F \$3,367	<u>Grade G</u> \$3,502	<u>Grade H</u> \$3,632	<u>Grade I</u> \$3,767	<u>Grade J</u> \$3,897	<u>Grade K</u> \$4,032	<u>Grade L</u> \$4,167	<u>Grade M</u> \$4,297	<u>Grade N</u> \$4,527
Produc	ct Code	St	yle	Туј	ре		Description				Dime	nsions		Weight Cap.
275-△	ACCA	Le	90	Lour	nge		Love Seat			Ove	erall	Spe	cific	350 lbs.
						Powe	dercoated steel	base		35 h x 49	9 w x 27d	sh: 18 SW	: 45 ah: 25	each seat
V		COM requirer	ment : 9 yds e	ach no repea	its.									
COM	<u>Grade A</u>	<u>Grade B</u>	<u>Grade C</u>	<u>Grade D</u>	<u>Grade E</u>	<u>Grade F</u>	<u>Grade G</u>	<u>Grade H</u>	<u>Grade I</u>	<u>Grade J</u>	<u>Grade K</u>	<u>Grade L</u>	<u>Grade M</u>	<u>Grade N</u>
\$3,346	\$3,931	\$4,165	\$4,408	\$4,651	\$4,885	\$5,128	\$5,371	\$5,605	\$5,848	\$6,082	\$6,325	\$6,568	\$6,802	\$7,216
Produc	ct Code	St	yle	Туј	ре		Description				Dime	nsions		Weight Cap.
275L	.CCL	Le	90	Lour	nge	L	ove Seat Armles	S		Ove	erall	Spe	cific	350 lbs.
		COM requirer	ment : 9 vds e	ach no renea	.tc	Powe	dercoated steel	base		35 h x 49	9 w x 27d	sh: 18	SW: 45	each seat
		·	•	·				0 1 11			0 1 1			
COM \$3,097	Grade A \$3,682	<u>Grade B</u> \$3,916	Grade C \$4,159	<u>Grade D</u> \$4,402	<u>Grade E</u> \$4,636	<u>Grade F</u> \$4,879	<u>Grade G</u> \$5,122	<u>Grade H</u> \$5,356	<u>Grade I</u> \$5,599	<u>Grade J</u> \$5,833	Grade K \$6,076	<u>Grade L</u> \$6,319	<u>Grade M</u> \$6,553	<u>Grade N</u> \$6,967
	nge Opti		Ψ 1,100	ψ1,102	Ψ 1,000	Ψ 1,070	ΨΟ,122	Ψ3,330	Ψο,σσσ	Ψ0,000	Ψ0,070	Ψ0,013	Ψ0,555	Ψ0

Arm Cap Options

4275SSA Solid surface armcaps - Arctic white or Marta gray

Contact Customer Service

4275PEA Polyester Arm Caps - Must specify IOA standard color

\$339 pair

Base Options

STANDARD Heavy gauge steel frame - Silver Metallic No Upcharge
4000CPF Custom powdercoat finish upcharge per color - NET \$164

Leo Lounge

Produc	ct Code	Str	yle	Тур	oe .		Description				Dime	nsions		Weight Cap.
275-A		Le	-	Lour		Powe	Sofa dercoated steel	base			erall 5 w x 27d	Spe	ecific : 69 ah: 25	350 lbs. each seat
		COM requirer	ment : 13 yds e	each no repe	ats.									
<u>COM</u>	<u>Grade A</u>	Grade B Grade C \$5,615 \$5,966		<u>Grade D</u>	<u>Grade E</u>	<u>Grade F</u>	<u>Grade G</u>	<u>Grade H</u>	<u>Grade I</u>	<u>Grade J</u>	<u>Grade K</u>	<u>Grade L</u>	<u>Grade M</u>	<u>Grade N</u>
\$4,432	\$5,277 \$5,615 \$5,966			\$6,317	\$6,655	\$7,006	\$7,357	\$7,695	\$8,046	\$8,384	\$8,735	\$9,086	\$9,424	\$10,022
Produc	•			Тур	e		Description				Dime	nsions		Weight Cap.
275-L	Product Code Style 275-LCCCL Leo			Lour	nge	S	ofa Seat Armles	S		Ove	erall	Spe	cific	350 lbs.
	•					Powe	dercoated steel	base		35 h x 72.	.5 w x 27d	sh: 18	SW: 69	each seat
		COM requirer	ment : 13 yds e	each no repe	ats.									
<u>COM</u> \$4,182	Grade A \$5,027	Grade B \$5,365	Grade C \$5,716	<u>Grade D</u> \$6,067	Grade E \$6,405	<u>Grade F</u> \$6,756	Grade G \$7,107	<u>Grade H</u> \$7,445	<u>Grade I</u> \$7,796	<u>Grade J</u> \$8,134	<u>Grade K</u> \$8,485	<u>Grade L</u> \$8,836	Grade M \$9,174	<u>Grade N</u> \$9,772
Produc	ct Code	St	yle	Тур	е		Description				Dime	nsions		Weight Cap.
275	5-B	Le	90	Lour	nge		Bench			Ove	erall	Spe	ecific	350 lbs.
	275-B Leo					Powe	dercoated steel	base		19 h x 63	w x 27 d	sh: 18	SW: 60	each seat
V		COM requirer	ment : 7 yds e	ach no repea	ts.									
<u>COM</u> \$3,006	Grade A \$3,461	<u>Grade B</u> \$3,643	<u>Grade C</u> \$3,832	Grade D \$4,021	<u>Grade E</u> \$4,203	<u>Grade F</u> \$4,392	<u>Grade G</u> \$4,581	<u>Grade H</u> \$4,763	<u>Grade I</u> \$4,952	<u>Grade J</u> \$5,134	<u>Grade K</u> \$5,323	<u>Grade L</u> \$5,512	<u>Grade M</u> \$5,694	<u>Grade N</u> \$6,016

Leo Lounge Options

Arm Cap Options

4275SSA Solid surface armcaps - Arctic white or Marta gray

Contact Customer Service

4275PEA Polyester Arm Caps - Must specify IOA standard color

\$339 pair

Base Options

STANDARD Heavy gauge steel frame - Silver Metallic

No Upcharge

4000CPF Custom powdercoat finish upcharge per color - NET

\$164

Milano Lounge

Produ	uct Code	St	yle	Ту	ре		Description				Dime	nsions		Weight Cap.
70	TOC	Mila	ano	Lou	nge					Ove	erall	Spe	ecific	350 lbs.
						1	hree Seat Unit			92w x 25	5d x 30.5h	sh: 17.!	5 sd: 19	each seat
		COM requirer	ment : 9 yds e	ach no repea	its.									
COM \$6,193	Grade A \$6,778	Grade B \$7,012	<u>Grade C</u> \$7,255	<u>Grade D</u> \$7,498	<u>Grade E</u> \$7,732	<u>Grade F</u> \$7,975	<u>Grade G</u> \$8,218	<u>Grade H</u> \$8,452	<u>Grade I</u> \$8,695	<u>Grade J</u> \$8,929	<u>Grade K</u> \$9,172	<u>Grade L</u> \$9,415	<u>Grade M</u> \$9,649	<u>Grade N</u> \$10,063
Produ	uct Code	St	yle	Ту	pe		Description				Dime	nsions		Weight Cap.
7	701	Mila	ano	Lou	nge		Guest Chair			Ove	erall	Spe	ecific	– 350 lbs.
E							Odest Chair			36w x 25	5d x 29.5h	sh: 17.!	5 sd: 19	_ 330 lbs.
	u	COM requirer	ment : 4 yds e	ach no repea	its.					Grade J Grade K Grade L				
<u>COM</u>	<u>Grade A</u>	<u>Grade B</u>	<u>Grade C</u>	<u>Grade D</u>	<u>Grade E</u> \$3,976	<u>Grade F</u>	<u>Grade G</u>	<u>Grade H</u>	<u>Grade I</u>				<u>Grade M</u>	<u>Grade N</u>
\$3,292	\$3,552		\$3,656 \$3,764 \$3,872			\$4,084	\$4,192	\$4,296	\$4,404	\$4,508	\$4,616	\$4,724	\$4,828	\$5,012
	uct Code	Style Type					Description					nsions		Weight Cap.
/(00 L	I*IIIc	ano	Lou	nge		nd Unit - Lov odate for an							_ 350 lbs. each seat
										Overall Spec 55w x 25d x 30.5h sh: 17.5 sd:				
COM	Grade A	COM requirer		•		Grade E	Grade G	Grade H	Grade I	Grade I	Grade K	Grade I	Grade M	Grade N
COM \$4,370	Grade A \$4,760	COM requirer Grade B \$4,916	ment : 6 yds e <u>Grade C</u> \$5,078	each no repea Grade D \$5,240	ots. <u>Grade E</u> \$5,396	<u>Grade F</u> \$5,558	<u>Grade G</u> \$5,720	<u>Grade H</u> \$5,876	<u>Grade I</u> \$6,038	Grade J \$6,194	<u>Grade K</u> \$6,356	<u>Grade L</u> \$6,518	<u>Grade M</u> \$6,674	<u>Grade N</u> \$6,950
\$4,370		Grade B	Grade C \$5,078	Grade D	Grade E \$5,396						\$6,356			
\$4,370 Prod u	\$4,760	Grade B \$4,916	Grade C \$5,078	Grade D \$5,240	<u>Grade E</u> \$5,396 pe	\$5,558	\$5,720	\$5,876		\$6,194	\$6,356	\$6,518 nsions		\$6,950
\$4,370 Prod u	\$4,760 uct Code	Grade B \$4,916	Grade C \$5,078 yle ano	Grade D \$5,240 Ty Lou	Grade E \$5,396 pe nge	\$5,558 Two Seat E	\$5,720 Description	\$5,876 ver arm to		\$6,194 Ove	\$6,356 Dime	\$6,518 nsions Spe	\$6,674	\$6,950 Weight Cap.
\$4,370 Prod u	\$4,760 uct Code	Grade B \$4,916 Sty	Grade C \$5,078 yle ano	Grade D \$5,240 Ty Lou	Grade E \$5,396 pe nge	\$5,558 Two Seat E	\$5,720 Description and Unit - Lov	\$5,876 ver arm to		\$6,194 Ove	\$6,356 Dime	\$6,518 nsions Spe	\$6,674 ecific	\$6,950 Weight Cap. 350 lbs.
\$4,370 Produ 70 COM \$4,370	\$4,760 DO R Grade A \$4,760	Grade B \$4,916 Sty Mile COM requirer Grade B \$4,916	Grade C \$5,078 yle ano ment : 6 yds e Grade C	Grade D \$5,240 Ty Lou each no repea	Grade E \$5,396 pe nge ats. Grade E	\$5,558 Two Seat E accomm	\$5,720 Description Ind Unit - Lov odate for an odate	\$5,876 ver arm to armrest Grade H	\$6,038	\$6,194 Ov: 55w x 25	\$6,356 Dimelerall id x 30.5h Grade K	\$6,518 sh: 17.5 sd Grade L	\$6,674 ceific : 19 ah: 30.5 Grade M	\$6,950 Weight Cap. 350 lbs. each seat
\$4,370 Produ 70 COM \$4,370	\$4,760 Lot Code DO R Grade A \$4,760 Lounge O	Grade B \$4,916 Sty Mile COM requirer Grade B \$4,916	Grade C \$5,078 yle ano ment : 6 yds e Grade C	Grade D \$5,240 Ty Lou each no repea	Grade E \$5,396 pe nge ats. Grade E	\$5,558 Two Seat E accomm	\$5,720 Description Ind Unit - Lov odate for an odate	\$5,876 ver arm to armrest Grade H \$5,876	\$6,038	\$6,194 Ov: 55w x 25	\$6,356 Dimelerall id x 30.5h Grade K	\$6,518 sh: 17.5 sd Grade L	\$6,674 ceific : 19 ah: 30.5 Grade M	\$6,950 Weight Cap. 350 lbs. each seat
\$4,370 Produ 70 COM \$4,370 Milano L Arm Opt	\$4,760 Lot Code DO R Grade A \$4,760 Lounge O	Grade B \$4,916 Sty Mile COM requirer Grade B \$4,916	Grade C \$5,078 yle ano ment : 6 yds e Grade C	Grade D \$5,240 Ty Lou each no repea	Grade E \$5,396 pe nge ats. Grade E	\$5,558 Two Seat E accomm	\$5,720 Description Ind Unit - Lov odate for an analysis of the control of the c	\$5,876 ver arm to armrest Grade H \$5,876	\$6,038 Grade I \$6,038	\$6,194 Over 55w x 25 Grade J \$6,194	\$6,356 Dimer erall id x 30.5h Grade K \$6,356	\$6,518 sh: 17.5 sd Grade L	\$6,674 ceific : 19 ah: 30.5 Grade M	\$6,950 Weight Cap. 350 lbs. each seat
\$4,370 Produ 70 COM \$4,370 Milano L Arm Opt	\$4,760 Locate Code OO R Grade A \$4,760 Lounge O Lounge O Lounge O Lounge O Lounge O	Grade B \$4,916 Sty Mile COM requirer Grade B \$4,916	Grade C \$5,078 yle ano ment : 6 yds e Grade C	Grade D \$5,240 Ty Lou each no repea	Grade E \$5,396 pe nge ats. Grade E	\$5,558 Two Seat E accomm Grade F \$5,558	\$5,720 Description Ind Unit - Love odate for an analysis of the second	\$5,876 ver arm to armrest Grade H \$5,876 ies	\$6,038 Grade I \$6,038 outlet, no USB	\$6,194 Over 55w x 25 Grade J \$6,194 - round plug v	\$6,356 Dimer erall id x 30.5h Grade K \$6,356	\$6,518 sh: 17.5 sd Grade L	\$6,674 ceific : 19 ah: 30.5 Grade M	\$6,950 Weight Cap. 350 lbs. each seat Grade N \$6,950
\$4,370 Produ 70 COM \$4,370 Milano L Arm Opt 0703DVA Leg Opti	\$4,760 Loct Code DO R Grade A \$4,760 Lounge O cions A Divider arm cons	Grade B \$4,916 Sty Mile COM requirer Grade B \$4,916	Grade C \$5,078 yle ano ment : 6 yds e Grade C \$5,078	Grade D \$5,240 Ty Lou each no repea Grade D \$5,240	grade E \$5,396 pe nge ats. Grade E \$5,396	\$5,558 Two Seat E accomm Grade F \$5,558	\$5,720 Description Ind Unit - Lov odate for an analysis of the second	\$5,876 ver arm to armrest Grade H \$5,876 ies One 3-prong of	\$6,038 Grade I \$6,038 Doublet, no USB Dort and One Use	\$6,194 Over 55w x 25 Grade J	\$6,356 Dimelerall id x 30.5h Grade K \$6,356	\$6,518 sh: 17.5 sd Grade L	\$6,674 ceific : 19 ah: 30.5 Grade M	\$6,950 Weight Cap. 350 lbs. each seat Grade N \$6,950
\$4,370 Produ 70 COM \$4,370 Milano L Arm Opt 0703DVA Leg Opti STANDARD	\$4,760 Code DO R Grade A \$4,760 Counge O cions A Divider arm cons O Steel Legs in	Grade B \$4,916 St; Mila COM requirer Grade B \$4,916 ptions	Grade C \$5,078 yle ano ment: 6 yds e Grade C \$5,078	Grade D \$5,240 Ty Lou each no repea Grade D \$5,240	grade E \$5,396 pe nge ats. Grade E \$5,396	\$5,558 Two Seat E accomm Grade F \$5,558	\$5,720 Description Ind Unit - Lovodate for an analysis of the secondary	\$5,876 ver arm to armrest Grade H \$5,876 ies One 3-prong of the control of th	\$6,038 Grade I \$6,038 Dutlet, no USB Dutlet & 2 USB	\$6,194 Over 55w x 25 Grade J \$6,194 - round plug v SB-C Port ports with ports	\$6,356 Dimered erall id x 30.5h Grade K \$6,356 v/power cord wer cord	\$6,518 Special Section	\$6,674 ceific : 19 ah: 30.5 Grade M	\$6,950 Weight Cap. 350 lbs. each seat Grade N \$6,950 \$266 \$442

Milano Lounge

Produ	uct Code	St	yle	Ту	ре		Description				Dime	nsions		Weight Cap.
700	0-CL	Mila	ano	Lou	nge	Two Seat C	onnector - Ar	m is higher		Ov	erall	Spe	ecific	350 lbs.
				ach no repea	ts.	to meet b	ack of connec	cting unit		55w x 25	id x 30.5h	sh: 17.5 sd	: 19 ah: 30.5	each seat
COM	<u>Grade A</u>	Grade B Grade C Grade D \$5,691 \$5,853 \$6,015			<u>Grade E</u>	<u>Grade F</u>	<u>Grade G</u>	<u>Grade H</u>	<u>Grade I</u>	<u>Grade J</u>	<u>Grade K</u>	<u>Grade L</u>	<u>Grade M</u>	<u>Grade N</u>
\$5,145	\$5,535 \$5,691 \$5,853 \$6,			\$6,015	\$6,171	\$6,333	\$6,495	\$6,651	\$6,813	\$6,969	\$7,131	\$7,293	\$7,449	\$7,725
Produ	Product Code Style			Ту	ре		Description				Dime	nsions		Weight Cap.
700	Product Code Style 700-CR Milano			Lou	nge	Two Seat C	onnector - Ar	m is higher		Ov	erall	Spe	ecific	350 lbs.
		COM require	ment : 6 yds e	ach no repea	ts.	to meet b	ack of connec	Ling unit		55w x 25	id x 30.5h	sh: 17.5 sd	: 19 ah: 30.5	each seat
<u>COM</u> \$5,145	<u>Grade A</u> \$5,535	<u>Grade B</u> \$5,691	<u>Grade C</u> \$5,853	<u>Grade D</u> \$6,015	<u>Grade E</u> \$6,171	<u>Grade F</u> \$6,333	<u>Grade G</u> \$6,495	<u>Grade H</u> \$6,651	<u>Grade I</u> \$6,813	<u>Grade J</u> \$6,969	<u>Grade K</u> \$7,131	<u>Grade L</u> \$7,293	<u>Grade M</u> \$7,449	<u>Grade N</u> \$7,725
Milano L	ounge O	ptions												
Arm Opti	ions						Accessor	ies						
0703DVA	Divider arm					\$354	4000POP	One 3-prong	outlet, no USB	- round plug v	v/power cord			\$266
Leg Option	ons						4000USBC-P	One USB-A p	ort and One U	SB-C Port				\$442
STANDARD	Steel Legs in	IOA standard p	owdercoat fin	ish - must speci	fy finish	No Upcharge	4000PCS61A	One 3-prong	outlet & 2 USB	ports with po	wer cord			\$1,074
4700-SSL	Brushed stain	nless steel legs	-per unit			No Upcharge	4000HG-GD	One 3-prong	outlet & 1 USB	ports with pov	ver cord - Gree	en Dot		\$875
4000CPF	Custom power	der coated finis	· \			\$164							Вас	ck to Index

Behavioral Health

Produ	uct Code	St	yle	Ту	pe		Description				Dime	nsions		Weight Cap.
PS	200	Behavior	al Health	Lou	nge		lealth Low Bac				erall		ecific	— 350 lbs.
		COM wa muliwa	m h . 7 d			solid/w	eighted polyes	ter arms		31h x 27.5	5w x 32d	Seat: 17 h x	23 w x 20d	
		·	-	ach no repeat										
<u>COM</u> \$3,238	<u>Grade A</u>	Grade B	<u>Grade C</u> \$3,592	<u>Grade D</u> \$3,673	<u>Grade E</u> \$3,751	<u>Grade F</u> \$3,832	<u>Grade G</u> \$3,913	<u>Grade H</u> \$3,991	<u>Grade I</u> \$4,072	<u>Grade J</u> \$4,150	<u>Grade K</u> \$4,231	<u>Grade L</u> \$4,312	<u>Grade M</u> \$4,390	<u>Grade N</u> \$4,528
	roduct Code Style					ψ3,632		φυ,σσι	\$4,072	\$4,130			\$4,550	
				·	nge	Danie wal Har	Description			0.4	erall	nsions	ecific	Weight Cap.
1 02	7	Benavior	arricaltri	200	nge		alth Low Back eighted polyes			31h x 59			: 46 w x 20d	350 lbs. each seat
COM \$5,781	COM requirement : 6 yd: Grade A Grade B Grade C \$6,171 \$6,327 \$6,489			ach no repeat <u>Grade D</u> \$6,651	Grade E \$6,807	<u>Grade F</u> \$6,969	Grade G \$7,131	<u>Grade H</u> \$7,287	<u>Grade I</u> \$7,449	Grade J \$7,605	<u>Grade K</u> \$7,767	<u>Grade L</u> \$7,929	Grade M \$8,085	<u>Grade N</u> \$8,361
Produ	uct Code	St	yle	Ту	ре		Description				Dime	nsions		Weight Cap.
PS2	200/3	Behavior	al Health	Lou	nge	Beavioral H	Health Low Bac	k Sofa with		Ove	erall	Spe	ecific	350 lbs. each
		300			s.	solid/w	eighted polyes	ter arms		31h x 73	sw x 32d	Seat: 17 h x	69 w x 20d	seat
		COM require												
COM	Grade A	Grade B	Grade C	Grade D	Grade E	<u>Grade F</u>	Grade G	<u>Grade H</u>	<u>Grade I</u>	<u>Grade J</u>	<u>Grade K</u>	<u>Grade L</u>	<u>Grade M</u>	<u>Grade N</u>

Leg Options

STANDARD Solid steel legs with floor glides

STANDARD Arm only no arm cap - full polyester arm with added weight

No Upcharge

No Upcharge



Tandem Seating

Catesby Tandem

Product Code Style Туре Description Dimensions Weight Cap. 336 Catesby Tandem Overall Specific Low Back Guest Chair 350 lbs. (Single Or Starter) 32h x 24w x 26d sh:18 SW:21

COM requirement : 2 yds each no repeats.

<u>COM</u>	<u>Grade A</u>	<u>Grade B</u>	<u>Grade C</u>	<u>Grade D</u>	<u>Grade E</u>	<u>Grade F</u>	<u>Grade G</u>	<u>Grade H</u>	<u>Grade I</u>	<u>Grade J</u>	<u>Grade K</u>	<u>Grade L</u>	<u>Grade M</u>	<u>Grade N</u>
\$1,670	\$1,800	\$1,852	\$1,906	\$1,960	\$2,012	\$2,066	\$2,120	\$2,172	\$2,226	\$2,278	\$2,332	\$2,386	\$2,438	\$2,530

Produ	ıct Code	St	yle	Ту	'pe		Description					Weight Cap.		
33	36A	Cate	esby	Tan	dem	Law Da	Low Back Guest Chair Add On				erall	Spe	cific	— 350 lbs.
		COM requirer	ment : 2 yds e	ach no repeat	·s.	LOW Da	CK Guest Cridir	Add Off		32h x 22.5w x 26d			sh:18 SW:21	
COM	<u>Grade A</u>	<u>Grade B</u>	<u>Grade C</u>	<u>Grade D</u>	<u>Grade E</u>	<u>Grade F</u>	<u>Grade G</u>	<u>Grade H</u>	<u>Grade I</u>	<u>Grade J</u>	<u>Grade K</u>	<u>Grade L</u>	<u>Grade M</u>	<u>Grade N</u>
\$1,187	\$1,317	\$1,369	\$1,423	\$1,477	\$1,529	\$1,583	\$1,637	\$1,689	\$1,743	\$1,795	\$1,849	\$1,903	\$1,955	\$2,047

Catesby Tandem Options

Arm Cap Options

STANDARD Wood Arm Caps In Ioa Standard Finish - Must Specify Finish

No Upcharge

4336UPA Upholstered Arm Cap - add on

4336UPA Upholstered Arm Cap - add on

4336PEA Polyester Arm Cap - Must Specify Color

\$339 pair

Leg Options

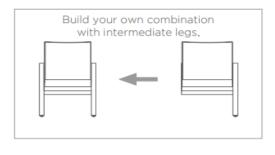
STANDARD Wood legs in IoA standard finish - Must Specify Finish

No Upcharge
4000CWF Custom wood finish per color - NET

\$315

Leg Caps

STANDARD 4" Metal boots in Silver metallic Cardinal GR1342 No Upcharge
4000CPF Custom powder coated finish upcharge per color - NET \$164



*Applies to all tandem chairs

Catesby Tandem

Product Code	Style	Type	Description	Dimens	sions	Weight Cap.
336-650	Catesby	Tandem	Bariatric Chair	Overall	Specific	CEO Ilea
			(Single Or Starter)	32h x 31w x 26d	sh:18 SW:28	650 lbs.

COM requirement: 4 yds each no repeats.

<u>COM</u>	<u>Grade A</u>	<u>Grade B</u>	<u>Grade C</u>	<u>Grade D</u>	<u>Grade E</u>	<u>Grade F</u>	<u>Grade G</u>	<u>Grade H</u>	<u>Grade I</u>	<u>Grade J</u>	<u>Grade K</u>	<u>Grade L</u>	Grade M	<u>Grade N</u>
\$1,909	\$2,169	\$2,273	\$2,381	\$2,489	\$2,593	\$2,701	\$2,809	\$2,913	\$3,021	\$3,125	\$3,233	\$3,341	\$3,445	\$3,629

Produ	ct Code	Sty	yle	Ту	pe		Description				Dimensions			
336-	650A	Cate	esby	Tand	dem	Е	Bariatric Add O	n		Ove	erall	Spe	ecific	050 !!
						(6	50 Lb. Capacit	y)		32h x 29.5	w x 25.5d	sh:18	SW:28	– 650 lbs.
	a H	COM requirer	nent : 4 yds e	ach no repeat	s.									
<u>COM</u>	<u>Grade A</u>	<u>Grade B</u>	<u>Grade C</u>	<u>Grade D</u>	<u>Grade E</u>	<u>Grade F</u>	<u>Grade G</u>	<u>Grade H</u>	<u>Grade I</u>	<u>Grade J</u>	<u>Grade K</u>	<u>Grade L</u>	<u>Grade M</u>	<u>Grade N</u>
\$1,620	\$1,880	\$1,984	\$2,092	\$2,200	\$2,304	\$2,412	\$2,520	\$2,624	\$2,732	\$2,836	\$2,944	\$3,052	\$3,156	\$3,340

Catesby Tandem Options

Arm Cap Options

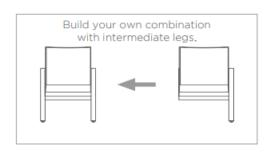
STANDARD Wood Arm Caps In Ioa Standard Finish - Must Specify Finish	No Upcharge
4336UPA Upholstered Arm Cap	\$199 pair
4336UPA Upholstered Arm Cap - add on	\$100 pair
4336PEA Polyester Arm Cap - Must Specify Color	\$339 pair

Leg Options

STANDARD	Wood legs in IoA standard finish - Must Specify Finish	No Upcharge
4000CWF	Custom wood finish per color - NET	\$297

Leg Caps

STANDARD 4" Metal boots in Silver metallic Cardinal GR1342 No Upcharge
4000CPF Custom powder coated finish upcharge per color - NET \$164



*Applies to all tandem chairs

Catesby Tandem

Product CodeStyleTypeDescriptionDimensionsWeight Cap.336HBCatesbyTandemHigh Back Guest Chair (Single Or Starter)OverallSpecific39h x 24w x 26dsh:18 SW:21

COM requirement: 3 yds each no repeats.

<u>COM</u>	<u>Grade A</u>	<u>Grade B</u>	<u>Grade C</u>	<u>Grade D</u>	<u>Grade E</u>	<u>Grade F</u>	<u>Grade G</u>	<u>Grade H</u>	<u>Grade I</u>	<u>Grade J</u>	<u>Grade K</u>	<u>Grade L</u>	<u>Grade M</u>	<u>Grade N</u>
\$1,768	\$1,963	\$2,041	\$2,122	\$2,203	\$2,281	\$2,362	\$2,443	\$2,521	\$2,602	\$2,680	\$2,761	\$2,842	\$2,920	\$3,058

Ψ1,7 00	Ψ1,000	Ψ2,0	42,122	Ψ2,200	Ψ2,20·	Ψ2,002	Ψ2,110	42,021	Ψ2,002	Ψ2,000	Ψ2,7 0 .	Ψ2,0 :2	Ψ2,020	Ψ0,000
Produ	ct Code	St	yle	Ту	pe		Description				Dimer	sions		Weight Cap.
336	HBA	Cate	esby	Tand	dem	Lligh Pag	k Guest Chair	1 dd On		Ove	rall	Spe	cific	– 350 lbs.
		COM requirer	ment : 3 yds e	ach no repeat	s.	r light bac	k Guest Chair	Add OII		39h x 22.5w x 26d		sh:18 SW:21		_ 550 lbs.
<u>COM</u>	<u>Grade A</u>	<u>Grade B</u>	<u>Grade C</u>	<u>Grade D</u>	<u>Grade E</u>	<u>Grade F</u>	<u>Grade G</u>	<u>Grade H</u>	<u>Grade I</u>	<u>Grade J</u>	<u>Grade K</u>	<u>Grade L</u>	<u>Grade M</u>	Grade N
\$1,402	\$1,597	\$1,675	\$1,756	\$1,837	\$1,915	\$1,996	\$2,077	\$2,155	\$2,236	\$2,314	\$2,395	\$2,476	\$2,554	\$2,692

Catesby Tandem Options

Arm Cap Options

STANDARD Wood Arm Caps In Ioa Standard Finish - Must Specify Finish

4336UPA Upholstered Arm Cap \$211 pair

4336UPA Upholstered Arm Cap - add on \$106 pair

4336PEA Polyester Arm Cap - Must Specify Color \$339 pair

Leg Options

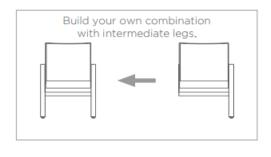
STANDARD Wood legs in IoA standard finish - Must Specify Finish

No Upcharge
4000CWF Custom wood finish per color - NET

\$315

Leg Caps

STANDARD 4" Metal boots in Silver metallic Cardinal GR1342 No Upcharge
4000CPF Custom powder coated finish upcharge per color - NET \$164



*Applies to all tandem chairs

Catesby Tandem

Product Code	Style	Type	Description	Dimen	sions	Weight Cap.
336HB-650	Catesby	Tandem	Bariatric High Back Chair (Single Or	Overall	Specific	— 650 lbs.
			Starter)	39h x 31w x 25.5d	sh:18 SW:28	— 630 lbs.

COM requirement: 4 yds each no repeats.

<u>COM</u>	<u>Grade A</u>	<u>Grade B</u>	<u>Grade C</u>	<u>Grade D</u>	<u>Grade E</u>	<u>Grade F</u>	<u>Grade G</u>	<u>Grade H</u>	<u>Grade I</u>	<u>Grade J</u>	<u>Grade K</u>	<u>Grade L</u>	<u>Grade M</u>	<u>Grade N</u>
\$2,103	\$2,363	\$2,467	\$2,575	\$2,683	\$2,787	\$2,895	\$3,003	\$3,107	\$3,215	\$3,319	\$3,427	\$3,535	\$3,639	\$3,823

Produ	ct Code	Sty	yle	Ту	pe		Description				Dimer	nsions		Weight Cap.
336HE	3-650A	Cate	esby	Tand	dem	Davistois I	ii-l- Dl- Ch-ii	. A -1 -1 O		Ove	erall	Spe	ecific	CEO II
						Bariatric F	ligh Back Chair	r - Add On		39h x 29.5	5w x 25.5d	sh:18	SW:28	— 650 lbs.
		COM requirer	ment : 4 yds e	ach no repeat	s.									
COM	<u>Grade A</u>	<u>Grade B</u>	<u>Grade C</u>	<u>Grade D</u>	<u>Grade E</u>	<u>Grade F</u>	<u>Grade G</u>	<u>Grade H</u>	<u>Grade I</u>	<u>Grade J</u>	<u>Grade K</u>	<u>Grade L</u>	<u>Grade M</u>	<u>Grade N</u>
\$1,817	\$2,077	\$2,181	\$2,289	\$2,397	\$2,501	\$2,609	\$2,717	\$2,821	\$2,929	\$3,033	\$3,141	\$3,249	\$3,353	\$3,537

Catesby Tandem Options

Arm Cap Options

STANDARD Wood Arm Caps In Ioa Standard Finish - Must Specify Finish	No Upcharge
4336UPA Upholstered Arm Cap	\$211 pair
4336UPA Upholstered Arm Cap - add on	\$106 pair
4336PEA Polyester Arm Cap - Must Specify Color	\$339 pair

Leg Options

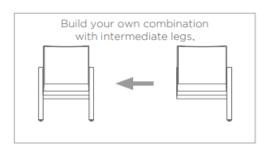
STANDARD Wood legs in IoA standard finish - Must Specify Finish

No Upcharge
4000CWF Custom wood finish per color - NET

\$315

Leg Caps

STANDARD 4" Metal boots in Silver metallic Cardinal GR1342 No Upcharge
4000CPF Custom powder coated finish upcharge per color - NET \$164



*Applies to all tandem chairs

Catesby Tandem

Product Code	Style	Туре	Description	Dimens	sions	Weight Cap.
336/2	Catesby	Tandem	Low Back Two Seater without	Overall	Specific	350 lbs.
			Intermediate Arms	32h x 45w x 26d	sh:18 SW:42	each seat

COM requirement : 4 yds each no repeats.

<u>COM</u>	<u>Grade A</u>	<u>Grade B</u>	<u>Grade C</u>	<u>Grade D</u>	<u>Grade E</u>	<u>Grade F</u>	<u>Grade G</u>	<u>Grade H</u>	<u>Grade I</u>	<u>Grade J</u>	<u>Grade K</u>	<u>Grade L</u>	<u>Grade M</u>	<u>Grade N</u>
\$2,322	\$2,582	\$2,686	\$2,794	\$2,902	\$3,006	\$3,114	\$3,222	\$3,326	\$3,434	\$3,538	\$3,646	\$3,754	\$3,858	\$4,042

Produc	ct Code	St	yle	Ту	ре		Description				Dimensions				
336	6/3	Cate	esby	Tand	dem	Low Bac	k Three Seate	r without		Ove	erall	Spe	ecific	350 lbs.	
		COM requirer	mont : 6 vds o	ach no repeat	•	ln	termediate Arr	ms		32h x 66	sw x 26d	sh:18	SW:63	each seat	
0		COM requirer	nent . 6 yas e	аст по гереат	5.										
COM	<u>Grade A</u>	<u>Grade B</u>	<u>Grade C</u>	Grade D	<u>Grade E</u>	<u>Grade F</u>	<u>Grade G</u>	<u>Grade H</u>	<u>Grade I</u>	<u>Grade J</u>	<u>Grade K</u>	<u>Grade L</u>	<u>Grade M</u>	<u>Grade N</u>	
\$3,020	\$3,410	\$3,566	\$3,728	\$3,890	\$4,046	\$4,208	\$4,370	\$4,526	\$4,688	\$4,844	\$5,006	\$5,168	\$5,324	\$5,600	

Catesby Tandem Options

Arm Cap Options

STANDARD Wood Arm Caps In Ioa Standard Finish - Must Specify Finish	No Upcharge
4336UPA Upholstered Arm Cap	\$211 pair
4336UPA Upholstered Arm Cap - add on	\$106 pair
4336PEA Polyester Arm Cap - Must Specify Color	\$339 pair

Leg Options

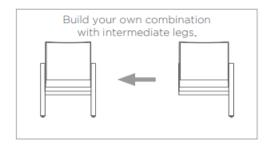
STANDARD Wood legs in IoA standard finish - Must Specify Finish

No Upcharge
4000CWF Custom wood finish per color - NET

\$315

Leg Caps

STANDARD 4" Metal boots in Silver metallic Cardinal GR1342 No Upcharge
4000CPF Custom powder coated finish upcharge per color - NET \$164



*Applies to all tandem chairs

Catesby Tandem

Product	Code	St	yle	Ту	pe		Description				Dime	nsions		Weight Cap.
336-l	HIP	Cate	esby	Tand	dem	Llin	Chair with Bo	ata		Ove	erall	Spe	ecific	– 350 lbs.
		COM require			Chair With Bo	OLS		44h x 24	4w x 26d	sh: 30) SW:21	– 330 lbs.		
<u> </u>	<u>Grade A</u>	Grade B	Grade C	Grade D	Grade E	<u>Grade F</u>	<u>Grade G</u>	<u>Grade H</u>	<u>Grade I</u>	<u>Grade J</u>	<u>Grade K</u>	<u>Grade L</u>	<u>Grade M</u>	<u>Grade N</u>
OI'I														

Catesby Tandem Options

Arm Cap Options

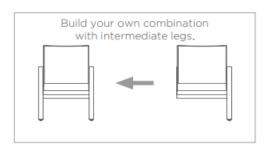
TANDARD Wood Arm Caps In Ioa Standard Finish - Must Specify Finish	No Upcharge
4336UPA Upholstered Arm Cap	\$211 pair
4336UPA Upholstered Arm Cap - add on	\$106 pair
4336PEA Polyester Arm Cap - Must Specify Color	\$339 pair

Leg Options

STANDARD	Wood legs in IoA standard finish - Must Specify Finish	No Upcharge
4000CWF	Custom wood finish per color - NET	\$315

Leg Caps

STANDARD 4" Metal boots in Silver metallic Cardinal GR1342	No Upcharge	
4000CPF Custom powder coated finish upcharge per color - NET	\$164	



*Applies to all tandem chairs

Catesby Bench

Produ	ıct Code	St	yle	Ту	pe		Description				Dime	nsions		Weight Cap.
336	BC2	Cate	esby	Ber	nch	Dono	h - 2 Seater (S	`alid`		Ov	erall	Spe	ecific	350 lbs.
F						Deric	n - 2 Seater (3	solia)		18h x 4	15-3/4w	sh	:18h	each seat
υ []		COM require	ment : 2 yds e	ach no repeat	s.									
<u>COM</u> \$2,628	<u>Grade A</u> \$2,758	Grade B \$2,810	<u>Grade C</u> \$2,864	<u>Grade D</u> \$2,918	Grade E \$2,970	<u>Grade F</u> \$3,024	<u>Grade G</u> \$3,078	<u>Grade H</u> \$3,130	<u>Grade I</u> \$3,184	<u>Grade J</u> \$3,236	<u>Grade K</u> \$3,290	<u>Grade L</u> \$3,344	<u>Grade M</u> \$3,396	<u>Grade N</u> \$3,488
Produ	ıct Code	St	yle	Ту	ре		Description				Dime	nsions		Weight Cap.
336	BC3	Cate	esby	Ber	nch	Dono	h - 3 Seater (S	`alid`		Ov	erall	Spe	350 lbs.	
						Deric	n - 3 Seater (3	solia)		18h >	x 67w	sh:	18h	each seat
пП		COM require	ment : 3 yds e	ach no repeat	s.									
COM \$3,907	<u>Grade A</u> \$4,102	<u>Grade B</u> \$4,180	<u>Grade C</u> \$4,261	<u>Grade D</u> \$4,342	<u>Grade E</u> \$4,420	Grade F \$4,501	<u>Grade G</u> \$4,582	<u>Grade H</u> \$4,660	<u>Grade I</u> \$4,741	<u>Grade J</u> \$4,819	<u>Grade K</u> \$4,900	<u>Grade L</u> \$4,981	<u>Grade M</u> \$5,059	<u>Grade N</u> \$5,197
Catesb	y Bench	Options												
Leg Option	ons													
STANDARD	Wood legs in	IoA standard f	inish - Must Sp	ecify Finish		No Upcharge								
4000CWF	Custom wood	d finish per cold	or - NET			\$315								
Leg Caps	5													
STANDARD	4" Metal boot	s in Silver meta	allic Cardinal G	R1342		No Upcharge								
4000CPF	Custom power	der coated finis	sh upcharge pe	er color - NET		\$164							Bac	k to Index

Oliver Tandem

Product	Code	St	yle	Ту	pe		Description				Dime	nsions		Weight Cap.	
201RC	CR	Oli	ver	Tand	dem	Low E	ack Open Arm	n Chair		Ove	erall	Spe	ecific	350 lbs.	
		COM requirement : 3 yds each no re		ach no repeat	s.	((Single/Starter)		32.5h x 24	4w x 26d	SW:20	0 sh:18	— 330 lbs.	
<u>MC</u>	Grade A	<u>Grade B</u>	Grade C	<u>Grade D</u>	<u>Grade E</u>	<u>Grade F</u>	Grade G	Grade H	<u>Grade I</u>	<u>Grade J</u>	Grade K	<u>Grade L</u>	Grade M	<u>Grade N</u>	
2,211	\$2,406	\$2,484	\$2,565	\$2,646	\$2,724	\$2,805	\$2,886	\$2,964	\$3,045	\$3,123	\$3,204	\$3,285	\$3,363	\$3,501	

Oliver Tandem Options

Arm Cap Options

STANDARD Stainless Steel Arms No Upcharge

4201PEA Polyester Arm Cap - Specify Color (only 200) \$339 pair

4201SSA LG Solid Surface arm caps (only 201) - Artic White or Marta Gray

Contact Customer Service

Leg Options

STANDARD Heavy gauge steel frame - Silver Metallic

4000CPF Custom powdercoat finish upcharge per color - NET

\$164

Oliver Tandem

Product Code	S	tyle	Ту	ре		Description			•	Dime	nsions	•	Weight Cap.
201ACA	0	liver	Tan	dem	L avv. Da al	r Fully Upholste	l Cl i		Ove	erall	Spe	ecific	_ 350 lbs.
	COM require	COM requirement : 3 yds each no repeats.				Cruily Optioiste	ereu Chair		32.5h x 24	4w x 26d	SW: 20	sh:17.5	– 330 lbs.
OM Grad	e A Grade B	<u>Grade C</u>	<u>Grade D</u>	<u>Grade E</u>	<u>Grade F</u>	<u>Grade G</u>	<u>Grade H</u>	<u>Grade I</u>	<u>Grade J</u>	<u>Grade K</u>	<u>Grade L</u>	<u>Grade M</u>	<u>Grade N</u>
285 \$2,4	30 \$2,558	\$2,639	\$2,720	\$2,798	\$2,879	\$2,960	\$3,038	\$3,119	\$3,197	\$3,278	\$3,359	\$3,437	\$3,575

Oliver Tandem Options

Arm Cap Options

STANDARD Stainless Steel Arms No Upcharge

4201PEA Polyester Arm Cap - Specify Color (only 200) \$339 pair

4201SSA LG Solid Surface arm caps (only 201) - Artic White or Marta Gray

Contact Customer Service

Leg Options

STANDARD Heavy gauge steel frame - Silver Metallic No Upcharge
4000CPF Custom powdercoat finish upcharge per color - NET \$164

Oliver Tandem

Product Co	de	Sty	/le	Ty _l	oe		Description				Dimer	nsions		Weight Cap.
201RBR		Oliv	/er	Tand	lem	Bariatric L	ow Back Open	Arm Chair		Ove	erall	Spe	ecific	— 550 lbs.
	(COM requirement : 4 yds each no repeats.					Single/Starter)	·	32.5h x 32w x 26d		SW: 28 sh:17.5		- 550 lbs.
" <u>ОМ</u> <u>G</u>	irade A	Grade B	<u>Grade C</u>	<u>Grade D</u>	<u>Grade E</u>	Grade F	<u>Grade G</u>	<u>Grade H</u>	<u>Grade I</u>	<u>Grade J</u>	<u>Grade K</u>	<u>Grade L</u>	<u>Grade M</u>	<u>Grade N</u>
395 5	\$2,655	\$2,759	\$2,867	\$2,975	\$3,079	\$3,187	\$3,295	\$3,399	\$3,507	\$3,611	\$3,719	\$3,827	\$3,931	\$4,115

Oliver Tandem Options

Arm Cap Options

STANDARD Stainless Steel Arms No Upcharge

4201PEA Polyester Arm Cap - Specify Color (only 200) \$339 pair

4201SSA LG Solid Surface arm caps (only 201) - Artic White or Marta Gray Contact Customer Service

Leg Options

STANDARD Heavy gauge steel frame - Silver Metallic

4000CPF Custom powdercoat finish upcharge per color - NET

\$164

Oliver Tandem

Product Code	S	tyle	Ту	pe	•	Description			•	Dime	nsions	•	Weight Cap.
201ABA	0	liver	Tan	dem	Bariatric Lo	w Back Fully U	Jpholstered		Ove	erall	Spe	ecific	_ 550 lbs.
	COM require	ement : 5 yds e	ach no repeat	s.		Chair			32.5h x 32	2w x 26d	SW: 28	sh:17.5	330 153.
OM Grad	e A Grade B	<u>Grade C</u>	<u>Grade D</u>	<u>Grade E</u>	<u>Grade F</u>	<u>Grade G</u>	<u>Grade H</u>	<u>Grade I</u>	<u>Grade J</u>	<u>Grade K</u>	<u>Grade L</u>	<u>Grade M</u>	<u>Grade N</u>
,413 \$2,7	8 \$2,868	\$3,003	\$3,138	\$3,268	\$3,403	\$3,538	\$3,668	\$3,803	\$3,933	\$4,068	\$4,203	\$4,333	\$4,563

Oliver Tandem Options

Arm Cap Options

STANDARD Stainless Steel Arms No Upcharge

4201PEA Polyester Arm Cap - Specify Color (only 200) \$339 pair

4201SSA LG Solid Surface arm caps (only 201) - Artic White or Marta Gray

Contact Customer Service

Leg Options

STANDARD Heavy gauge steel frame - Silver Metallic No Upcharge
4000CPF Custom powdercoat finish upcharge per color - NET \$164

Oliver Tandem

Product Code	Style	Type	Description	Dimer	nsions	Weight Cap.
201RCCR	Oliver	Tandem	Two Seat Low Back Open Arm Chair (No	Overall	Specific	350 lbs.
	COM requirement : 5 yds ea	ach no repeats.	Int Arm)	32.5h x 46w x 26d	SW: 42 sh:17.5	each seat

Produc	t Code	Sty	/le	Ту	ре		Description				Dimer	sions		Weight Cap.
\$3,511	\$3,836	\$3,966	\$4,101	\$4,236	\$4,366	\$4,501	\$4,636	\$4,766	\$4,901	\$5,031	\$5,166	\$5,301	\$5,431	\$5,661
<u>COM</u>	<u>Grade A</u>	<u>Grade B</u>	<u>Grade C</u>	<u>Grade D</u>	<u>Grade E</u>	<u>Grade F</u>	<u>Grade G</u>	<u>Grade H</u>	<u>Grade I</u>	<u>Grade J</u>	<u>Grade K</u>	<u>Grade L</u>	<u>Grade M</u>	<u>Grade N</u>

201RCRCR Oliver Tandem Two Seat Low Back Open Arm Chair Overall Specific 350 lbs.

COM requirement: 5 yds each no repeats. (with Int Arm) 32.5h x 46w x 26d SW: 20 sh:17.5 each seat

<u>COM</u>	<u>Grade A</u>	<u>Grade B</u>	<u>Grade C</u>	<u>Grade D</u>	<u>Grade E</u>	<u>Grade F</u>	<u>Grade G</u>	<u>Grade H</u>	<u>Grade I</u>	<u>Grade J</u>	<u>Grade K</u>	<u>Grade L</u>	<u>Grade M</u>	<u>Grade N</u>
\$3,828	\$4,153	\$4,283	\$4,418	\$4,553	\$4,683	\$4,818	\$4,953	\$5,083	\$5,218	\$5,348	\$5,483	\$5,618	\$5,748	\$5,978

Oliver Tandem Options

Arm Cap Options

STANDARD Stainless Steel Arms No Upcharge

4201PEA Polyester Arm Cap - Specify Color (only 200) \$339 pair

4201SSA LG Solid Surface arm caps (only 201) - Artic White or Marta Gray

Contact Customer Service

Leg Options

STANDARD Heavy gauge steel frame - Silver Metallic No Upcharge
4000CPF Custom powdercoat finish upcharge per color - NET \$164

Oliver Tandem

Produc	ct Code	St	yle	Τ <u>ν</u>	/pe		Description				Dime	nsions		Weight Cap.
201A	CCA	Oli	ver	Tan	dem	Two Seat L	ow Back Fully	Upholstered		Ov	erall	Spe	ecific	350 lbs.
		COM require	ment : 6 yds e	each no repeat	ts.	C	hair (No Int Arı	m)		32.5h x 44	6w x 26d	SW: 42	sh:17.5	each seat
COM	<u>Grade A</u>	<u>Grade B</u>	<u>Grade C</u>	<u>Grade D</u>	<u>Grade E</u>	<u>Grade F</u>	<u>Grade G</u>	<u>Grade H</u>	<u>Grade I</u>	<u>Grade J</u>	<u>Grade K</u>	<u>Grade L</u>	<u>Grade M</u>	<u>Grade N</u>
\$3,431	\$3,821	\$3,977	\$4,139	\$4,301	\$4,457	\$4,619	\$4,781	\$4,937	\$5,099	\$5,255	\$5,417	\$5,579	\$5,735	\$6,011
Produc	ct Code	St	yle	Τζ	/pe		Description				Dime	nsions		Weight Cap.
201A	CACA	Oli	ver	Tan	dem	Two Seat L	ow Back Fully	Upholstered		Ov	erall	Spe	ecific	350 lbs.
		COM require	ment : 6 vds e	ach no reneat	ts	Ch	air (with Int Ar	rm)	а	32.5h x 4	6w x 26d	SW: 20	sh:17.5	each seat

COM <u>Grade B</u> Grade F Grade A Grade C Grade D <u>Grade E</u> Grade G Grade H <u>Grade I</u> Grade J Grade K <u>Grade L</u> <u>Grade M</u> Grade N \$3,755 \$4,145 \$4,301 \$4,463 \$4,625 \$4,781 \$4,943 \$5,105 \$5,261 \$5,423 \$5,741 \$5,903 \$6,059 \$5,579 \$6,335

Oliver Tandem Options

Arm Cap Options

STANDARD Stainless Steel Arms

No Upcharge

4201PEA Polyester Arm Cap - Specify Color (only 200)

\$339 pair

\$164

4201SSA LG Solid Surface arm caps (only 201) - Artic White or Marta Gray

COM requirement: 6 yds each no repeats.

Contact Customer Service

Leg Options

STANDARD Heavy gauge steel frame - Silver Metallic 4000CPF Custom powdercoat finish upcharge per color - NET No Upcharge

Oliver Tandem

Produ	ct Code	St	yle	Ту	pe		Description				Dime	nsions		Weight Cap.
201R	CCCR	Oli	ver	Tand	dem	Three Seat	Low Back Ope	n Arm Chair		Ov	erall	Spe	ecific	350 lbs.
		COM requirer	ment : 8 yds e	each no repeat	s.		(No Int Arm)			32.5h x 6	Ow x 26d	SW: 56	sh:17.5	each seat
COM	<u>Grade A</u>	<u>Grade B</u>	<u>Grade C</u>	<u>Grade D</u>	<u>Grade E</u>	<u>Grade F</u>	<u>Grade G</u>	<u>Grade H</u>	<u>Grade I</u>	<u>Grade J</u>	<u>Grade K</u>	<u>Grade L</u>	<u>Grade M</u>	<u>Grade N</u>
\$5,153	\$5,673	\$5,881	\$6,097	\$6,313	\$6,521	\$6,737	\$6,953	\$7,161	\$7,377	\$7,585	\$7,801	\$8,017	\$8,225	\$8,593
Produ	ct Code	St	yle	Ту	pe		Description				Dime	nsions		Weight Cap.
201RCI	RCRCR	Oli	ver	Tand	dem	Three Seat	Low Back Ope	n Arm Chair		Ov	erall	Spe	ecific	350 lbs.
		COM require	ment : 8 yds e	each no repeat	s.		(with Int Arm)			32.5h x 60	Ow x 26d	SW: 20	sh:17.5	each seat

Grade G

\$7,005

<u>Grade H</u>

\$7,213

<u>Grade I</u>

\$7,429

<u>Grade J</u>

\$7,637

Grade K

\$7,853

<u>Grade L</u>

\$8,069

<u>Grade M</u>

\$8,277

Oliver Tandem Options

Grade A

\$5,725

Arm Cap Options

COM

\$5,205

STANDARD Stainless Steel Arms

No Upcharge

Grade F

\$6,789

4201PEA Polyester Arm Cap - Specify Color (only 200)

<u>Grade B</u>

\$5,933

\$339 pair

\$164

4201SSA LG Solid Surface arm caps (only 201) - Artic White or Marta Gray

Contact Customer Service

Leg Options

STANDARD Heavy gauge steel frame - Silver Metallic

No Upcharge

4000CPF Custom powdercoat finish upcharge per color - NET

Grade C

\$6,149

Grade D

\$6,365

<u>Grade E</u>

\$6,573

Back to Index

Grade N

\$8,645

Oliver Tandem

Product Code Style Туре Description Dimensions Weight Cap. 201ACCCA Oliver Tandem Overall Three Seat Low Back Fully Upholstered Specific 350 lbs. Chair (No Int Arm) each seat COM requirement: 9 yds each no repeats. 32.5h x 60w x 26d SW: 56 sh:17.5

COM Grade F Grade B Grade C Grade D Grade E Grade G Grade H <u>Grade I</u> <u>Grade J</u> Grade L Grade M Grade N Grade A <u>Grade K</u> \$4,792 \$5.377 \$5,611 \$5.854 \$6,097 \$6,331 \$6,574 \$6,817 \$7,051 \$7,294 \$7,528 \$7,771 \$8,014 \$8.248 \$8,662

Product Code Style Туре Description Dimensions Weight Cap. 201ACACACA Oliver Tandem Three Seat Low Back Fully Upholstered Overall 350 lbs. Specific Chair (with Int Arm) each seat COM requirement: 9 yds each no repeats. 32.5h x 60w x 26d SW: 20 sh:17.5

COM Grade A Grade B Grade C Grade D Grade E <u>Grade F</u> Grade G Grade H <u>Grade I</u> <u>Grade J</u> Grade K <u>Grade L</u> Grade M <u>Grade N</u> \$5,117 \$5,702 \$5,936 \$6,179 \$6,422 \$6,656 \$6,899 \$7,142 \$7,376 \$7,619 \$7,853 \$8,096 \$8,339 \$8,573 \$8,987

Oliver Tandem Options

Arm Cap Options

STANDARD Stainless Steel Arms No Upcharge

4201PEA Polyester Arm Cap - Specify Color (only 200) \$339 pair

4201SSA LG Solid Surface arm caps (only 201) - Artic White or Marta Gray Contact Customer Service

Leg Options

STANDARD Heavy gauge steel frame - Silver Metallic No Upcharge
4000CPF Custom powdercoat finish upcharge per color - NET \$164

Oliver Tandem

Produ	ct Code	St	yle	Ту	pe		Description				Dime	nsions		Weight Cap.
201AC	AOACA	Oli	ver	Tand	dem	Fully Haladat	arad Chair Ot	taman Chair		Ove	erall	Spe	ecific	350 lbs.
		COM require	ment : 9 yds e	ach no repeat	S.	Fully Opnoist	ered Chair - Ot	toman - Chair		32.5h x 60	Ow x 26d	SW: 20	sh:17.5	each seat
COM \$5,504	Grade A \$6,089	<u>Grade B</u> \$6,323	<u>Grade C</u> \$6,566	<u>Grade D</u> \$6,809	<u>Grade E</u> \$7,043	<u>Grade F</u> \$7,286	<u>Grade G</u> \$7,529	<u>Grade H</u> \$7,763	<u>Grade I</u> \$8,006	<u>Grade J</u> \$8,240	<u>Grade K</u> \$8,483	<u>Grade L</u> \$8,726	<u>Grade M</u> \$8,960	<u>Grade N</u> \$9,374
Produ	ct Code	St	yle	Ту	ре		Description				Dime	nsions		Weight Cap.
2010	000	Oli	ver	Ber	nch		60 wide Bencl	h		Ove	erall	Spe	ecific	350 lbs.
						'	oo wide belici	11		101 00	00.1	0111 00		each sea



COM requirement: 4 yds each no repeats.

18h x 60w x 26d SW: 60 sh:17.5 each seat



COM Grade A \$3,176 \$3,436

Grade B \$3,540

Grade C \$3,648

Grade D \$3,756

<u>Grade E</u> \$3,860

<u>Grade F</u> \$3,968

Grade G \$4,076

Tandem Side Table

Grade H <u>Grade I</u> \$4,180 \$4,288

<u>Grade J</u> \$4,392

Grade K \$4,500

17.5 h x 21.5 w x 21.5 d

<u>Grade L</u> \$4,608

Specific

N/A

Dimensions

Grade M \$4,712

Grade N \$4,896 Weight Cap.

N/A

Product Code Style Туре Description 201-t Oliver Table Overall



List Price

Contact Customer Service

Oliver Tandem Options

Arm Cap Options

STANDARD Stainless Steel Arms

No Upcharge

4201PEA Polyester Arm Cap - Specify Color (only 200)

\$339 pair

4201SSA LG Solid Surface arm caps (only 201) - Artic White or Marta Gray

Contact Customer Service

Leg Options

STANDARD Heavy gauge steel frame - Silver Metallic

No Upcharge

4000CPF Custom powdercoat finish upcharge per color - NET

\$164

Table Options

LAMINATE STANDARD: standard IOA laminates

No Charge

4000CLC Custom Wilsonart laminate upcharge per color - NET

\$324

SOLID SURFACE STANDARD: Arctic White

Contact Customer Service

4000CSC Custom LG Solid Surface upcharge per color - NET

Contact Customer Service

Paola Tandem

Produ	uct Code	St	yle	Ту	ре		Description				Dime	nsions		Weight Cap.
3	303	Pa	ola	Tand	dem	I ow F	Back Open Arm	n Chair		Ove	erall	Spe	cific	– 350 lbs.
		COM requirer	ment : 2 yds e	ach no repeat	S.					32h x 24	w x 23.5d	Seat: 18	h x 20w	
<u>COM</u>	<u>Grade A</u>	<u>Grade B</u>	<u>Grade C</u>	<u>Grade D</u>	<u>Grade E</u>	<u>Grade F</u>	<u>Grade G</u>	<u>Grade H</u>	<u>Grade I</u>	<u>Grade J</u>	<u>Grade K</u>	<u>Grade L</u>	<u>Grade M</u>	<u>Grade N</u>
\$1,386	\$1,516	\$1,568	\$1,622	\$1,676	\$1,728	\$1,782	\$1,836	\$1,888	\$1,942	\$1,994	\$2,048	\$2,102	\$2,154	\$2,246
Produ	uct Code	St	yle	Ту	pe		Description				Dime	nsions		Weight Cap.
	uct Code 03A		yle ola		r pe dem	Low Back Or	·	Add On Chair		Ove	Dime erall		cific	
		Pa	ola		dem	Low Back Or	Description Den Arm Chair	Add-On Chair		Ove 32h x 20v	erall	Spe	cific h x 20w	Weight Cap. 350 lbs.
		Pa	ola	Tand	dem	Low Back Or	·	Add-On Chair Grade H	Grade I		erall	Spe		

Paola Tandem Options

Arm Cap Options

STANDARD Wood arm caps - Must specify Finish

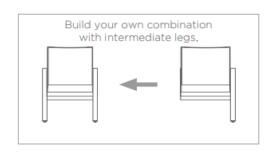
No Upcharge

4303PEA Polyester Arm Caps - Must specify IOA standard color

\$339 pair

Base Options

STANDARD Heavy gauge steel frame - Silver Metallic No Upcharge
4000CPF Custom powdercoat finish upcharge per color - NET \$164



*Applies to all tandem chairs

Paola Tandem

Produc	ct Code	St	yle	Ту	pe		Description				Dime	nsions		Weight Cap.
303-	-650	Pa	ola	Tan	dem			A CI :		Ove	erall	Spe	ecific	CEO II
		COM requirer	ment : 3 yds e	ach no repeat	s.	LOW Back	Bariatric Open	Arm Chair		32h x 32v	w x 23.5d	Seat: 18	8h x 28w	– 650 lbs.
COM	<u>Grade A</u>	Grade B	<u>Grade C</u>	<u>Grade D</u>	<u>Grade E</u>	<u>Grade F</u>	<u>Grade G</u>	<u>Grade H</u>	<u>Grade I</u>	<u>Grade J</u>	<u>Grade K</u>	<u>Grade L</u>	<u>Grade M</u>	Grade N
\$1,558	\$1,753	\$1,831	\$1,912	\$1,993	\$2,071	\$2,152	\$2,233	\$2,311	\$2,392	\$2,470	\$2,551	\$2,632	\$2,710	\$2,848
Produc	ct Code	St	yle	Ту	ре		Description				Dime	nsions		Weight Cap.
303-6	650A	Pa	ola	Tan	dem	Low Back	Open Arm Ch	air Add-On		Ove	erall	Spe	ecific	– 650 lbs.
		COM requirer	ment : 3 yds e	ach no repeat	s.		Bariatric Chair			32h x 30	w x 23.5d	Seat: 18	8h x 28w	– 650 lbs.
COM	<u>Grade A</u>	<u>Grade B</u>	<u>Grade C</u>	<u>Grade D</u>	<u>Grade E</u>	<u>Grade F</u>	<u>Grade G</u>	<u>Grade H</u>	<u>Grade I</u>	<u>Grade J</u>	<u>Grade K</u>	<u>Grade L</u>	<u>Grade M</u>	<u>Grade N</u>
\$1,393	\$1,588	\$1,666	\$1,747	\$1,828	\$1,906	\$1,987	\$2,068	\$2,146	\$2,227	\$2,305	\$2,386	\$2,467	\$2,545	\$2,683

Paola Tandem Options

Arm Cap Options

STANDARD Wood arm caps - Must specify Finish

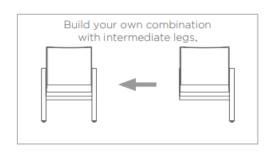
No Upcharge

4303PEA Polyester Arm Caps - Must specify IOA standard color

\$339 pair

Base Options

STANDARD Heavy gauge steel frame - Silver Metallic No Upcharge
4000CPF Custom powdercoat finish upcharge per color - NET \$164



*Applies to all tandem chairs

Paola Tandem

Product Code Style Туре Description Dimensions Weight Cap. 303/2 Paola Tandem Overall Two Seater Open Arm Chair Without Specific 350 lbs. Intermediate Open Arm each seat 32h x 46w x 23.5d Seat: 18h x 40w COM requirement: 3 yds each no repeats. COM Grade F Grade A Grade B Grade C Grade D Grade E Grade G Grade H <u>Grade I</u> <u>Grade J</u> Grade K Grade L Grade M Grade N \$2,221 \$2.416 \$2,494 \$2.575 \$2.656 \$2.734 \$2.815 \$2.896 \$2.974 \$3.055 \$3.133 \$3.214 \$3.295 \$3,373 \$3,511

Product Code Style Туре Description Dimensions Weight Cap. Tandem 303/3 Paola Overall Specific 350 lbs. Three Seater Open Arm Chair Without Intermediate Open Arms each seat Seat: 18h x 60w COM requirement: 5 yds each no repeats. 32h x 68w x 23.5d

COM Grade A Grade B Grade C Grade D Grade E <u>Grade F</u> Grade G Grade H <u>Grade I</u> Grade J Grade K <u>Grade L</u> Grade M <u>Grade N</u> \$3,293 \$3,618 \$3,748 \$3,883 \$4,018 \$4,148 \$4,283 \$4,418 \$4,548 \$4,683 \$4,813 \$4,948 \$5,083 \$5,213 \$5,443

Paola Tandem Options

Arm Cap Options

STANDARD Wood arm caps - Must specify Finish

No Upcharge

4303PEA Polyester Arm Caps - Must specify IOA standard color

\$339 pair

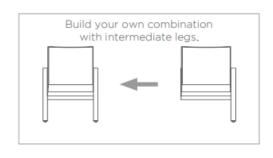
Base Options

STANDARD Heavy gauge steel frame - Silver Metallic

No Upcharge

4000CPF Custom powdercoat finish upcharge per color - NET

\$164



*Applies to all tandem chairs

Paola Tandem

Produ	ıct Code	St	yle	Ту	pe		Description				Dime	nsions		Weight Cap.
30	3НВ	Pa	ola	Tan	dem	High Back	Open Arm Cha	air (Single /		Ove	erall	Spe	ecific	– 350 lbs.
		COM require	ment : 2 yds e	ach no repeat	s.		Starter)			39h x 24v	v x 23.5d	Seat: 18	8h x 20w	– 330 lbs.
COM	<u>Grade A</u>	Grade B	<u>Grade C</u>	<u>Grade D</u>	<u>Grade E</u>	<u>Grade F</u>	<u>Grade G</u>	<u>Grade H</u>	<u>Grade I</u>	<u>Grade J</u>	<u>Grade K</u>	<u>Grade L</u>	<u>Grade M</u>	<u>Grade N</u>
\$1,650	\$1,780	\$1,832	\$1,886	\$1,940	\$1,992	\$2,046	\$2,100	\$2,152	\$2,206	\$2,258	\$2,312	\$2,366	\$2,418	\$2,510
Produ	ıct Code	St	yle	Ту	ре		Description				Dime	nsions		Weight Cap.
303	ЗНВА	Pa	ola	Tan	dem	High Back C	hair Open Arn	n Chair - Add		Ove	erall	Spe	ecific	– 350 lbs.
		COM require	ment : 2 yds e	ach no repeat	s.		On			39h x 22	w x 23.5d	Seat: 18	8h x 20w	– 330 lbs.
<u>COM</u>	<u>Grade A</u>	<u>Grade B</u>	<u>Grade C</u>	<u>Grade D</u>	<u>Grade E</u>	<u>Grade F</u>	<u>Grade G</u>	<u>Grade H</u>	<u>Grade I</u>	<u>Grade J</u>	<u>Grade K</u>	<u>Grade L</u>	<u>Grade M</u>	<u>Grade N</u>
\$1,325	\$1.455	\$1.507	\$1.561	\$1.615	\$1.667	\$1.721	\$1,775	\$1.827	\$1,881	\$1.933	\$1.987	\$2.041	\$2.093	\$2.185

Paola Tandem Options

Arm Cap Options

STANDARD Wood arm caps - Must specify Finish

No Upcharge

4303PEA Polyester Arm Caps - Must specify IOA standard color

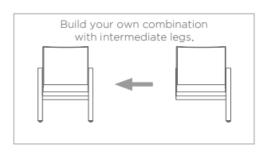
\$339 pair

Base Options

STANDARD Heavy gauge steel frame - Silver Metallic

No Upcharge
4000CPF Custom powdercoat finish upcharge per color - NET

\$164



*Applies to all tandem chairs

Paola Tandem

Produ	ıct Code	St	yle	Ту	pe		Description				Dime	nsions		Weight Cap.
303H	IB-650	Pa	ola	Tand	dem	High Back	Bariatric Oper	Arm Chair		Ove	erall	Spe	cific	– 650 lbs.
		COM requirer	ment : 3 yds e	ach no repeat	s.	High Back	ванатне Орен	TATITI CITALI		39h x 32.5	w x 23.5d	Seat: 18	h x 28w	– 030 lbs.
<u>COM</u>	<u>Grade A</u>	<u>Grade B</u>	<u>Grade C</u>	<u>Grade D</u>	<u>Grade E</u>	<u>Grade F</u>	<u>Grade G</u>	<u>Grade H</u>	<u>Grade I</u>	<u>Grade J</u>	<u>Grade K</u>	<u>Grade L</u>	<u>Grade M</u>	<u>Grade N</u>
\$1,906	\$2,101	\$2,179	\$2,260	\$2,341	\$2,419	\$2,500	\$2,581	\$2,659	\$2,740	\$2,818	\$2,899	\$2,980	\$3,058	\$3,196
Produ	ıct Code	St	yle	Ту	pe		Description				Dime	nsions		Weight Cap.
707115														
303HE	B-650A	Pa	ola	Tand	dem	High Back Ba	riatric Open A	rm Chair Add-		Ove	erall	Spe	cific	GEO Iba
303HE	B-650A			Tand		High Back Ba	riatric Open A On	rm Chair Add-			erall w x 23.5d		h x 28w	– 650 lbs.

Paola Tandem Options

Arm Cap Options

STANDARD Wood arm caps - Must specify Finish

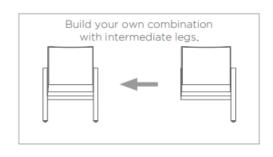
No Upcharge

4303PEA Polyester Arm Caps - Must specify IOA standard color

\$339 pair

Base Options

STANDARD Heavy gauge steel frame - Silver Metallic No Upcharge
4000CPF Custom powdercoat finish upcharge per color - NET \$164



*Applies to all tandem chairs

Paola Tandem

Produ	uct Code	St	yle	Ту	rpe		Description				Dime	nsions		Weight Cap.
303	SHB/2	Pa	ola	Tand	dem	High Back T	wo Seater Ope	en Arm Chair		Ove	erall	Spe	ecific	350 lbs.
		COM require	ment : 3 yds e	ach no repeat	cs.	with Out	Intermediate C	Open Arms		39h x 46	w x 23.5d	Seat: 18	h x 40w	each seat
COM	<u>Grade A</u>	Grade B	<u>Grade C</u>	<u>Grade D</u>	<u>Grade E</u>	Grade F	Grade G	<u>Grade H</u>	<u>Grade I</u>	<u>Grade J</u>	<u>Grade K</u>	<u>Grade L</u>	<u>Grade M</u>	<u>Grade N</u>
\$2,310	\$2,505	\$2,583	\$2,664	\$2,745	\$2,823	\$2,904	\$2,985	\$3,063	\$3,144	\$3,222	\$3,303	\$3,384	\$3,462	\$3,600
Produ	uct Code	St	yle	Ту	'pe		Description				Dime	nsions		Weight Cap.
	uct Code SHB/3		yle ola	•	r pe dem	High Back T	Description hree Seat Ope	en Arm Chair		Ove			ecific	Weight Cap. 350 lbs.
		Pa	ola	•	dem		•					Spe	ecific th x 60w	
		Pa	ola	Tand	dem		hree Seat Ope		Grade I		erall	Spe		350 lbs.

Paola Tandem Options

Arm Cap Options

STANDARD Wood arm caps - Must specify Finish

No Upcharge

4303PEA Polyester Arm Caps - Must specify IOA standard color

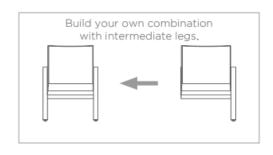
\$339 pair

Base Options

STANDARD Heavy gauge steel frame - Silver Metallic

No Upcharge
4000CPF Custom powdercoat finish upcharge per color - NET

\$164



*Applies to all tandem chairs

Paola Tandem

Product Code		Style		Type		Description				Dimensions				Weight Cap.
303BC		Paola		Tandem		Single Ottoman/Bench				Overall		Specific		– 350 lbs.
		COM requirement : 1 yds ea		ach no repeats.		Single Ottomany Bench			18h x 24w x 23.5d		N/A			
<u>COM</u>	<u>Grade A</u>	<u>Grade B</u>	<u>Grade C</u>	<u>Grade D</u>	<u>Grade E</u>	<u>Grade F</u>	<u>Grade G</u>	<u>Grade H</u>	<u>Grade I</u>	<u>Grade J</u>	<u>Grade K</u>	<u>Grade L</u>	<u>Grade M</u>	<u>Grade N</u>
\$1,035	\$1,100	\$1,126	\$1,153	\$1,180	\$1,206	\$1,233	\$1,260	\$1,286	\$1,313	\$1,339	\$1,366	\$1,393	\$1,419	\$1,465
Product Code		Style		Type		Description				Dimensions				Weight Cap.
30.	303BC2		Paola		Tandem		Two Seat Bench			Overall		Specific		350 lbs.
		COM require	ment : 2 yds e	ach no repeats.		Two Scat Bellet				18h x 48w x 23.5d		N/A		each seat
<u>COM</u> \$1,348	<u>Grade A</u> \$1,478	<u>Grade B</u> \$1,530	<u>Grade C</u> \$1,584	<u>Grade D</u> \$1,638	<u>Grade E</u> \$1,690	<u>Grade F</u> \$1,744	<u>Grade G</u> \$1,798	Grade H \$1,850	<u>Grade I</u> \$1,904	<u>Grade J</u> \$1,956	Grade K \$2,010	<u>Grade L</u> \$2,064	Grade M \$2,116	<u>Grade N</u> \$2,208
Product Code		Style		Туре		Description				Dimensions			Weight Cap.	
303BC3		Paola		Tandem		Three Seat Bench				Overall 18h x 72w x 23.5d		Specific		350 lbs. each seat
		COM requirement : 3 yds e		ach no repeats.								N/A		
<u>COM</u> \$1,850	Grade A \$2,045	<u>Grade B</u> \$2,123	<u>Grade C</u> \$2,204	<u>Grade D</u> \$2,285	<u>Grade E</u> \$2,363	<u>Grade F</u> \$2,444	Grade G \$2,525	Grade H \$2,603	<u>Grade I</u> \$2,684	<u>Grade J</u> \$2,762	<u>Grade K</u> \$2,843	<u>Grade L</u> \$2,924	<u>Grade M</u> \$3,002	<u>Grade N</u> \$3,140
Paola Ta Base Op	andem O tions	ptions												
	STANDARD Heavy gauge steel frame - Silver Metallic					No Upcharge								

I ANDARD Heavy gauge steel frame - Silver Metallic

No Upcharg

4000CPF Custom powdercoat finish upcharge per color - NET

\$164

Paola Tandem

Produ	ct Code	St	yle	Ту	pe		Description				Dime	nsions		Weight Cap.
303-6	650BC	Pa	ola	Tand	dem	Pariate	ic Single Seat	Ponch		Ove	erall	Spe	cific	– 650 lbs.
		COM requirer	ment : 1 yds ea	ach no repeats	5.	Dariati	ic siligle seat	Delicii		18h x 241	w x 23.5d	N	/A	– 030 lbs.
COM	Grade A	<u>Grade B</u>	<u>Grade C</u>	<u>Grade D</u>	<u>Grade E</u>	<u>Grade F</u>	<u>Grade G</u>	<u>Grade H</u>	<u>Grade I</u>	<u>Grade J</u>	<u>Grade K</u>	<u>Grade L</u>	Grade M	<u>Grade N</u>
\$1,218	\$1,283	\$1,309	\$1,336	\$1,363	\$1,389	\$1,416	\$1,443	\$1,469	\$1,496	\$1,522	\$1,549	\$1,576	\$1,602	\$1,648
	ıct Code		yle	Ту	•		Description				Dime	nsions		Weight Cap.
303-6	550BC2	Pa	ola	Tand	dem	Bari	atric 2-Seat Be	anch		Ove	erall	Spe	cific	– 650 lbs.
		COM requirer	ment : 2 yds e	ach no repeat	S.					18h x 48	w x 23.5d	N	/A	
<u>COM</u>	<u>Grade A</u>	<u>Grade B</u>	<u>Grade C</u>	<u>Grade D</u>	<u>Grade E</u>	<u>Grade F</u>	<u>Grade G</u>	<u>Grade H</u>	<u>Grade I</u>	<u>Grade J</u>	<u>Grade K</u>	<u>Grade L</u>	<u>Grade M</u>	<u>Grade N</u>
\$1,462	\$1,592	\$1,644	\$1,698	\$1,752	\$1,804	\$1,858	\$1,912	\$1,964	\$2,018	\$2,070	\$2,124	\$2,178	\$2,230	\$2,322
Produ	ıct Code	St	yle	Ту	pe		Description				Dime	nsions		Weight Cap.
303-6	50BC3	Pa	ola	Tand	dem	D-wi	-t: - 7 Ct D			Ove	erall	Spe	cific	CEO II
		COM requirer	ment : 3 yds e	ach no repeat	s.	Bari	atric 3-Seat Be	encn		18h x 72v	w x 23.5d	N	/A	– 650 lbs.
<u>COM</u> \$2,092	Grade A \$2,287	Grade B \$2,365	<u>Grade C</u> \$2,446	<u>Grade D</u> \$2,527	Grade E \$2,605	<u>Grade F</u> \$2,686	Grade G \$2,767	Grade H \$2,845	<u>Grade I</u> \$2,926	<u>Grade J</u> \$3,004	<u>Grade K</u> \$3,085	<u>Grade L</u> \$3,166	<u>Grade M</u> \$3,244	<u>Grade N</u> \$3,382
Paola Ta	andem O	ptions												
Base Opt	ions													
STANDARD	Heavy gauge	e steel frame - S	ilver Metallic			No Upcharge								

STANDARD Heavy gauge steel frame - Silver Metallic

4000CPF Custom powdercoat finish upcharge per color - NET

No Upcharg

\$164



Recliners

Annina Recliner

Produ	uct Code	St	yle	Ту	pe		Description				Dime	nsions		Weight Cap.
40)8-17	Anı	nina	Rec	liner	Failsafe Recli	ner with Self-	Rising Footrest		Ov	erall	Spe	ecific	750 lbs
		COM require	ment : 7 yds e	ach no repeat	s.		on Wood Leg	gs		29w x 33/	/61d x 42h	sh: 18	SW: 22	– 350 lbs.
COM	<u>Grade A</u>	<u>Grade B</u>	<u>Grade C</u>	<u>Grade D</u>	<u>Grade E</u>	<u>Grade F</u>	<u>Grade G</u>	<u>Grade H</u>	<u>Grade I</u>	<u>Grade J</u>	<u>Grade K</u>	<u>Grade L</u>	<u>Grade M</u>	<u>Grade N</u>
\$5,311	\$5,766	\$5,948	\$6,137	\$6,326	\$6,508	\$6,697	\$6,886	\$7,068	\$7,257	\$7,439	\$7,628	\$7,817	\$7,999	\$8,321
	uct Code	St	yle	Ту	pe		Description				Dime	nsions		Weight Cap.
408	-64ng	Anı	nina	Rec	liner	Reclir	ner with Caste	er Base		Ov	erall	Spe	ecific	– 350 lbs.
		COM require	ment : 7 yds e	ach no repeat	s.					29w x 34,	/39d x 40h	sh: 18	SW: 22	
<u>COM</u> \$4,020	<u>Grade A</u> \$4,475	<u>Grade B</u> \$4,657	<u>Grade C</u> \$4,846	Grade D \$5,035	Grade E \$5,217	<u>Grade F</u> \$5,406	<u>Grade G</u> \$5,595	<u>Grade H</u> \$5,777	<u>Grade I</u> \$5,966	<u>Grade J</u> \$6,148	Grade K \$6,337	<u>Grade L</u> \$6,526	<u>Grade M</u> \$6,708	<u>Grade N</u> \$7,030
Annina I	Recliner (Options												
Arm Cap	Options							Casters C	ptions					
STANDARD) Upholstered	Arm Caps				No Upcharge		STANDARD	2 front fixed o	casters and 2 s	wivel locking r	ear casters	No Upcharg	е
STANDARD) Wood Arm C	Caps In Ioa Stan	dard Finish - S	pecify Finish C	olor	No Upcharge		4611cls-3	11 style mech	not PR with 3	5" cl		\$1,51	7
4408PEA	Polyester Arı	m Caps - Specif	y Color			\$339	pair							
4408PSS	Solid Surface	Arm Caps - Ar	tic White Or G	rey (New Style	e) Con	tact Customer S	Service	Leg Optio	ns - only on 4	08-17 models				
								STANDARD	Wood legs -	IOA standard f	finishes - Spec	ify Color	No Upcharg	e
Footrest	Lever Option	ons						4408AL	Aluminum leg	JS			\$31	5
STANDARD	Steel Footres	st Lever - Stanc	lard IOA Finish	(Standard Lev	ver)	No Upcharge								
4000PFL	Polyester lev	er standard col	or			\$246								
4000PFL	Polyester lev	er custom colo	r			\$410	'							

Annina Recliner

4000PFL Polyester lever custom color

Produ	uct Code	St	tyle	Ту	pe		Description				Dime	nsions		Weight Cap.
408-17-	-P4-500	Anı	nina	Recl	iner	Multi-Lock	Recliner with	n Self-Rising		Ov	erall	Spe	ecific	- 550 lbs.
		COM require	ment : 7 yds e	ach no repeat	s.	Footrest	on Casters, P	lus 4 width		33w x 33/	/61d x 42h	sh: 18	SW: 26	- 550 lds.
<u>COM</u>	<u>Grade A</u>	<u>Grade B</u>	<u>Grade C</u>	<u>Grade D</u>	<u>Grade E</u>	<u>Grade F</u>	<u>Grade G</u>	<u>Grade H</u>	<u>Grade I</u>	<u>Grade J</u>	<u>Grade K</u>	<u>Grade L</u>	<u>Grade M</u>	<u>Grade N</u>
\$5,624	\$6,079	\$6,261	\$6,450	\$6,639	\$6,821	\$7,010	\$7,199	\$7,381	\$7,570	\$7,752	\$7,941	\$8,130	\$8,312	\$8,634
Annina F	Recliner (Options												
Arm Cap	Options						1	Casters O	ptions					
STANDARD	Upholstered .	Arm Caps				No Upcharge		STANDARD	2 front fixed	casters and 2 s	wivel locking r	ear casters	No Upcharge	
STANDARD) Wood Arm C	aps In Ioa Stan	ıdard Finish - S	pecify Finish C	olor	No Upcharge			More Caster o	options availble	9			
4408PEA	Polyester Arr	n Caps - Specif	fy Color			\$339	pair							
4408PSS	Solid Surface	Arm Caps - Ar	rtic White Or G	rey (New Style	e) Conta	act Customer S	ervice	Leg Optio	ONS - only on 4	108-17 models				
								STANDARD	Wood legs -	IOA standard 1	inishes - Spec	ify Color	No Upcharge	
Footrest	Lever Option	ns						4408AL	Aluminum leg	gs .			\$315	
STANDARD	Steel Footres	t Lever - Stanc	dard IOA Finish	(Standard Lev	er)	No Upcharge								
4000PFL	Polyester leve	er standard col	lor			\$246								

\$410

Cama Recliner

Produ	ct Code	St	yle	Ту	ре		Description				Dime	nsions		Weight Cap.
108	3-NL	Ca	ma	Recl	iner	Radaida Chai	ir - No Vertica	al Calumn Lift		Ove	erall	Spe	ecific	– 350 lbs.
5		COM requirer	ment : 6 yds e	ach no repeat	s.	beuside Cridi	ir - No vertica	ai Column Ent		27w x 34/	/63d x 45h	sh: 18/21	ah: 24/27	– 330 lbs.
<u>COM</u> \$4,139	<u>Grade A</u> \$4,529	<u>Grade B</u> \$4,685	<u>Grade C</u> \$4,847	<u>Grade D</u> \$5,009	Grade E \$5,165	Grade F \$5,327	<u>Grade G</u> \$5,489	<u>Grade H</u> \$5,645	<u>Grade I</u> \$5,807	<u>Grade J</u> \$5,963	<u>Grade K</u> \$6,125	<u>Grade L</u> \$6,287	<u>Grade M</u> \$6,443	Grade N \$6,719
Produ	ct Code	St	yle	Ту	ре		Description				Dime	nsions		Weight Cap.
108	3-56	Ca	ma	Recl	iner	Infinite-Lock	king Back Recli	iner with Lay		Ove	erall	Spe	ecific	EEO II
		COM requirer	ment : 7 yds e	ach no repeat	s.		Flat Feature			32w x 37/	/72d x 45h	sh: 24"	w x 18"h	– 550 lbs
COM	Grade A	<u>Grade B</u>	<u>Grade C</u>	Grade D	<u>Grade E</u>	<u>Grade F</u>	<u>Grade G</u>	<u>Grade H</u>	<u>Grade I</u>	<u>Grade J</u>	<u>Grade K</u>	<u>Grade L</u>	<u>Grade M</u>	<u>Grade N</u>
\$5,525	\$5,980	\$6,162	\$6,351	\$6,540	\$6,722	\$6,911	\$7,100	\$7,282	\$7,471	\$7,653	\$7,842	\$8,031	\$8,213	\$8,535
Cama Re	ecliner Op	otions					į							

Arm Cap Options

STANDARD Upholstered 4000-108P Polyester Arm Caps - Specify Color 4108SSA Solid Surface Arm Caps - Artic White

No Upcharge \$339 pair Contact Customer Service

Caster / Base Options

STANDARD Polyester "H" base color must be specified. (108-stationary) No Upcharge 40817cls annina 408-17 central lock back of chair only 3" wheel

Back to Index

\$887

Eva Recliners

Product Code	St	:yle	Ту	pe		Description				Dimer	nsions		Weight Cap.
483-U10	E	va	Recl	ners	Push on th	ie arm recliner	with three		Ove	erall	Spe	ecific	– 350 lbs.
	COM require	ment : 5 yds e	ach no repeat	s.		positions			27w x 32/	64d x 42h	sh:18	sd:20	– 330 lbs.
					Grade F	Grade G	<u>Grade H</u>	Grade I	Grade J		<u>Grade L</u>	Grade M	

Eva Recliners Options

Arm Cap Options			Leg Options	
STANDARD Wood Arm Caps in standard IOA finish - must s 4483PEA Polyester Arm Caps - Specify Color	pecify color	No Upcharge \$339 pair	STANDARD Hard maple legs in IoA standard finish - Specify Finish Color 4000CWF Custom wood finish per color - NET	No Upcharge \$315
4483SS-A Solid Surface Arm Caps - Artic White	Contact Cu	stomer Service		
4483UPA Upholstered Arm Caps		\$199 pair	STANDARD Stainless steel legs	No Upcharge
			STANDARD Metal Legs powdercoated	No Upcharge

4000CPF Custom powder coated finish upcharge per color - NET

Back to Index

\$164

Eva Recliners

Produ	ct Code	St	yle	Ту	pe		Description				Dime	nsions		Weight Cap.
48	3-15	E	va	Recl	iners	NA	ulti-Lock Recl	inor		Ove	erall			– 350 lbs.
		COM require	ment : 7 yds e	ach no repeat	s.	1411	uiti-Lock Reci	iriei		29w x 32/	^{64d x 42h}	sh:18 sc	d:20 sw:19	
												•		
COM	<u>Grade A</u>	<u>Grade B</u>	<u>Grade C</u>	<u>Grade D</u>	<u>Grade E</u>	<u>Grade F</u>	<u>Grade G</u>	<u>Grade H</u>	<u>Grade I</u>	<u>Grade J</u>	<u>Grade K</u>	<u>Grade L</u>	<u>Grade M</u>	<u>Grade N</u>
\$4,663	\$5,118	\$5,300	\$5,489	\$5,678	\$5,860	\$6,049	\$6,238	\$6,420	\$6,609	\$6,791	\$6,980	\$7,169	\$7,351	\$7,673
Produ	ct Code	St	yle	Ту	pe		Description				Dime	nsions		Weight Cap.
483	3-50	E	va	Recl	iners	Multi-	Lock Sleeper	Recliner		Ove	erall	Spe	ecific	– 550 lbs.
		COM require	ment : 7 yds e	ach no repeat	s.	Marci	LOCK Sieepei	rvecimen		31w x 32/	64d x 42h	l:20 sw:22		
												•		
COM	<u>Grade A</u>	<u>Grade B</u>	<u>Grade C</u>	<u>Grade D</u>	<u>Grade E</u>	<u>Grade F</u>	<u>Grade G</u>	<u>Grade H</u>	<u>Grade I</u>	<u>Grade J</u>	<u>Grade K</u>	<u>Grade L</u>	<u>Grade M</u>	<u>Grade N</u>
\$5,464	\$5,919	\$6,101	\$6,290	\$6,479	\$6,661	\$6,850	\$7,039	\$7,221	\$7,410	\$7,592	\$7,781	\$7,970	\$8,152	\$8,474
Eva Rec	liners Op	tions												
Arm Cap	Options							Leg Optio	ons					
STANDARD	Wood Arm C	aps in standard	l IOA finish - m	nust specify col	lor	No Upcharge		STANDARD	Hard maple le	gs in IoA stand	dard finish - Sp	ecify Finish Co	olor No	Upcharge
4483PEA	Polyester Arr	m Caps - Specif	y Color			\$339	pair	4000CWF	Custom wood	finish per colo	or - NET			\$315
4483SS-A	Solid Surface	Arm Caps - Ar	tic White		Contact Cus	stomer Service								
4483UPA	Upholstered .	Arm Caps				\$199	pair	STANDARD	Stainless stee	l legs			No	Upcharge
								STANDARD	Metal Legs po	wdercoated			No	Upcharge
Footrest	Lever Optic	ons						4000CPF	Custom powo	der coated finis	sh upcharge pe	er color - NET		\$164
STANDARD	Steel Footres	st Lever - Stand	lard IOA Finish	(Standard Lev	ver)	No Upcharge								
4000PFL	Polyester lev	er - black, light	gray, toast, co	ncrete		\$246								

\$410

4000PFL Polyester lever custom color

Ivy Recliner

Produ	uct Code	St	yle	Ту	pe	_	Description	_	_	_	Dime	nsions	_	Weight Cap.
813	-27W	I۷	/y	Rec	liner		Ving Back Ch	air.		Ov	erall	Spe	cific	– 350 lbs.
		COM requirer	ment : 10 yds (each no repea	ts.	v	VIIIG BACK CIR	air		31w x 36/	72d x 42h	SW: 24	l sh: 18	- 330 lbs.
<u>COM</u> \$4,013	<u>Grade A</u> \$4,663	<u>Grade B</u> \$4,923	<u>Grade C</u> \$5,193	Grade D \$5,463	<u>Grade E</u> \$5,723	<u>Grade F</u> \$5,993	Grade G \$6,263	<u>Grade H</u> \$6,523	<u>Grade I</u> \$6,793	<u>Grade J</u> \$7,053	<u>Grade K</u> \$7,323	<u>Grade L</u> \$7,593	Grade M \$7,853	<u>Grade N</u> \$8,313
Produ	uct Code	St	yle	Ту	pe		Description				Dime	nsions		Weight Cap.
813-2	27w-2T	Iv	/y	Rec	liner	Wing Back	Chair With Ir	ntermediate		Ov	erall	Spe	cific	350 lbs.
		COM requirer	ment : 16 yds e	each no repea	ts.	1	Laminate Tab	le		77w x 36,	/72d x 42h	SW: 24 s	h: 18 each	each seat
COM \$7,401	<u>Grade A</u> \$8,441	<u>Grade B</u> \$8,857	<u>Grade C</u> \$9,289	<u>Grade D</u> \$9,721	<u>Grade E</u> \$10,137	<u>Grade F</u> \$10,569	<u>Grade G</u> \$11,001	<u>Grade H</u> \$11,417	<u>Grade I</u> \$11,849	<u>Grade J</u> \$12,265	<u>Grade K</u> \$12,697	<u>Grade L</u> \$13,129	<u>Grade M</u> \$13,545	<u>Grade N</u> \$14,281
Produ	uct Code	St	yle	Ту	pe		Description				Dime	nsions		Weight Cap.
813-2	27w-2T	I۷	/y	Rec	liner	Wing Back	Chair With S	olid Surface		Ov	erall	Spe	cific	350 lbs.
		COM require	ment : 16 yds e	each no repea	ts.	""	termediate Ta	ible		77w x 36,	/72d x 42h	SW: 24 s	:h: 18 each	each seat
<u>COM</u> \$7,973	Grade A \$9,013	<u>Grade B</u> \$9,429	<u>Grade C</u> \$9,861	Grade D \$10,293	<u>Grade E</u> \$10,709	<u>Grade F</u> \$11,141	<u>Grade G</u> \$11,573	<u>Grade H</u> \$11,989	<u>Grade I</u> \$12,421	<u>Grade J</u> \$12,837	<u>Grade K</u> \$13,269	<u>Grade L</u> \$13,701	<u>Grade M</u> \$14,117	<u>Grade N</u> \$14,853
	iner Opti													
Arm Cap		0113					1	Leg Optic	ne					
-	Fully Uphols	tarad Arms				No Upcharge				IoA standard f	inish - Specify	Einish Color		No Upcharg
	- '	m Caps - Specif	iv Color			\$339	nair		_	d finish per col		1 1111311 CO101		\$31
	-	Caps In Ioa Stan	-	necify Finish C	olor	\$418			Aluminum lec		JI 1421			\$69
		Surface Arm Car				stomer Service	pan	1010/120	, warming in leg	,5				ΨΟΟ
. 10000 7			, , , , , , , , , , , , , , , , , , , ,		00111401 04			Table Opt	tions					
Footrest	Lever Option	ons						LAMINATE ST		andard IOA lan	ninates			No Charg
	•	ob on steel foot	rest lever in st	andard IOA co	lor	No Upcharge					upcharge per c	olor - NET		\$32
				lI		No Unabaras								
TANDARD	Wood knob	on steel footres	t lever in stanc	iard IOA color		No Upcharge			SOLID SURFA	ACE STANDAR	D: Arctic White	te	Contact Cu	stomer Servic

Kangaroo Recliner

	uct Code	St	yle	Ту	/ре		Description				Dime	nsions		Weight Cap.
52	3-10	Kang	garoo	Rec	liner	Thre	ee Position Red	cliner		Ove	erall	Spe	ecific	– 350 lbs.
		COM requirer	ment : 9 yds e	ach no repeat	ts.	11116	se r osition ive	Cilifei		29w x 39/	70 d x 44h	Seat: 24w	x 18h x 20d	– 330 lbs.
<u>COM</u> \$3,947	<u>Grade A</u> \$4,532	<u>Grade B</u> \$4,766	<u>Grade C</u> \$5,009	<u>Grade D</u> \$5,252	<u>Grade E</u> \$5,486	<u>Grade F</u> \$5,729	<u>Grade G</u> \$5,972	<u>Grade H</u> \$6,206	<u>Grade I</u> \$6,449	<u>Grade J</u> \$6,683	<u>Grade K</u> \$6,926	<u>Grade L</u> \$7,169	<u>Grade M</u> \$7,403	<u>Grade N</u> \$7,817
Produ	ıct Code	St	yle	Ту	/pe		Description				Dime	nsions		Weight Cap.
52	23-15	Kang	garoo	Rec	liner	Multi	i-lock Back Re	clinor		Ove	erall	Spe	ecific	350 lbs./
		COM requirer	ment : 9 yds e	ach no repeat	ts.	Marc	FIOCK BACK IVE	Cilifei		33w x 36/	'68d x 48h	Seat: 23w	x 18h x 20d	550 lbs.
<u>COM</u> \$4,956	Grade A \$5,541	Grade B \$5,775	<u>Grade C</u> \$6,018	Grade D \$6,261	<u>Grade E</u> \$6,495	Grade F \$6,738	<u>Grade G</u> \$6,981	<u>Grade H</u> \$7,215	<u>Grade I</u> \$7,458	<u>Grade J</u> \$7,692	<u>Grade K</u> \$7,935	<u>Grade L</u> \$8,178	<u>Grade M</u> \$8,412	<u>Grade N</u> \$8,826
Produ	uct Code	St	yle	Ту	/pe		Description				Dime	nsions		Weight Cap.
523-	### ### ### ### ### ### ### ### #### ####						k Back Bariatri 750 lbs capaci			Ov	erall	Spe	ecific	– 750 lbs.
1		CONTREQUIRE	illelit . 10 yus i	cacii no repec	10.			=		37w x 38.5	, 0, 0, 1, 1011	Seat: 28w		
СОМ	Grade A		-	·		Grade F			Grade I			I		Grade N
<u>COM</u> \$6,412	Grade A \$7,062	Grade B \$7,322	Grade C \$7,592	Grade D \$7,862	<u>Grade E</u> \$8,122	<u>Grade F</u> \$8,392	<u>Grade G</u> \$8,662	<u>Grade H</u> \$8,922	<u>Grade I</u> \$9,192	Grade J \$9,452	Grade K \$9,722	Grade L \$9,992	<u>Grade M</u> \$10,252	<u>Grade N</u> \$10,712
\$6,412	\$7,062	<u>Grade B</u>	<u>Grade C</u> \$7,592	Grade D	<u>Grade E</u>		<u>Grade G</u>	<u>Grade H</u>		<u>Grade J</u>	<u>Grade K</u>	I <u>Grade L</u>	<u>Grade M</u>	
\$6,412	\$7,062 oo Recline	Grade B \$7,322	<u>Grade C</u> \$7,592	Grade D	<u>Grade E</u>		<u>Grade G</u>	Grade H \$8,922 Casters		<u>Grade J</u> \$9,452	<u>Grade K</u>	I <u>Grade L</u>	Grade M \$10,252	
\$6,412 Kangaro Arm Cap	\$7,062 oo Recline	Grade B \$7,322 er Options	<u>Grade C</u> \$7,592	Grade D	<u>Grade E</u>		Grade G \$8,662	Grade H \$8,922 Casters STANDARD	\$9,192 3" Swivel Loc	<u>Grade J</u> \$9,452	Grade K \$9,722	I <u>Grade L</u>	Grade M \$10,252	\$10,712
\$6,412 Sangaro Arm Cap STANDARD	\$7,062 DO Recline Options Options Options	Grade B \$7,322 er Options	<u>Grade C</u> \$7,592	<u>Grade D</u> \$7,862	<u>Grade E</u>	\$8,392	Grade G \$8,662	Grade H \$8,922 Casters STANDARD 4056cbl-3	\$9,192 3" Swivel Loc cable locking	Grade J \$9,452 king Casters	Grade K \$9,722	I <u>Grade L</u>	Grade M \$10,252	\$10,712 No Upcharge
\$6,412 Kangaro Arm Cap STANDARD STANDARD	\$7,062 OO Recline Options Options Opholstered O Wood Arm C	Grade B \$7,322 er Options Arm Caps	Grade C \$7,592 S dard Finish - S	<u>Grade D</u> \$7,862	<u>Grade E</u>	\$8,392 No Upcharge	Grade G \$8,662	Grade H \$8,922 Casters STANDARD 4056cbl-3 4009cls	\$9,192 3" Swivel Loc cable locking 09 central loc	Grade J \$9,452 king Casters system for 108	Grade K \$9,722	Grade L \$9,992	Grade M \$10,252	\$10,712 No Upcharge \$552
\$6,412 Sangaro Arm Cap STANDARD STANDARD 4523PEA	\$7,062 OO Recline Options Outpholstered Arr Outpholstered Arr Outpholstered Arr	Grade B \$7,322 er Options Arm Caps Caps In Ioa Stand	Grade C \$7,592 S dard Finish - S	<u>Grade D</u> \$7,862	<u>Grade E</u>	\$8,392 No Upcharge No Upcharge	Grade G \$8,662	Grade H \$8,922 Casters STANDARD 4056cbl-3 4009cls 4015cls3	\$9,192 3" Swivel Loc cable locking 09 central loc	Grade J \$9,452 king Casters system for 108 k kit 3" wheel king caster Sta	Grade K \$9,722	Grade L \$9,992	Grade M \$10,252	\$10,712 No Upcharge \$552 \$1,618
\$6,412 Sangaro Arm Cap STANDARD STANDARD 4523PEA	\$7,062 O Recline Options O Upholstered A Wood Arm C Polyester Arm Solid Surface	Grade B \$7,322 er Options Arm Caps Caps In Ioa Stand m Caps - Specif	Grade C \$7,592 S dard Finish - S	<u>Grade D</u> \$7,862	<u>Grade E</u>	\$8,392 No Upcharge No Upcharge \$339	Grade G \$8,662	Grade H \$8,922 Casters STANDARD 4056cbl-3 4009cls 4015cls3 Fall Preven	\$9,192 3" Swivel Loc cable locking 09 central loc 3" central loc ention Syste	Grade J \$9,452 king Casters system for 108 k kit 3" wheel king caster Sta	Grade K \$9,722 3-56 style andard 15's and	Grade L \$9,992 483-15 483-5	Grade M \$10,252	\$10,712 No Upcharge \$552 \$1,618 \$1,560
\$6,412 Kangarc Arm Cap STANDARD STANDARD 4523PEA 4523SSA Head Bol	\$7,062 O Recline Options O Upholstered A Wood Arm C Polyester Arm Solid Surface	Grade B \$7,322 er Options Arm Caps Caps In Ioa Stand m Caps - Specif e Arm Caps - Ar	Grade C \$7,592 S dard Finish - S	<u>Grade D</u> \$7,862	<u>Grade E</u>	\$8,392 No Upcharge No Upcharge \$339	Grade G \$8,662 pair	Grade H \$8,922 Casters STANDARD 4056cbl-3 4009cls 4015cls3 Fall Preven	\$9,192 3" Swivel Loc cable locking 09 central loc 3" central loc ention Syste	Grade J \$9,452 king Casters system for 108 k kit 3" wheel king caster Sta	Grade K \$9,722 3-56 style andard 15's and	Grade L \$9,992 483-15 483-5	Grade M \$10,252	\$10,712 No Upcharge \$552 \$1,618 \$1,560
\$6,412 Kangarc Arm Cap STANDARD STANDARD 4523PEA 4523SSA Head Bol	\$7,062 O Recline Options Outpholstered Owned Outpholstered Outpholstere	Grade B \$7,322 er Options Arm Caps Caps In Ioa Stand m Caps - Specif e Arm Caps - Ar	Grade C \$7,592 S dard Finish - S	<u>Grade D</u> \$7,862	<u>Grade E</u>	\$8,392 No Upcharge No Upcharge \$339 \$734	Grade G \$8,662 pair	Grade H \$8,922 Casters STANDARD 4056cbl-3 4009cls 4015cls3 Fall Preve	\$9,192 3" Swivel Loc cable locking O9 central loc 3" central loc ention Systematics and sention Syste	Grade J \$9,452 king Casters system for 108 k kit 3" wheel king caster Sta m on System - Tip 15, 15-650)	Grade K \$9,722 3-56 style andard 15's and	Grade L \$9,992 483-15 483-5	Grade M \$10,252	\$10,712 No Upcharge \$552 \$1,618 \$1,560
\$6,412 Kangarc Arm Cap STANDARD 4523PEA 4523SSA Head Bol STANDARD Footrest	\$7,062 O Recline Options O Upholstered O Wood Arm C O Polyester Arm O Solid Surface Uster O Adjustable he	Grade B \$7,322 er Options Arm Caps Caps In Ioa Stand m Caps - Specif e Arm Caps - Ar	Grade C \$7,592 S dard Finish - S fy Color rtic White	Grade D \$7,862 pecify Color	Grade E \$8,122	\$8,392 No Upcharge No Upcharge \$339 \$734	Grade G \$8,662 pair pair	Grade H \$8,922 Casters STANDARD 4056cbl-3 4009cls 4015cls3 Fall Preverse 4000FPX	\$9,192 3" Swivel Loc cable locking 09 central loc ention Syste Fall Preventic (Available on	Grade J \$9,452 king Casters system for 108 k kit 3" wheel king caster Sta m on System - Tip 15, 15-650)	Grade K \$9,722 3-56 style andard 15's and Resistant with	Grade L \$9,992 483-15 483-5	Grade M \$10,252	\$10,712 No Upcharge \$552 \$1,618 \$1,560
\$6,412 Kangarc Arm Cap STANDARD STANDARD 4523PEA 4523SSA Head Bol STANDARD Footrest STANDARD	\$7,062 O Recline Options O Upholstered A O Wood Arm C Polyester Arm Solid Surface Ister Adjustable he Lever Steel Footres	Grade B \$7,322 er Options Arm Caps Caps In Ioa Stand m Caps - Specif e Arm Caps - Ar	Grade C \$7,592 S dard Finish - S fy Color rtic White	Grade D \$7,862 pecify Color	Grade E \$8,122	\$8,392 No Upcharge No Upcharge \$339 \$734 No Upcharge	Grade G \$8,662	Grade H \$8,922 Casters STANDARD 4056cbl-3 4009cls 4015cls3 Fall Preve 4000FPX Continuou STANDARD	\$9,192 3" Swivel Loc cable locking O9 central loc 3" central loc ention System Fall Prevention (Available on the Spotrest No Continuos	Grade J \$9,452 king Casters system for 108 k kit 3" wheel king caster Sta m on System - Tip 15, 15-650) Option	Grade K \$9,722 8-56 style andard 15's and Resistant with	Grade L \$9,992 483-15 483-5 In non-breaking	Grade M \$10,252	\$10,712 No Upcharge \$552 \$1,618 \$1,560 o \$899
\$6,412 Angarc Arm Cap STANDARD 4523PEA 4523SSA Head Bol STANDARD Footrest STANDARD	\$7,062 O Recline Options Opti	Grade B \$7,322 Er Options Arm Caps Caps In Ioa Stand In Caps - Specific Arm Caps - Ar ead bolster st Lever - Stand er standard colo	Grade C \$7,592 S dard Finish - S fy Color tic White	Grade D \$7,862 pecify Color	Grade E \$8,122	\$8,392 No Upcharge No Upcharge \$339 \$734 No Upcharge No Upcharge	Grade G \$8,662 pair pair	Grade H \$8,922 Casters STANDARD 4056cbl-3 4009cls 4015cls3 Fall Preve 4000FPX Continuou STANDARD	\$9,192 3" Swivel Loc cable locking O9 central loc 3" central loc ention System Fall Prevention (Available on us Footrest No Continuous footinuous footinu	Grade J \$9,452 king Casters system for 108 k kit 3" wheel king caster Sta m on System - Tip 15, 15-650) Option us footrest - (G	Grade K \$9,722 8-56 style andard 15's and Resistant with	Grade L \$9,992 483-15 483-5 In non-breaking	Grade M \$10,252	\$10,712 No Upcharge \$552 \$1,618 \$1,560 o \$899
\$6,412 Angarc Arm Cap STANDARD 4523PEA 4523SSA Head Bol STANDARD Footrest STANDARD	\$7,062 O Recline Options Opti	Grade B \$7,322 er Options Arm Caps Caps In Ioa Stand m Caps - Specif e Arm Caps - Ar ead bolster	Grade C \$7,592 S dard Finish - S fy Color tic White	Grade D \$7,862 pecify Color	Grade E \$8,122	\$8,392 No Upcharge No Upcharge \$339 \$734 No Upcharge No Upcharge \$246	Grade G \$8,662 pair pair	Grade H \$8,922 Casters STANDARD 4056cbl-3 4009cls 4015cls3 Fall Preve 4000FPX Continuous STANDARD 4000CFR Heated So	\$9,192 3" Swivel Loc cable locking 09 central loc ention Systemation Systematic (Available on us Footrest No Continuous foeat	Grade J \$9,452 king Casters system for 108 k kit 3" wheel king caster Sta m on System - Tip 15, 15-650) Option us footrest - (G	Grade K \$9,722 8-56 style andard 15's and Resistant with ap between se	Grade L \$9,992 483-15 483-5 In non-breaking	Grade M \$10,252	\$10,712 No Upcharge \$552 \$1,618 \$1,560 o \$899

Kangaroo Pocliner

Produ	ct Code	St	yle	Тур	е		Description				Dime	nsions		Weight Cap.
523	5-20	Kang	garoo	Recli	ner		, II			Ov	erall	Spe	ecific	750 !!
		COM requirer	ment : 9 yds e	each no repeats		W	/allsaver Recli	ner		47h x 33w	x 39/69d	Seat: 19h x	23 w x 20d	– 350 lbs.
COM \$4,491	<u>Grade A</u> \$5,076	<u>Grade B</u> \$5,310	<u>Grade C</u> \$5,553	<u>Grade D</u> \$5,796	<u>Grade E</u> \$6,030	<u>Grade F</u> \$6,273	<u>Grade G</u> \$6,516	<u>Grade H</u> \$6,750	<u>Grade I</u> \$6,993	<u>Grade J</u> \$7,227	<u>Grade K</u> \$7,470	<u>Grade L</u> \$7,713	<u>Grade M</u> \$7,947	<u>Grade N</u> \$8,361
Produ	ct Code	St	yle	Тур	е		Description				Dime	nsions		Weight Cap.
523-	-25M	Kang	garoo	Recli	ner	Motorized	Recliner With	Patient Lift		Ov	erall	Spe	ecific	– 350 lbs.
		Kangaroo Recli COM requirement : 10 yds each no repeat A Grade B Grade C Grade D \$8,209 \$8,479 \$8,749			s.		Assist			47h x 30v	v x 39/69d	Seat: 24w	x 20d x 19h	– 330 lb3.
COM \$7,299	Grade A \$7,949	\$8,209	\$8,479	· · · · · · · · · · · · · · · · · · ·	<u>Grade E</u> \$9,009	<u>Grade F</u> \$9,279	<u>Grade G</u> \$9,549	<u>Grade H</u> \$9,809	<u>Grade I</u> \$10,079	<u>Grade J</u> \$10,339	<u>Grade K</u> \$10,609	<u>Grade L</u> \$10,879	<u>Grade M</u> \$11,139	<u>Grade N</u> \$11,599
-		er Options	5				1							
Arm Cap	Options							Casters						
STANDARD	Upholstered A	Arm Caps				No Upcharge			3" Swivel Loc	_				No Upcharge
STANDARD	Wood Arm C	aps In Ioa Stand	dard Finish - S	pecify Color		No Upcharge		4015cls3	3" central loc	king caster Sta	ndard 15's and	483-15 483-5	0	\$1,560
4523PEA	Polyester Arn	n Caps - Specif	y Color			\$339	pair	4052hl-cls3	HL-52 centra	l lock 3" and 4"	wheels			\$1,357
4523SSA	Solid Surface	Arm Caps - Ar	tic White			\$734	pair	Fall Preve	ention Syste	em				
Head Bol	ster							4000FPX	Fall Prevention	on System - Tip	Resistant with	n non-breaking	footrest up t	o \$899
STANDARD	Adjustable he	ad bolster				No Upcharge			(Available on	15, 15-650)				
Footrest	Lever							Continuo	us Footrest	Option				
STANDARD	Steel Footres	t Lever - Stand	lard IOA Finish	(Standard Leve	er)	No Upcharge		STANDARD	No Continuo	us footrest - (G	ap between se	eat and footres	t) (ti	No Upcharge
4000PFL	Polyester leve	er standard col	or			\$246		4000CFR	Continuous fo	ootrest - 10 - 4	5 and 60 mech	1		\$297
4000PFL	Polyester leve	er custom color	r			\$410		Heated S	eat					
								4523HS	Heated seat of	only (Heated B	ack NOT offer	ed on Kangaro	0)	\$1,359
													D	ck to Inde

Kangaroo Recliner

Produ	uct Code	St	yle	Ту	/pe		Description				Dime	nsions		Weight Cap.
52	3-30	Kang	jaroo	Rec	liner	ſ	Rocker Recline	2r		Ove	erall	Spe	ecific	– 350 lbs.
		COM require	ment : 9 yds e	ach no repeat	cs.	r	TOCKET RECIITE	=1		32w x 39/	66 d x 44h	Seat: 19h x	23 w x 20d	– 330 lbs.
<u>COM</u> \$4,976	Grade A \$5,561	<u>Grade B</u> \$5,795	<u>Grade C</u> \$6,038	Grade D \$6,281	Grade E \$6,515	<u>Grade F</u> \$6,758	Grade G \$7,001	Grade H \$7,235	<u>Grade I</u> \$7,478	Grade J \$7,712	<u>Grade K</u> \$7,955	Grade L \$8,198	Grade M \$8,432	<u>Grade N</u> \$8,846
Produ	uct Code	St	yle	Ту	/pe		Description				Dime	nsions		Weight Cap.
52	3-35	Kang	jaroo	Rec	liner		Glider Recline	, r		Ove	erall	Spe	ecific	– 350 lbs.
		COM require	ment : 9 yds e	ach no repeat	cs.		Olider Recline	1		32w x 39/	66 d x 44h	Seat: 19h x	23 w x 20d	– 330 lbs.
COM \$5,176	Grade A \$5,761	Grade B \$5,995	<u>Grade C</u> \$6,238	Grade D \$6,481	<u>Grade E</u> \$6,715	<u>Grade F</u> \$6,958	Grade G \$7,201	<u>Grade H</u> \$7,435	<u>Grade I</u> \$7,678	Grade J \$7,912	<u>Grade K</u> \$8,155	<u>Grade L</u> \$8,398	Grade M \$8,632	Grade N \$9,046
	uct Code		yle		/pe		Description				Dime	nsions		Weight Cap.
52	3-45	Kang	garoo	Rec	liner		ck sleeper Rec enburg with F			Ove	erall	Spe	ecific	= 350 lbs.
COM	Grade A	<u>Grade B</u>	<u>Grade C</u>	<u>Grade D</u>	<u>Grade E</u>	<u>Grade F</u>	Grade G	<u>Grade H</u>	<u>Grade I</u>	<u>Grade J</u>	Grade K	<u>Grade L</u>	Grade M	<u>Grade N</u>
\$4,164	\$4,749	\$4,983	\$5,226	\$5,469	\$5,703	\$5,946	\$6,189	\$6,423	\$6,666	\$6,900	\$7,143	\$7,386	\$7,620	\$8,034
	oo Recline	er Options	5											
Arm Cap	Options	·						Casters						
							l l							No Upcharge
-) Upholstered	Arm Caps				No Upcharge		STANDARD	3" Swivel Loc	king Casters			[10 Opcilarge
STANDARE		Arm Caps Caps In Ioa Stan	dard Finish - S	pecify Color		No Upcharge No Upcharge			3" Swivel Loc 40 style chair	_			ſ	\$1,575
STANDARE STANDARE) Wood Arm (•		pecify Color			pair			_			ſ	
STANDARE STANDARE 4523PE) Wood Arm (A Polyester Ari	Caps In Ioa Stan	y Color	pecify Color		No Upcharge	·	4040cls-3		3"			ſ	
STANDARE STANDARE 4523PEA 4523SSA	Wood Arm C A Polyester Ari A Solid Surface	Caps In Ioa Stan m Caps - Specif	y Color	pecify Color		No Upcharge \$339	·	4040cls-3	40 style chair	3"	Resistant with	n non-breaking		\$1,575
STANDARE 4523PEA 4523SSA Head Bo	Wood Arm C A Polyester Ari A Solid Surface	Caps In Ioa Stan m Caps - Specif e Arm Caps - Ar	y Color	pecify Color		No Upcharge \$339	·	4040cls-3 Fall Preve	40 style chair	m n System - Tip	Resistant with	n non-breaking		\$1,575
STANDARE 4523PEA 4523SSA Head Bo	Wood Arm C A Polyester Ari A Solid Surface Ster	Caps In Ioa Stan m Caps - Specif e Arm Caps - Ar	y Color	pecify Color		No Upcharge \$339 \$734	·	4040cls-3 Fall Preve	40 style chair ention Syste Fall Preventio	m n System - Tip 15, 15-650)	Resistant with	n non-breaking		\$1,575
STANDARE 4523PEA 4523SSA Head Bo STANDARE Footrest	Wood Arm C A Polyester Ari A Solid Surface Ister D Adjustable h Lever	Caps In Ioa Stan m Caps - Specif e Arm Caps - Ar	y Color tic White		ver)	No Upcharge \$339 \$734	·	4040cls-3 Fall Preve 4000FPX Continuou	40 style chair ention Syste Fall Preventio (Available on us Footrest	m n System - Tip 15, 15-650)			footrest up t	\$1,575
STANDARE STANDARE 4523PEA 4523SSA Head Bo STANDARE Footrest STANDARE	Wood Arm C A Polyester Ari A Solid Surface Ister D Adjustable h Lever D Steel Footres	Caps In Ioa Stan m Caps - Specif e Arm Caps - Ar ead bolster	y Color tic White ard IOA Finish		/er)	No Upcharge \$339 \$734 No Upcharge	·	Fall Preve 4000FPX Continuou STANDARD	ention Syste Fall Preventio (Available on us Footrest No Continuou	3" m n System - Tip 15, 15-650) Option	ap between se	at and footres	footrest up t	\$1,575 o \$899
STANDARE 4523PEA 4523SSA Head Bo STANDARE Footrest STANDARE 4000PFL	Wood Arm C A Polyester Ari A Solid Surface Ister D Adjustable h Lever D Steel Footres Polyester lev	Caps In Ioa Stan m Caps - Specif e Arm Caps - Ar ead bolster st Lever - Stand	y Color tic White ard IOA Finish or		ver)	No Upcharge \$339 \$734 No Upcharge	·	Fall Preve 4000FPX Continuou STANDARD	ention Syste Fall Preventio (Available on us Footrest No Continuous Continuous fo	m In System - Tip 15, 15-650) Option Is footrest - (G	ap between se	at and footres	footrest up t	\$1,575 o \$899 No Upcharge
STANDARE 4523PEA 4523SSA Head Bo STANDARE Footrest STANDARE 4000PFL	Wood Arm C A Polyester Ari A Solid Surface Ister D Adjustable h Lever D Steel Footres Polyester lev	Caps In Ioa Stan m Caps - Specif e Arm Caps - Ar ead bolster st Lever - Stand	y Color tic White ard IOA Finish or		ver)	No Upcharge \$339 \$734 No Upcharge No Upcharge \$246	·	Fall Preve 4000FPX Continuou STANDARD 4000CFR Heated Se	ention Syste Fall Preventio (Available on us Footrest No Continuou Continuous fo	m In System - Tip 15, 15-650) Option Is footrest - (G	ap between se 5 and 60 mech	at and footres	footrest up t	\$1,575 o \$899 No Upcharge

Kangaraa Dadinar

	iroo Re	CIII ICI												
	uct Code		yle		'pe		Description				Dime	nsions		Weight Cap.
52	23-51	Kang	garoo	Rec	liner		Sleeper Recli			Ove	erall	Spe	ecific	- 550 lbs.
		COM require	ment : 9 yds e	ach no repeat	S.	wit	h Lay Flat Fe	eature		34w x 35/	71d x 48h	Seat: 24w x	x 20d x 19h	330 183.
<u>COM</u> \$5,509	<u>Grade A</u> \$6,094	<u>Grade B</u> \$6,328	<u>Grade C</u> \$6,571	<u>Grade D</u> \$6,814	<u>Grade E</u> \$7,048	<u>Grade F</u> \$7,291	<u>Grade G</u> \$7,534	<u>Grade H</u> \$7,768	<u>Grade I</u> \$8,011	<u>Grade J</u> \$8,245	<u>Grade K</u> \$8,488	<u>Grade L</u> \$8,731	<u>Grade M</u> \$8,965	<u>Grade N</u> \$9,379
Produ	uct Code	St	yle	Ту	pe		Description				Dime	nsions		Weight Cap.
52	3-52	Kang	garoo	Rec	liner	Sleener Re	cliner with Tr	rendelenburg		Ove	erall	Spe	ecific	- 550 lbs.
		COM require	ment : 9 yds e	ach no repeat	cs.	Sieepei Ne	Cililei Witti II	i endelenburg		33w x 36,	/71d x 48h	Seat: 24w	x 20d x 19h	- 330 ibs.
<u>COM</u> \$6,108	Grade A \$6,693	<u>Grade B</u> \$6,927	<u>Grade C</u> \$7,170	Grade D \$7,413	<u>Grade E</u> \$7,647	<u>Grade F</u> \$7,890	Grade G \$8,133	<u>Grade H</u> \$8,367	<u>Grade I</u> \$8,610	<u>Grade J</u> \$8,844	<u>Grade K</u> \$9,087	<u>Grade L</u> \$9,330	<u>Grade M</u> \$9,564	<u>Grade N</u> \$9,978
Produ	uct Code	St	yle	Ту	pe		Description				Dime	nsions		Weight Cap.
52	3-53	Kang	garoo	Rec	liner	Glider Sleep	er Recliner w Back	vith Multi-Lock		Ove	erall	Spe	ecific	- 550 lbs.
		COM require	ment : 9 yds e	ach no repeat	s.	Gl	ide lock inclu	uded		33w x 36,	/71d x 48h	Seat: 24w	x 20d x 19h	
COM \$6,024	<u>Grade A</u> \$6,609	<u>Grade B</u> \$6,843	<u>Grade C</u> \$7,086	<u>Grade D</u> \$7,329	<u>Grade E</u> \$7,563	<u>Grade F</u> \$7,806	<u>Grade G</u> \$8,049	<u>Grade H</u> \$8,283	<u>Grade I</u> \$8,526	Grade J \$8,760	<u>Grade K</u> \$9,003	Grade L \$9,246	Grade M \$9,480	<u>Grade N</u> \$9,894
Kangarc	oo Recline	er Options	3											
Arm Cap	Options							Casters						
STANDARD) Upholstered	Arm Caps				No Upcharge		STANDARI	3" Swivel Loc	king Casters			١	No Upcharge
STANDARD) Wood Arm (Caps In Ioa Stan	dard Finish - S	pecify Color		No Upcharge		4015-750cls	-3 <i>3" cl for 15-65</i>	0 and 15-750				\$1,645
4523PEA	Polyester Ar	m Caps - Specif	y Color			\$339	pair	4051cls3	51 central lock	3" and 4" whe	eels			\$1,552
			tic \M/bito			\$734	pair	4052cls3	52 central loc	k 3" and 4" wh	eels			\$1,552
4523SSA	Solid Surface	e Arm Caps - Ar	tic write					- " -	ention Syste	m				
4523SSA Head Bo l		e Arm Caps - Ar	tic write					Fall Prev	rention syste	111				
Head Bol			tic write			No Upcharge			Fall Prevention		Resistant with	n non-breaking	footrest up to	\$899
Head Bol	lster) Adjustable h		tic writte			No Upcharge			-	n System - Tip	Resistant with	n non-breaking	footrest up to	\$899
Head Bol STANDARD Footrest	lster Adjustable h Lever			(Standard Lev	/er)	No Upcharge		4000FPX	Fall Preventio	n System - Tip 15, 15-650)	Resistant with	n non-breaking	ı footrest up to	\$899
Head Bol STANDARD Footrest STANDARD	Ister Adjustable h Lever Steel Footre	ead bolster	lard IOA Finish	(Standard Lev	ver)			4000FPX	Fall Preventio (Available on	n System - Tip 15, 15-650) Option			·	s \$899 No Upcharge
Head Bol STANDARD Footrest STANDARD 4000PFL	Ister Adjustable h Lever Steel Footre: Polyester lev	ead bolster st Lever - Stanc	lard IOA Finish or	(Standard Lev	ver)	No Upcharge		4000FPX Continuo STANDARI	Fall Preventio (Available on ous Footrest	n System - Tip 15, 15-650) Option Is footrest - (G	ap between se	eat and footres	·	

4523HS Heated seat only (Heated Back **NOT** offered on Kangaroo)

\$1,359

Suspend Recliner

\$3,80 \$3,80 \$3,817 \$4,006 \$4,195 \$4,377 \$4,566 \$4,755 \$4,937 \$5,126 \$5,308 \$5,497 \$5,686 \$5,868 \$6,190 \$ \$ \$ \$ \$ \$ \$ \$ \$ \$ \$ \$ \$ \$ \$ \$ \$ \$ \$	Produ	uct Code	St	:yle	Ту	pe		Description	1			Dime	nsions		Weight Cap.
COM	628	8s-10	Sus	pend	Recl	iner	Throa Daniti	on Doolinas	Straight Dagle		Ov	erall	Spe	ecific	ZEO Iba
\$\ \ \ \ \ \ \ \ \ \ \ \ \ \ \ \ \ \ \		-	COM require	ment : 7 yds e	ach no repeats	S.	Tiffee Positi	on Recliner	- Straight back		27w x 35/	64d x 44h	sh:18.5	5 sw:22	- 330 lbs.
\$\ \ \ \ \ \ \ \ \ \ \ \ \ \ \ \ \ \ \													•		
Product Code	COM	Grade A	<u>Grade B</u>	<u>Grade C</u>	<u>Grade D</u>	<u>Grade E</u>	<u>Grade F</u>	<u>Grade G</u>	<u>Grade H</u>	<u>Grade I</u>	<u>Grade J</u>	<u>Grade K</u>	<u>Grade L</u>	<u>Grade M</u>	<u>Grade N</u>
Substant	\$3,180	\$3,635	\$3,817	\$4,006	\$4,195	\$4,377	\$4,566	\$4,755	\$4,937	\$5,126	\$5,308	\$5,497	\$5,686	\$5,868	\$6,190
COM requirement : 7 yds each no repeats Back Back Grade Single	Produ	uct Code	St	:yle	Туј	ре		Description	ı			Dime	nsions		Weight Cap.
COM Grade A Grade B Grade C Grade D Grade E Grade E Grade G Grade H Grade H Grade D Grade D Grade D Grade H Grade D	62	8s-11	Sus	pend	Recl	iner	Three Position	•	ecliner - Straight		Ov	erall	Spe	ecific	350 lbs.
\$\pmath\$ \ \ \ \ \ \ \ \ \ \ \ \ \ \ \ \ \ \ \			COM require	ment : 7 yds e	ach no repeat	s.		Back			30w x 39/	'68d x 44h	sh:19	sw:24	_
\$\pmath\$ \ \ \ \ \ \ \ \ \ \ \ \ \ \ \ \ \ \ \															
Product Code Style Suspend Recliner Three Position Behavior Health Sleeper Recliner - Straight Back Suspend Recliner - Straight Back Suspen	<u>COM</u>	Grade A	<u>Grade B</u>	Grade C	<u>Grade D</u>	<u>Grade E</u>	Grade F	Grade G	Grade H	<u>Grade I</u>	<u>Grade J</u>	<u>Grade K</u>	<u>Grade L</u>	Grade M	<u>Grade N</u>
628s-1IPR Suspend Recliner COM requirement : 7 yds each no repeats. Three Position Behavior Health Sleeper Recliner - Straight Back Grade A Grade B Grade C Grade D Grade E Grade E Grade G Grade H Grade I Grade J Grade J Grade K Grade L Grade M Grade N \$6,6004 \$6,459 \$6,641 \$6,830 \$7,019 \$7,201 \$7,390 \$7,579 \$7,761 \$7,950 \$8,132 \$8,321 \$8,510 \$8,692 \$9,014 Uspend Recliner Options TANDARD Upholstered Arm Caps TANDARD Upholstered Arm Caps TANDARD Upholstered Arm Caps In loa Standard Finish - Specify Color A628PEA Polyester Arm Caps - Specify Color 4628PEA Polyester Arm Caps - Artic White \$734 pair TANDARD No Continuous Footrest Option TANDARD No Continuous footrest - (Gap between seat and footrest) No Upcharge 4600CFR Continuous footrest - 10 - 45 and 60 mech (unavailable on IIPR) \$297 4000AHB Adjustable head bolster Three Position Behavior Health Sleeper Recliner - Straight Back \$30w x 39/68d x 44h \$8h:18 sw:24 \$30w x 39/68d x 44h \$8h:18 sw:24 \$461	\$4,749	\$5,204	\$5,386	\$5,575	\$5,764	\$5,946	\$6,135	\$6,324	\$6,506	\$6,695	\$6,877	\$7,066	\$7,255	\$7,437	\$7,759
COM requirement : 7 yds each no repeats. Recliner - Straight Back Re	Produ	uct Code	St	:yle	Туј	ре		Description	า			Dime	nsions		Weight Cap.
COM Grade A Grade B Grade C Grade D Grade E Grade F Grade G Grade H Grade I Grade J Grade K Grade L Grade M Grade N \$6,004 \$6,459 \$6,641 \$6,830 \$7,019 \$7,201 \$7,390 \$7,579 \$7,761 \$7,950 \$8,132 \$8,321 \$8,321 \$8,510 \$8,692 \$9,014 Uspend Recliner Options The Cap Options TANDARD Upholstered Arm Caps TANDARD Upholstered Arm Caps TANDARD Wood Arm Caps In loa Standard Finish - Specify Color A628PEA Polyester Arm Caps - Specify Color A628SA Solid Surface Arm Caps - Artic White TANDARD No Continuous Footrest - (Gap between seat and footrest) TANDARD No Continuous footrest - (Gap between seat and footrest) No Upcharge Head Boster 30W X337 800 X 4441 Grade K Grade L Grade M Grade M Grade M Grade N Standard Holder Standard Finish - Specify Color \$1,540	628	s-11PR	Sus	pend	Recl	iner							Spe	ecific	550 lbs.
\$6,004 \$6,459 \$6,641 \$6,830 \$7,019 \$7,201 \$7,390 \$7,579 \$7,761 \$7,950 \$8,132 \$8,321 \$8,321 \$8,510 \$8,692 \$9,014 \$1,000 \$1			COM require	ment : 7 yds e	each no repeat	S.	recii	ner Straigi	nt Back		30w x 39 _/	'68d x 44h	sh:18	sw:24	
USPEND RECliner Options TANDARD Upholstered Arm Caps TANDARD Wood Arm Caps In Ioa Standard Finish - Specify Color 4628PEA Polyester Arm Caps - Specify Color 4628SSA Solid Surface Arm Caps - Artic White TANDARD Wood Continuous Footrest Option TANDARD No Continuous footrest - (Gap between seat and footrest) 4000CFR Continuous footrest - 10 - 45 and 60 mech (unavailable on 1IPR) Caster Options STANDARD 3" Swivel Locking Casters No Upcharge 4610cls-3 3"cl for 628s-10 or any 10 mech chair \$1,540 4611cls-3 11 style mech not PR with 3" cl \$1,517 Back Style Option STANDARD Straight back option STANDARD Straight back option *Note - Flare back not available on PR models \$189 Head Boster 4000AHB Adjustable head bolster \$123															<u>Grade N</u>
TANDARD Upholstered Arm Caps TANDARD Wood Arm Caps In loa Standard Finish - Specify Color A628PEA Polyester Arm Caps - Specify Color A628SSA Solid Surface Arm Caps - Artic White TANDARD No Continuous footrest - (Gap between seat and footrest) No Upcharge A610cls-3 3" Swivel Locking Casters A610cls-3 3" Cl for 628s-10 or any 10 mech chair \$1,540 A610cls-3 3" Cl for 628s-10 or any 10 mech chair \$1,540 A610cls-3 3" Cl for 628s-10 or any 10 mech chair \$1,540 A610cls-3 3" Swivel Locking Casters A610cls-3 3" Cl for 628s-10 or any 10 mech chair \$1,540 A610cls-3 3" Swivel Locking Casters A610cls-3 3" Cl for 628s-10 or any 10 mech chair \$1,540 A610cls-3 3" Swivel Locking Casters A610cls-3 3" Cl for 628s-10 or any 10 mech chair \$1,540 A610cls-3 3" Cl for 628s-10 or any 10 mech chair \$1,540 A610cls-3 3" Swivel Locking Casters A610cls-3 3" Cl for 628s-10 or any 10 mech chair \$1,540 A610cls-3 3" Swivel Locking Casters A610cls-3 3" Cl for 628s-10 or any 10 mech chair \$1,540 A610cls-3 3" Swivel Locking Casters A610cls-3 3" Cl for 628s-10 or any 10 mech chair \$1,540 A610cls-3 3" Swivel Locking Casters A610cls-3 3" Swivel Locking Caste	\$6,004	\$6,459	\$6,641	\$6,830	\$7,019	\$7,201	\$7,390	\$7,579	\$7,761	\$7,950	\$8,132	\$8,321	\$8,510	\$8,692	\$9,014
TANDARD Upholstered Arm Caps No Upcharge A610cls-3 3"cl for 628s-10 or any 10 mech chair \$1,540 4611cls-3 1" style mech not PR with 3" cl \$1,517 4628PEA Polyester Arm Caps - Specify Color 4628SSA Solid Surface Arm Caps - Artic White STANDARD Straight back option TANDARD No Continuous footrest - (Gap between seat and footrest) No Upcharge Mo Upcharge \$1,540 \$1,517 Back Style Option STANDARD Straight back option A628F Flare back option *Note - Flare back not available on PR models \$189 Head Boster 4000CFR Continuous footrest - 10 - 45 and 60 mech (unavailable on 11PR) \$297 \$1,540 \$4610cls-3 3"cl for 628s-10 or any 10 mech chair \$1,540 \$4611cls-3 1" style mech not PR with 3" cl \$1,517 Back Style Option STANDARD Straight back option No Upcharge Head Boster \$189	Suspend	d Recline	r Options						Caster Option	ons					
TANDARD Wood Arm Caps In loa Standard Finish - Specify Color 4628PEA Polyester Arm Caps - Specify Color 4628SSA Solid Surface Arm Caps - Artic White 5734 pair TANDARD No Continuous footrest - (Gap between seat and footrest) 4000CFR Continuous footrest - 10 - 45 and 60 mech (unavailable on 11PR) No Upcharge 4611cls-3 11 style mech not PR with 3" cl \$1,517 Back Style Option STANDARD Straight back option STANDARD Straight back option *Note - Flare back not available on PR models \$1,817 \$1,517 \$297 \$339 pair \$1,517 \$297 \$4611cls-3 11 style mech not PR with 3" cl \$1,517 \$297 \$339 pair \$4611cls-3 11 style mech not PR with 3" cl \$1,517 \$297 \$339 pair \$4611cls-3 11 style mech not PR with 3" cl \$1,517 \$297 \$339 pair \$4611cls-3 11 style mech not PR with 3" cl \$1,517 \$297 \$4611cls-3 11 style mech not PR with 3" cl \$4611cls-	Arm Cap C	Options							STANDARD	3" Swivel Loc	king Casters			1	No Upcharge
4628PEA Polyester Arm Caps - Specify Color \$339 pair 4628SSA Solid Surface Arm Caps - Artic White \$734 pair STANDARD Straight back option No Upcharge 4628F Flare back option *Note - Flare back not available on PR models \$189 Head Boster 4000CFR Continuous footrest - 10 - 45 and 60 mech (unavailable on 11PR) \$297 **TANDARD No Continuous footrest - 10 - 45 and 60 mech (unavailable on 11PR) \$297	STANDARD) Upholstered	Arm Caps				No Upcharge		4610cls-3	3"cl for 628s-	10 or any 10 m	ech chair			\$1,540
4628SSA Solid Surface Arm Caps - Artic White \$734 pair STANDARD Straight back option No Upcharge Africable on PR models \$189 No Continuous footrest - (Gap between seat and footrest) No Upcharge 4000CFR Continuous footrest - 10 - 45 and 60 mech (unavailable on 11PR) \$297 4000AHB Adjustable head bolster \$123	STANDARD) Wood Arm (Caps In Ioa Stan	dard Finish - S	pecify Color		No Upcharge		4611cls-3	11 style mech	not PR with 3	" cl			\$1,517
Address Option 4628F Flare back option *Note - Flare back not available on PR models TANDARD No Continuous footrest - (Gap between seat and footrest) No Upcharge 4000CFR Continuous footrest - 10 - 45 and 60 mech (unavailable on 11PR) \$297 4000AHB Adjustable head bolster \$123	4628PEA	Polyester Ar	m Caps - Speci	fy Color			\$339	pair	Back Style (Option					
TANDARD No Continuous footrest - (Gap between seat and footrest) No Upcharge Head Boster 4000CFR Continuous footrest - 10 - 45 and 60 mech (unavailable on 11PR) \$297 4000AHB Adjustable head bolster \$123	4628SSA	Solid Surface	e Arm Caps - A	rtic White			\$734	pair	STANDARD	Straight back	option			1	No Upcharge
4000CFR Continuous footrest - 10 - 45 and 60 mech (unavailable on 11PR) \$297 4000AHB Adjustable head bolster \$123	Continuou	s Footrest (Option						4628F	Flare back op	tion *Note - Fl	are back not a	vailable on PR	models	\$189
	STANDARD	No Continuo	us footrest - (G	iap between se	eat and footrest	:)	No Upcharge		Head Bost	er					
Back to Inde	4000CFF	R Continuous f	ootrest - 10 - 4	5 and 60 mech	ı (unavailable o	n 11PR)	\$297		4000AHB	Adjustable he	ead bolster				\$123
Buon to make														Вас	k to Index

Suspend Recliner

Produ	ct Code	St	yle	Ту	pe		Description	ו			Dime	nsions		Weight Cap.
628	3s-15	Susp	pend	Rec	liner	Multi-lock Ba	ack Recliner	- Straight Back		Ov	erall	Spe	ecific	– 550 lbs.
		COM requirer	ment : 7 yds e	ach no repeat	S.			J		32w x 37/	'67d x 45h	sh:18	sw:24	
COM \$4,653	<u>Grade A</u> \$5,108	<u>Grade B</u> \$5,290	<u>Grade C</u> \$5,479	<u>Grade D</u> \$5,668	<u>Grade E</u> \$5,850	<u>Grade F</u> \$6,039	<u>Grade G</u> \$6,228	<u>Grade H</u> \$6,410	<u>Grade I</u> \$6,599	<u>Grade J</u> \$6,781	<u>Grade K</u> \$6,970	<u>Grade L</u> \$7,159	<u>Grade M</u> \$7,341	<u>Grade N</u> \$7,663
Produ	ct Code	St	yle	Ту	pe		Description				Dime	nsions		Weight Cap.
628s-	15-750	Susp	oend	Rec	liner	Bariatric N	1ulti-lock Ba Straight Bad	ck Recliner -		Ove	erall	Spe	ecific	- 750 lbs.
		COM requirer	ment : 8 yds e	ach no repeat	s.	-	750 lbs capa			35w x 38.5	/67d x 45h	sh:18	sw:28	— 730 lbs.
<u>COM</u> \$5,406	<u>Grade A</u> \$5,926	<u>Grade B</u> \$6,134	<u>Grade C</u> \$6,350	<u>Grade D</u> \$6,566	<u>Grade E</u> \$6,774	<u>Grade F</u> \$6,990	Grade G \$7,206	<u>Grade H</u> \$7,414	<u>Grade I</u> \$7,630	<u>Grade J</u> \$7,838	<u>Grade K</u> \$8,054	<u>Grade L</u> \$8,270	<u>Grade M</u> \$8,478	<u>Grade N</u> \$8,846
Suspend	l Recliner	Options -						Caster Opti	ions					
Arm Cap O	ptions							STANDARD	3" Swivel Loc	king Casters				No Upcharge
STANDARD	Upholstered	Arm Caps				No Upcharge		4015cls3	3" central loc	king caster Sta	ndard 15's and	483-15 483-5	0	\$1,560
STANDARD	Wood Arm C	aps In Ioa Stan	dard Finish - S	pecify Color		No Upcharge		4015-750cls-3	3" cl for 15-65	60 and 15-750				\$1,645
4628PEA	Polyester Arr	m Caps - Specif	fy Color			\$339	pair	Back Style	Option					
4628SSA	Solid Surface	Arm Caps - Ar	tic White			\$734	pair	STANDARD	Straight back	option				No Upcharge
Footrest Le	ever							4628F	Flare back op	tion *Note - Fla	are back not a	vailable on PR	models	\$189
STANDARD	Steel Footres	st Lever - Stand	lard IOA Finish	(Standard Lev	er)	No Upcharge		Continuous	Footrest O	ption				
4000PFL	Polyester lev	er standard col	or			\$246		STANDARD	No Continuo	us footrest - (G	ap between se	eat and footres	t)	No Upcharge
4000PFL	Polyester lev	er custom colo	r			\$410		4000CFR	Continuous fo	ootrest - 10 - 4!	5 and 60 mech	1		\$297
Fall Preven	tion System	า						Head Bos	ter					
4000FPX		on System - Tip 25M, 15-650, 15		non-breaking	footrest up t	o \$899		4000AHB	Adjustable he	ead bolster				\$123

Suspend Recliner

\$4.333	Produ	ct Code	St	yle	Ty	/pe		Description	n			Dime	nsions		Weight Cap.
COM Grade A Grade B Grade C Grade D Grade C St.277 St.493 St.910 St.917 St.917 St.918	628	s-20	Susp	pend	Rec	liner	Wallsavor	Raclinar - S	itraight Back		Ov	erall	Spe	ecific	_ 350 lbs
\$4,333			COM requirer	ment : 8 yds e	each no repeat	cs.	wallsavei	Recliner - 3	Traight Dack		32w x 36,	/62d x 41h	sh:18	sw:24	– 330 lbs.
Product Code Style Suspend Recliner Motorized Recliner with Patient Assisted Code Style Suspend Recliner Motorized Recliner with Patient Assisted Silva 37/72.5d x 45h Silva 37/72.	· · · · · · · · · · · · · · · · · · ·		· · · · · · · · · · · · · · · · · · ·	· · · · · · · · · · · · · · · · · · ·	· · · · · · · · · · · · · · · · · · ·				·	·	· · · · · · · · · · · · · · · · · · ·		·		<u>Grade N</u>
Suspend Recliner Motorized Recliner with Patient Assisted COM requirement: 8 yds each no repeats. Lift - Straight Back Lift -	\$4,333	\$4,853	\$5,061	\$5,277	\$5,493	\$5,701	\$5,917	\$6,133	\$6,341	\$6,557	\$6,765	\$6,981	\$7,197	\$7,405	\$7,773
COM requirement : 8 yds each no repeats. Lift - Straight Back Straight B				•		•		Description	n			Dime	nsions		Weight Cap.
COM Grade A Grade B Grade C Grade D Grade E Grade F Grade G Sp. 201	628s	s-25M	Susp	pend	Rec	liner							Spe	ecific	3 50 lbs.
\$7.493 \$8.013 \$8.212 \$8.437 \$8.653 \$8.861 \$9.077 \$9.293 \$9.501 \$9.717 \$9.925 \$10.141 \$10.357 \$10.565 \$10.935 \$	(V		COM requirer	ment : 8 yds e	each no repeat	S.	LIT	rt - Straight I	васк		31w x 37/7	72.5d x 45h			
Arm Cap Options STANDARD Upholstered Arm Caps STANDARD Wood Arm Caps In Ioa Standard Finish - Specify Color A628PEA Polyester Arm Caps - Specify Color 4628SSA Solid Surface Arm Caps - Artic White STANDARD Steel Footrest Lever STANDARD Steel Footrest Lever - Standard IOA Finish (Standard Lever) A000PEL Polyester lever custom color Fall Prevention System 4000PEX Fall Presistant with non-breaking footrest up to \$339 pair A000PEX Fall Prevention System STANDARD Steel Footrest Lever - Tip Resistant with non-breaking footrest up to \$339 pair A000PEX Fall Prevention System STANDARD Steel Footrest Lever - Standard IOA Finish (Standard Lever) A000PEX Fall Prevention System STANDARD Steel Footrest Lever custom color STANDARD Steel Footrest Lever - Standard Color A000PEX Fall Prevention System - Tip Resistant with non-breaking footrest up to \$339 pair A000PEX Fall Prevention System - Tip Resistant with non-breaking footrest up to \$339 pair A000PEX Fall Prevention System - Tip Resistant with non-breaking footrest up to \$339 pair A000PEX Fall Prevention System - Tip Resistant with non-breaking footrest up to \$339 pair A000PEX Fall Prevention System - Tip Resistant with non-breaking footrest up to \$339 pair A000PEX Fall Prevention System - Tip Resistant with non-breaking footrest up to \$339 pair A000PEX Fall Prevention System - Tip Resistant with non-breaking footrest up to \$339 pair A000PEX Fall Prevention System - Tip Resistant with non-breaking footrest up to \$339 pair A000PEX Fall Prevention System - Tip Resistant with non-breaking footrest up to \$339 pair A000PEX Fall Prevention System - Tip Resistant with non-breaking footrest up to \$339 pair A000PEX Fall Prevention Capter Standard Color A000PEX Fall Prevention System - Tip Resistant with non-breaking footrest up to \$339 pair A000PEX Fall Prevention Capter Standard Finish - Specify Color A000PEX Fall Prevention System - Tip Resistant with non-breaking footrest up to \$339 pair A000PEX Fall Prevention Capter Standard Finish - Specify Color \$339 pair															<u>Grade N</u> \$10,933
STANDARD Upholstered Arm Caps STANDARD Wood Arm Caps In loa Standard Finish - Specify Color A628PEA Polyester Arm Caps - Specify Color A628SSA Solid Surface Arm Caps - Artic White STANDARD Steel Footrest Lever - Standard IOA Finish (Standard Lever) A000PEL Polyester lever custom color Fall Prevention System A000PSX Fall Prevention System - Tip Resistant with non-breaking footrest up to STANDARD Wood Arm Caps In loa Standard Finish - Specify Color No Upcharge A020CL-KIT 20 style chair-not motorized 3" wheel A020CL-KIT 20 style chair-not motorized 3" wheel STANDARD Straight back option STANDARD Straight back option STANDARD Straight back option *No Upcharge A628F Flare back option *Note - Flare back not available on PR models STANDARD No Continuous Footrest Option STANDARD No Continuous footrest - (Gap between seat and footrest) No Upcharge A000FEX Fall Prevention System - Tip Resistant with non-breaking footrest up to STANDARD No Adjustable head bolster \$1,64 4020CL-KIT 20 style chair-not motorized 3" wheel STANDARD No Continuous footroized 3" wheel STANDARD No Continuous Footrest Option STANDARD Straight back option STANDARD Straight back option STANDARD Straight back option STANDARD No Continuous footrest - (Gap between seat and footrest) No Upcharge A000FEX Continuous footrest - 10 - 45 and 60 mech STANDARD No Continuous footrest - 10 - 45 and 60 mech STANDARD No Continuous footrest - 10 - 45 and 60 mech STANDARD No Continuous footrest - 10 - 45 and 60 mech STANDARD No Continuous footrest - 10 - 45 and 60 mech STANDARD No Continuous footrest - 10 - 45 and 60 mech STANDARD No Continuous footrest - 10 - 45 and 60 mech STANDARD No Continuous footrest - 10 - 45 and 60 mech STANDARD No Continuous footrest - 10 - 45 and 60 mech STANDARD No Continuous footrest - 10 - 45 and 60 mech STANDARD No Continuous footrest - 10 - 45 and 60 mech STANDARD No Continuous footrest - 10 - 45 and 60 mech	Suspend	l Recliner	Options					ĺ	Caster Opti	ons					
STANDARD Upholstered Arm Caps STANDARD Wood Arm Caps In loa Standard Finish - Specify Color 4628PEA Polyester Arm Caps - Specify Color 4628SSA Solid Surface Arm Caps - Artic White Footrest Lever STANDARD Steel Footrest Lever - Standard IOA Finish (Standard Lever) 4000PFL Polyester lever custom color Fall Prevention System 4000FPX Fall Prevention System - Tip Resistant with non-breaking footrest up to \$1,64 4015-750cls-3 3" cl for 15-650 and 15-750 \$1,64 4020CL-KIT 20 style chair-not motorized 3" wheel \$1,74 \$20 style chair-not motorized 3" wheel \$20 style chair-not motorized 3" wheel \$20 style chair-not motorized 3" wheel \$20 style chai	Arm Cap O	ptions	·						STANDARD	3" Swivel Loc	king Casters			1	No Upcharge
4628PEA Polyester Arm Caps - Specify Color 4628SEA Solid Surface Arm Caps - Artic White Footrest Lever STANDARD Steel Footrest Lever - Standard IOA Finish (Standard Lever) 4000PFL Polyester lever standard color 4000PFL Polyester lever custom color Fall Prevention System 4000FPX Fall Prevention System - Tip Resistant with non-breaking footrest up to \$339 pair \$339 pair \$339 pair \$734 pair STANDARD Straight back option \$18 STANDARD Straight back option *Note - Flare back not available on PR models \$18 Continuous Footrest Option \$18 Continuous Footrest Option \$246 \$246 \$240 \$240 \$240 \$3410 \$4000CFR Continuous footrest - 10 - 45 and 60 mech \$29 \$4000AHB			Arm Caps				No Upcharge		4015-750cls-3	3" cl for 15-65	50 and 15-750				\$1,645
4628SSA Solid Surface Arm Caps - Artic White \$734 pair STANDARD Straight back option No Upcharge STANDARD Steel Footrest Lever - Standard IOA Finish (Standard Lever) No Upcharge 4000PFL Polyester lever standard color \$246 STANDARD No Continuous footrest - (Gap between seat and footrest) No Upcharge 4000PFL Polyester lever custom color \$410 4000CFR Continuous footrest - 10 - 45 and 60 mech \$29 Fall Prevention System - Tip Resistant with non-breaking footrest up to \$899 4000AHB Adjustable head bolster \$12	STANDARD	Wood Arm C	aps In Ioa Stan	dard Finish - S	pecify Color		No Upcharge		4020CL-KIT	20 style chair	-not motorized	d 3" wheel			\$1,741
Footrest Lever STANDARD Steel Footrest Lever - Standard IOA Finish (Standard Lever) No Upcharge 4000PFL Polyester lever standard color 4000PFL Polyester lever custom color Fall Prevention System 4000FX Fall Prevention System - Tip Resistant with non-breaking footrest up to \$899 4628F Flare back option *Note - Flare back not available on PR models \$18 Continuous Footrest Option STANDARD No Continuous footrest - (Gap between seat and footrest) No Upcharge 4000CFR Continuous footrest - 10 - 45 and 60 mech \$29 4000AHB Adjustable head bolster \$12	4628PEA	Polyester Arr	n Caps - Specif	fy Color			\$339	pair	Back Style (Option					
STANDARD Steel Footrest Lever - Standard IOA Finish (Standard Lever) A000PFL Polyester lever standard color 4000PFL Polyester lever custom color Fall Prevention System 4000FPX Fall Prevention System - Tip Resistant with non-breaking footrest up to \$899 Continuous Footrest Option STANDARD No Continuous footrest - (Gap between seat and footrest) No Upcharge 4000CFR Continuous footrest - 10 - 45 and 60 mech \$29 Head Boster 4000AHB Adjustable head bolster \$12	4628SSA	Solid Surface	Arm Caps - Ar	tic White			\$734	pair	STANDARD	Straight back	option			1	No Upcharge
4000PFL Polyester lever standard color \$246 STANDARD No Continuous footrest - (Gap between seat and footrest) No Upcharg 4000PFL Polyester lever custom color \$410 4000CFR Continuous footrest - 10 - 45 and 60 mech \$29 Fall Prevention System 4000FPX Fall Prevention System - Tip Resistant with non-breaking footrest up to \$899 4000AHB Adjustable head bolster \$12	Footrest Le	ever							4628F	Flare back op	otion *Note - Fl	are back not a	vailable on PR	models	\$189
4000FL Polyester lever custom color \$410 4000CFR Continuous footrest - 10 - 45 and 60 mech \$29 Fall Prevention System 4000FPX Fall Prevention System - Tip Resistant with non-breaking footrest up to \$899 4000AHB Adjustable head bolster \$12	STANDARD	Steel Footres	t Lever - Stand	lard IOA Finish	(Standard Lev	/er)	No Upcharge		Continuous	Footrest C	ption				
Fall Prevention System 4000FPX Fall Prevention System - Tip Resistant with non-breaking footrest up to \$899 4000AHB Adjustable head bolster \$12	4000PFL	Polyester leve	er standard col	or			\$246		STANDARD	No Continuo	us footrest - (G	ap between se	eat and footres	it) 1	No Upcharge
4000FPX Fall Prevention System - Tip Resistant with non-breaking footrest up to \$899 4000AHB Adjustable head bolster \$12	4000PFL	Polyester leve	er custom colo	r			\$410		4000CFR	Continuous fo	ootrest - 10 - 4	5 and 60 mech	١		\$297
4. 11.1. 05.4.45 05.0 45 05.0	Fall Preven	tion System	1						Head Bos	ter					
(Available on 25M, 15-650, 15-750)	4000FPX	Fall Prevention	n System - Tip	Resistant with	n non-breaking	footrest up t	o \$899		4000AHB		Adjustable he	ad bolster			\$123
		(Available on	25M, 15-650, 15	5-750)										Bac	k to Index

Suspend Recliner

Produ	uct Code	St	yle	Ty	pe		Description				Dime	ensions		Weight Cap.
628	s-29M	Susp	pend	Rec	liner	IOA Exam Ch	nair - Motorize	ed Lift - Straight		Ov	erall	Spe	ecific	– 650 lbs.
F		COM require	ment : 8 yds e	ach no repeat	cs.		Back			33w x 40,	/72d x 45h		v:23.5 sd:23 neight:32	– 030 lbs.
<u>COM</u> \$9,553	<u>Grade A</u> \$10,073	<u>Grade B</u> \$10,281	<u>Grade C</u> \$10,497	<u>Grade D</u> \$10,713	<u>Grade E</u> \$10,921	<u>Grade F</u> \$11,137	<u>Grade G</u> \$11,353	<u>Grade H</u> \$11,561	<u>Grade I</u> \$11,777	<u>Grade J</u> \$11,985	<u>Grade K</u> \$12,201	<u>Grade L</u> \$12,417	<u>Grade M</u> \$12,625	<u>Grade N</u> \$12,993
Produ	uct Code	St	yle	Ту	pe		Description	1			Dime	ensions		Weight Cap.
628s-	-29M-T	Susp	pend	Rec	liner			rized Lift with		Ov	erall	Spe	ecific	CEO Ilaa
P		COM require	ment : 8 yds e	ach no repeat	cs.		Trendelenbu - Straight Ba	-		33w x 40,	/72d x 45h	1	v:23.5 sd:23 neight:32	— 650 lbs.
<u>COM</u> \$10,214	Grade A \$10,734	<u>Grade B</u> \$10,942	<u>Grade C</u> \$11,158	<u>Grade D</u> \$11,374	<u>Grade E</u> \$11,582	<u>Grade F</u> \$11,798	<u>Grade G</u> \$12,014	<u>Grade H</u> \$12,222	<u>Grade I</u> \$12,438	<u>Grade J</u> \$12,646	<u>Grade K</u> \$12,862	<u>Grade L</u> \$13,078	<u>Grade M</u> \$13,286	<u>Grade N</u> \$13,654
	uct Code	St	yle	Ту	rpe		Description				Dime	ensions		Weight Cap.
628	3s-30	Susp	pend	Rec	liner	Rocker Red	cliner - Staion nylon glide	ary base with		Ov	erall	Spe	ecific	350 lbs.
			,	ach no repeat							,	I		
COM \$4,053	<u>Grade A</u> \$4,508	Grade B \$4,690	<u>Grade C</u> \$4,879	<u>Grade D</u> \$5,068	<u>Grade E</u> \$5,250	<u>Grade F</u> \$5,439	<u>Grade G</u> \$5,628	<u>Grade H</u> \$5,810	<u>Grade I</u> \$5,999	Grade J \$6,181	<u>Grade K</u> \$6,370	<u>Grade L</u> \$6,559	Grade M \$6,741	<u>Grade N</u> \$7,063
Suspend	d Recline	r Options						Caster Opt	ions					
Arm Cap C	Options							STANDARD	3" Swivel Loc	king Casters				No Upcharge
STANDARD) Upholstered	Arm Caps				No Upcharge		4629cls3	29m central l	ock 3" wheel				\$1,548
STANDARD) Wood Arm (Caps In Ioa Stan	dard Finish - S	pecify Color		No Upcharge	:	Back Style	Option					
4628PEA	Polyester Ar	m Caps - Specif	y Color			\$339	pair	STANDARD	Straight back	option				No Upcharge
4628SSA	Solid Surface	e Arm Caps - Ar	tic White			\$734	pair	4628F	Flare back op	tion *Note - Fl	are back not a	vailable on PR	models	\$189
Footrest L	ever * NO	TE: footrest l	ever not mo	torized				Continuous	Footrest C	ption				
STANDARD	Steel Footre	st Lever - Stand	lard IOA Finish	(Standard Lev	/er)	No Upcharge	:	STANDARD	No Continuo	us footrest - (G	ap between se	eat and footres	st)	No Upcharge
4000PFL	Polyester lev	er IOA standard	d colors - Spec	ify Color		\$246	;	4000CFR	Continuous fo	ootrest - 10 - 4	5 and 60 mech	٦		\$297
4000PFL	Polyester lev	er custom colo	r - Specify Cold	or		\$410)	Fall Preve	ention Syste	em				
Stirrups								4000FPX	Fall Prevention	on System - Tip	Resistant with	h non-breaking	g footrest up t	o \$899
46290B1	1 OB Stirrups	- Standard 90 d	egrees (628-2	29M only)		\$2,591	ı		(Available on	29M, 29M-T)				
4629OB2	OB Stirrups	- Standard 180 d	degrees (628-	-29M only)		\$2,591	i I	Head Bos	ter					
								4000AHB	Adjustable he	ead bolster				\$123
													_	

	nd Rec													
	ıct Code		yle	Ту			Description				Dime	nsions		Weight Cap.
628	3s-35 -	Susp	pend	Rec	liner	Glider Recl		ary base with		Ov	erall	Spe	cific	3 50 lbs.
		COM requirer	ment : 7 yds e	ach no repeat	S.		nylon glide:	S		32.5w x 37	/65d x 42h	sh:19.5	sw:23.5	
COM \$3,881	<u>Grade A</u> \$4,336	<u>Grade B</u> \$4,518	<u>Grade C</u> \$4,707	<u>Grade D</u> \$4,896	Grade E \$5,078	<u>Grade F</u> \$5,267	<u>Grade G</u> \$5,456	<u>Grade H</u> \$5,638	<u>Grade I</u> \$5,827	<u>Grade J</u> \$6,009	<u>Grade K</u> \$6,198	<u>Grade L</u> \$6,387	<u>Grade M</u> \$6,569	Grade N \$6,891
	ıct Code		yle	Ту			Description				Dime	nsions		Weight Cap.
628	3s-45	Susp	pend	Rec	liner		burg Recline			Ove	erall	Spe	cific	3 50 lbs.
		COM requirer	ment : 7 yds e	ach no repeat	s.	Opera	ation - Straig	iht Back		35w x 39/	'67d x 45h	sh:19	sw:22	
<u>COM</u> \$4,887	Grade A \$5,342	Grade B \$5,524	<u>Grade C</u> \$5,713	<u>Grade D</u> \$5,902	<u>Grade E</u> \$6,084	<u>Grade F</u> \$6,273	<u>Grade G</u> \$6,462	<u>Grade H</u> \$6,644	<u>Grade I</u> \$6,833	<u>Grade J</u> \$7,015	<u>Grade K</u> \$7,204	<u>Grade L</u> \$7,393	<u>Grade M</u> \$7,575	<u>Grade N</u> \$7,897
Produ	ıct Code	St	yle	Ту	pe		Description				Dime	nsions		Weight Cap.
628	8s-51		oend ment : 7 yds e	Recl ach no repeat		Sleeper Recl	ner with Lay Straight Bac	r Flat Feature - ck			erall /72d x 45h	•	r:23.5 sd:22	– 550 lbs.
<u>COM</u> \$5,509	<u>Grade A</u> \$5,964	Grade B \$6,146	<u>Grade C</u> \$6,335	Grade D \$6,524	<u>Grade E</u> \$6,706	Grade F \$6,895	Grade G \$7,084	<u>Grade H</u> \$7,266	<u>Grade I</u> \$7,455	Grade J \$7,637	<u>Grade K</u> \$7,826	Grade L \$8,015	Grade M \$8,197	<u>Grade N</u> \$8,519
Suspend	d Recliner	Options					1							
Arm Cap C	ptions							Caster Opti	ons					
STANDARD	Upholstered	Arm Caps				No Upcharge		STANDARD	3" Swivel Loc	king Casters			1	No Upcharge
STANDARD	Wood Arm C	aps In Ioa Stan	dard Finish - S	pecify Color		No Upcharge		4040cls-3	40 style chair	3"				\$1,575
4628PEA	Polyester Arr	m Caps - Specif	y Color			\$339	pair	4051cls3	51 central lock	3" and 4" whe	eels			\$1,552
4628SSA	Solid Surface	Arm Caps - Ar	tic White			\$734	pair	Back Style (Option					
Footrest L	ever							STANDARD	Straight back	option			1	No Upcharge
STANDARD	Steel Footres	st Lever - Stand	lard IOA Finish	(Standard Lev	er)	No Upcharge		4628F	Flare back op	tion *Note - Fla	are back not av	ailable on PR	models	\$189
4000PFL	. Polyester lev	er IOA standard	d colors - Speci	ify Color		\$246		Fall Preve	ntion Syste	m				
			r - Spacify Calc)r		\$410		4000FPX	Fall Prevention	n System - Tip	Resistant with	non-breaking	footrest up to	o \$899
4000PFL	Polyester lev	er custom color	- Specify Cold	/1		Ψ		10001171						
	. Polyester lev s Footrest C		- Specify Cold	,1		Ψ 110			(Available on				·	
Continuous	s Footrest C				t)	No Upcharge		Head Bost	(Available on	51)			·	\$123

4000CFR5 Continuous footrest - 50 - 53 mech

\$297

\$ 8,8 \$ 8,6 \$ 8,6 \$ 8,6 \$ 8,8 \$ \$ 8,8 \$ \$ \$ \$ \$ \$ \$ \$ \$ \$ \$ \$ \$ \$ \$ \$ \$ \$	Product Code		Style	Ty	/pe		Description				Dime	nsions		Weight Cap.
COM	628s-51HL		Suspend	Rec	liner	Sleeper Re	cliner with H	ydraulic Lift -		Ove	erall	Spe	cific	EEO lbc
St.		COM req	uirement : 7 yds e	each no repeat	ts.		Straight Bac	sk		33w x 36/	74d x 46h			– 550 lbs.
Suspend Recliner COM requirement : 7 yds each no repeats. Motorized Sleeper - Straight Back Save x 38/72d x 45h Shi20.5 swr23.5 sdr22 S50 lt														<u>Grade N</u> \$10,991
Motorized Skeper - Straight Back Strate St	Product Code		Style	Ty	/pe		Description				Dime	nsions		Weight Cap.
COM requirement: 7 yds each no repeats. Size	628s-51m		Suspend	Rec	liner	Motorizos	d Claanar Ct	traight Back		Ove	erall	Spe	cific	EEO lbc
\$		COM req	uirement : 7 yds e	each no repeat	ts.	Motorizec	a Sieepei – Si	ITAIGHT BACK		32w x 38/	/72d x 45h	sh:20.5 sw	r:23.5 sd:22	– 330 ibs.
628s-SIm-swb Suspend Recliner COM requirement: 7 yds each no repeats. COM requirement: 7 yds each no repeats. COM grade A Grade B Grade C Grade D Grade E Grade F Grade G Grade H Grade I Stock Stoc														<u>Grade N</u> \$9,833
COM requirement : 7 yds each no repeats. Base - Straight Back Save - Save - Straight Back Save - Straight Back Save - Straight B	Product Code		Style	Ту	/pe		Description				Dime	nsions		Weight Cap.
COM requirement : 7 yds each no repeats. Sase - Straight Back 30w x 38/76d x 46h 3h:20.5 sw:23.5 sd:22	628s-51m-swb		Suspend	Rec	liner					Ov	erall	Spe	cific	– 550 lbs.
\$9,004 \$9,459 \$9,641 \$9,830 \$10,019 \$10,201 \$10,390 \$10,579 \$10,761 \$10,950 \$11,132 \$11,321 \$11,510 \$11,692 \$12,000 \$10,000 \$1										,				
Caster Options STANDARD Upholstered Arm Caps STANDARD Wood Arm Caps In Ioa Standard Finish - Specify Color A628PEA Polyester Arm Caps - Specify Color A628SSA Solid Surface Arm Caps - Artic White STANDARD Steel Footrest Lever - Standard IOA Finish (Standard Lever) A000PFL Polyester lever IOA standard colors - Specify Color A000PFL Polyester lever custom color - Specify Color STANDARD Straight back option STANDARD Straight back option STANDARD Straight back option Caster Options STANDARD 3" Swivel Locking Casters No Upcharge 4051cls3 51 central lock 3" and 4" wheels \$1,3 4051cls3 51 central lock 3" and 4" wheels \$1,5 Continuous Footrest Option STANDARD No Continuous footrest - (Gap between seat and footrest) No Upcharge 4000CFR5 Continuous footrest - 50 - 53 mech \$2 \$4000FPX Fall Prevention System - Tip Resistant with non-breaking footrest up to \$8 (Available on 51m, 51HL, 51swb) Head Boster	· · · · · · · · · · · · · · · · · · ·			· · · · · · · · · · · · · · · · · · ·	<u> </u>	<u> </u>		·						<u>Grade N</u> \$12,014
STANDARD Upholstered Arm Caps STANDARD Wood Arm Caps In Ioa Standard Finish - Specify Color A628PEA Polyester Arm Caps - Specify Color A628SSA Solid Surface Arm Caps - Artic White STANDARD Steel Footrest Lever STANDARD Steel Footrest Lever - Standard IOA Finish (Standard Lever) A000PFL Polyester lever IOA standard colors - Specify Color A000PFL Polyester lever custom color - Specify Color STANDARD Straight back option STANDARD Straight back option STANDARD Straight back option No Upcharge STANDARD STANDARD STANDARD STANDARD Straight back option No Upcharge STANDARD STANDARD STANDARD STANDARD STANDARD Straight back option No Upcharge STANDARD S	Suspend Rec	iner Optio	าร											
STANDARD Wood Arm Caps In loa Standard Finish - Specify Color 4628PEA Polyester Arm Caps - Specify Color 4628SSA Solid Surface Arm Caps - Artic White 5734 pair STANDARD Steel Footrest Lever - Standard IOA Finish (Standard Lever) 4000PFL Polyester lever IOA standard colors - Specify Color 4000PFL Polyester lever custom color - Specify Color 4000PFL Polyester lever custom color - Specify Color 500CENTANDARD Steel Footrest Lever - Standard IOA Finish (Standard Lever) 4000PFL Polyester lever IOA standard colors - Specify Color 4000PFL Polyester lever custom color - Specify Color 500CENTANDARD Straight back option 500CENTANDARD Straight back option 500CENTANDARD No Continuous footrest - (Gap between seat and footrest) 500CENTANDARD No Continuous footrest - 50 - 53 mech 4000CFRS Continuous footrest - 50 - 53 mech 500CENTANDARD Straight back option 500CENTANDARD STRAIGHT BACK OPTION STRAIGHT BAC	rm Cap Options						1	Caster Opti	ons					
4628PEA Polyester Arm Caps - Specify Color 4628SSA Solid Surface Arm Caps - Artic White 500trest Lever STANDARD Steel Footrest Lever - Standard IOA Finish (Standard Lever) 4000PFL Polyester lever IOA standard colors - Specify Color 4000PFL Polyester lever custom color - Specify Color 500trest Lever 4000PFL Polyester lever custom color - Specify Color 500trest Lever 500trest Option 500trest Lever 500trest Option 500trest Lever 500trest Option 500trest Option 500trest Lever 500trest Lever 500trest Option 500trest Option 500trest Lever 500trest Option 500trest Lever 500trest Option 500trest Option 500trest Lever 500trest Option 500trest	STANDARD Uphols	tered Arm Caps				No Upcharge		STANDARD	3" Swivel Loc	king Casters			1	No Upcharge
Continuous Footrest Option STANDARD Steel Footrest Lever - Standard IOA Finish (Standard Lever) 4000PFL Polyester lever custom color - Specify Color STANDARD Straight back option	STANDARD Wood	Arm Caps In Ioa S	Standard Finish - S	Specify Color		No Upcharge		4051hl-cls3	HL-51 central	lock 3" and 4"	wheels			\$1,357
STANDARD Steel Footrest Lever - Standard IOA Finish (Standard Lever) 4000PFL Polyester lever IOA standard colors - Specify Color 4000PFL Polyester lever custom color - Specify Color 4000PFL Polyester lever c	4628PEA Polyest	er Arm Caps - Sp	ecify Color			\$339	pair	4051cls3	51 central lock	3" and 4" whe	eels			\$1,552
STANDARD Steel Footrest Lever - Standard IOA Finish (Standard Lever) 4000PFL Polyester lever IOA standard colors - Specify Color 4000PFL Polyester lever custom color - Specify Color \$410 Sack Style Option STANDARD Straight back option No Upcharge 4000CFR5 Continuous footrest - 50 - 53 mech 4000CFR5 Continuous footrest - 50 - 53 mech 4000CFR5 Continuous footrest - 50 - 53 mech \$246 Fall Prevention System 4000CFR5 Continuous footrest - 50 - 53 mech \$246 Fall Prevention System - Tip Resistant with non-breaking footrest up to \$8 (Available on 51m, 51HL, 51swb) Head Boster	4628SSA Solid S	urface Arm Caps	- Artic White			\$734	pair	Continuous	Footrest O	ption				
4000PFL Polyester lever IOA standard colors - Specify Color \$246 4000PFL Polyester lever custom color - Specify Color \$410 ack Style Option STANDARD Straight back option No Upcharge Fall Prevention System 4000FPX Fall Prevention System - Tip Resistant with non-breaking footrest up to \$8 (Available on 51m, 51HL, 51swb) Head Boster	ootrest Lever							STANDARD	No Continuou	s footrest - (G	ap between se	at and footres	t) I	No Upcharge
4000PFL Polyester lever custom color - Specify Color \$410 4000FPX Fall Prevention System - Tip Resistant with non-breaking footrest up to \$8 (Available on 51m, 51HL, 51swb) STANDARD Straight back option No Upcharge Head Boster	STANDARD Steel F	ootrest Lever - S	andard IOA Finish	n (Standard Lev	ver)	No Upcharge		4000CFR5	Continuous fo	otrest - 50 - 5	3 mech			\$297
Stack Style Option (Available on 51m, 51HL, 51swb) STANDARD Straight back option No Upcharge Head Boster	4000PFL Polyest	er lever IOA star	dard colors - Spec	cify Color		\$246		Fall Preve	ntion Syste	m				
STANDARD Straight back option No Upcharge Head Boster	4000PFL Polyest	er lever custom	color - Specify Col	or		\$410		4000FPX	Fall Preventio	n System - Tip	Resistant with	non-breaking	footrest up t	o \$899
	Back Style Option	1							(Available on	51m, 51HL, 51sv	vb)			
4628F Flare back option *Note - Flare back not available on PR models \$189 4000AHB Adjustable head bolster \$1	STANDARD Straigh	t back option				No Upcharge		Head Bos	ter					
	STANDARD Straigh	•												

Suspe	nd Rec	liner												
	uct Code		tyle		rpe		Description				Dime	nsions		Weight Cap.
628	Bs-52	Sus	pend	Rec	liner	Sleeper Red		endelenburg -		Ov	erall	Spe	ecific	– 550 lbs.
		COM require	ment : 7 yds e	each no repeat	S.		Straight Bac	ck		32w x 37,	/72d x 45h	sh:18 sw:	23.5 sd:22	330 163.
COM	<u>Grade A</u>	<u>Grade B</u>	Grade C	<u>Grade D</u>	<u>Grade E</u>	<u>Grade F</u>	Grade G	<u>Grade H</u>	<u>Grade I</u>	<u>Grade J</u>	<u>Grade K</u>	<u>Grade L</u>	Grade M	<u>Grade N</u>
\$6,108	\$6,563	\$6,745	\$6,934	\$7,123	\$7,305	\$7,494	\$7,683	\$7,865	\$8,054	\$8,236	\$8,425	\$8,614	\$8,796	\$9,118
Produ	uct Code	St	tyle	Ту	pe pe		Description				Dime	nsions		Weight Cap.
628s	s-52HL	Sus	pend	Rec	liner		liner with Hyo and Trendele	draulic Vertical		Ov	erall	Spe	ecific	– 550 lbs.
		COM require	ment : 8 yds e	each no repeat	cs.	LIIC	- Straight Ba	-		32.55w x 3	9/74d x 48h		v:23.5 sd:22 neight:32	_ 330 ibs.
<u>COM</u>	Grade A	<u>Grade B</u>	<u>Grade C</u>	Grade D	Grade E	<u>Grade F</u>	<u>Grade G</u>	<u>Grade H</u>	<u>Grade I</u>	<u>Grade J</u>	<u>Grade K</u>	<u>Grade L</u>	<u>Grade M</u>	<u>Grade N</u>
\$9,751	\$10,271	\$10,479	\$10,695	\$10,911	\$11,119	\$11,335	\$11,551	\$11,759	\$11,975	\$12,183	\$12,399	\$12,615	\$12,823	\$13,191
Produ	uct Code	St	tyle	Ту	rpe		Description				Dime	nsions		Weight Cap.
628	s-52m	Sus	pend	Rec	liner	Motorize	ed Sleeper Re	cliner with		Ov	erall	Spe	ecific	– 550 lbs.
		COM require	ment : 7 yds e	each no repeat	s.	Trendel	lenburg - Stra	aight Back		32w x 37,	/72d x 45h	sh:18 sw:	23.5 sd:22	
COM \$7,183	Grade A \$7,638	Grade B \$7,820	Grade C \$8,009	<u>Grade D</u> \$8,198	Grade E \$8,380	<u>Grade F</u> \$8,569	Grade G \$8,758	Grade H \$8,940	<u>Grade I</u> \$9,129	Grade J \$9,311	<u>Grade K</u> \$9,500	<u>Grade L</u> \$9,689	Grade M \$9,871	<u>Grade N</u> \$10,193
Suspend	d Recline	r Options												
Arm Cap C	Options						1	Caster Opti	ions					
STANDARD) Upholstered	Arm Caps				No Upcharge		STANDARD	3" Swivel Loc	king Casters			1	No Upcharge
STANDARD	Wood Arm (Caps In Ioa Stan	ıdard Finish - S	pecify Color		No Upcharge		4052cls3	52 central loc	k 3" and 4" wh	eels			\$1,552
4628PEA	A Polyester Ar	m Caps - Speci	fy Color			\$339	pair	4052hl-cls3	HL-52 centra	l lock 3" and 4'	' wheels			\$1,357
4628SSA	Solid Surface	e Arm Caps - Aı	rtic White			\$734	pair	Back Style	Option					
Footrest L	ever							STANDARD	Straight back	option			1	No Upcharge
STANDARD	Steel Footre	st Lever - Stand	dard IOA Finish	(Standard Lev	ver)	No Upcharge		4628F	Flare back op	tion *Note - Fl	are back not a	vailable on PR	models	\$189
4000PFL	Polyester lev	ver IOA standar	d colors - Spec	cify Color		\$246		Fall Preve	ention Syste	em				
4000PFL	Polyester lev	ver custom colo	r - Specify Col	or		\$410		4000FPX	Fall Prevention	on System - Tip	Resistant with	non-breaking	footrest up t	o \$899
Continuous	s Footrest (Option							(Available on	52, 52m, 52HL	.)			
STANDARD	No Continuo	us footrest - (G	ap between se	eat and footres	t)	No Upcharge		Head Bos	ter					
							I .							

4000CFR5 Continuous footrest - 50 - 53 mech

4000AHB Adjustable head bolster

Suspend Recliner

Product Code	St	yle	Ту	pe		Description				Dime	nsions		Weight Cap.
628s-53	Sus	oend	Rec	liner	Clialan Claan	D li C	turiolet De els		Ove	erall	Spe	cific	EEO II
	COM require	ment : 7 yds e	each no repeat	s.	Glider Sleep	oer Recliner - S	traignt Back		32w x 37/	72d x 46h	sh:18 sw	:24 sd:22	— 550 lbs.
COM Grade	A <u>Grade B</u>	<u>Grade C</u>	<u>Grade D</u>	<u>Grade E</u>	<u>Grade F</u>	<u>Grade G</u>	<u>Grade H</u>	<u>Grade I</u>	<u>Grade J</u>	<u>Grade K</u>	<u>Grade L</u>	<u>Grade M</u>	<u>Grade N</u>
\$6,024 \$6,479	\$6,661	\$6,850	\$7,039	\$7,221	\$7,410	\$7,599	\$7,781	\$7,970	\$8,152	\$8,341	\$8,530	\$8,712	\$9,034
Product Code	St	yle	Ту	pe		Description				Dime	nsions		Weight Cap.
628s-09M-750	Sus	pend	Rec	liner	Motorized Ba	ariatric Assist T - Straight Bacl			Ove	erall	Spe	cific	– 750 lbs.
	COM require	ment : 9 yds e	ach no repeat	s.		- 750 lb capcit			34.5w x 37	/76d x 46h	sh:18 sv	w:28.25	— 750 lb3.
							,	*Can not	have duel fold	ling arms		ght:32	
COM Grade		<u>Grade C</u>	<u>Grade D</u>	<u>Grade E</u>	<u>Grade F</u>	<u>Grade G</u>	<u>Grade H</u>	<u>Grade I</u>	<u>Grade J</u>	<u>Grade K</u>	<u>Grade L</u>	<u>Grade M</u>	<u>Grade N</u>
\$8,959 \$9,54 <i>4</i>	\$9,778	\$10,021	\$10,264	\$10,498	\$10,741	\$10,984	\$11,218	\$11,461	\$11,695	\$11,938	\$12,181	\$12,415	\$12,829

Suspend Recliner Options

Arm Cap Options		Caster Options	
STANDARD Upholstered Arm Caps	No Upcharge	STANDARD 3" Swivel Locking Casters No U	Jpcharge
STANDARD Wood Arm Caps In Ioa Standard Finish - Specify Color	No Upcharge	4053cls3 53 central lock 3" and 4" wheels	\$1,125
4628PEA Polyester Arm Caps - Specify Color	\$339 pair	4009cls 09 central lock kit 3" wheel	\$1,618
4628SSA Solid Surface Arm Caps - Artic White	\$734 pair	Back Style Option	
Footrest Lever		STANDARD Straight back option No U	Jpcharge
STANDARD Steel Footrest Lever - Standard IOA Finish (Standard Lever)	No Upcharge	4628F Flare back option *Note - Flare back not available on PR models	\$189
4000PFL Polyester lever IOA standard colors - Specify Color	\$246	Fall Prevention System	
4000PFL Polyester lever custom color - Specify Color	\$410	4000FPX Fall Prevention System - Tip Resistant with non-breaking footrest up to	\$899
Continuous Footrest Option		(Available on 53)	
STANDARD No Continuous footrest - (Gap between seat and footrest)	No Upcharge	Head Boster	
4000CFR5 Continuous footrest - 50 - 53 mech	\$297	4000AHB Adjustable head bolster	\$123



Gliders

Annina Glider

Produ	uct Code	St	yle	Ty	rpe		Description				Dime	nsions		Weight Cap.
40	8-60	Anı	nina	Gli	der	Clida	Ctationom.	Dana		Ove	erall	Spe	ecific	750 lb a
		COM require	ment : 7 yds e	each no repeat	S.	Gliae	er - Stationary	Base		43h x 28	3w x 31d	sh: 18	SW: 22	– 350 lbs.
<u>COM</u> \$2,844	Grade A \$3,299	<u>Grade B</u> \$3,481	<u>Grade C</u> \$3,670	Grade D \$3,859	Grade E \$4,041	<u>Grade F</u> \$4,230	Grade G \$4,419	Grade H \$4,601	<u>Grade I</u> \$4,790	<u>Grade J</u> \$4,972	Grade K \$5,161	<u>Grade L</u> \$5,350	Grade M \$5,532	<u>Grade N</u> \$5,854
Produ	uct Code	St	yle	Ту	pe		Description				Dime	nsions		Weight Cap.
408	-60SB	Anı	nina	Gli	der	Clia	er with Swivel	Dana		Ove	erall	Spe	ecific	– 350 lbs.
(5	COM require	ment : 7 yds e	each no repeat	S.	Gilde	er with Swiver	БаSe		43h x 28	w x 30d	sh: 18	SW: 22	- 350 IDS.
<u>COM</u> \$3,033	<u>Grade A</u> \$3,488	Grade B \$3,670	<u>Grade C</u> \$3,859	<u>Grade D</u> \$4,048	<u>Grade E</u> \$4,230	<u>Grade F</u> \$4,419	<u>Grade G</u> \$4,608	<u>Grade H</u> \$4,790	<u>Grade I</u> \$4,979	<u>Grade J</u> \$5,161	<u>Grade K</u> \$5,350	<u>Grade L</u> \$5,539	Grade M \$5,721	Grade N \$6,043
	uct Code		yle		rpe		Description				Dime	nsions		Weight Cap.
40	8-63	Anı	nina	Gli	der	Glider with M	Iulti-Lock Back	k - Stationary		Ove	erall	Spe	ecific	- 350 lbs.
		COM require	ment : 7 yds e	each no repeat	S.		Base			43h x 28	3w x 31d	sh: 18	SW: 22	
<u>COM</u> \$3,177	Grade A \$3,632	<u>Grade B</u> \$3,814	<u>Grade C</u> \$4,003	<u>Grade D</u> \$4,192	<u>Grade E</u> \$4,374	<u>Grade F</u> \$4,563	<u>Grade G</u> \$4,752	<u>Grade H</u> \$4,934	<u>Grade I</u> \$5,123	<u>Grade J</u> \$5,305	<u>Grade K</u> \$5,494	Grade L \$5,683	<u>Grade M</u> \$5,865	<u>Grade N</u> \$6,187
\$3,177 Annina (\$3,632 Glider Op	\$3,814						\$4,934	\$5,123					
\$3,177 Annina (\$3,632	\$3,814							\$5,123					
\$3,177 Annina (Arm Cap	\$3,632 Glider Op	\$3,814 otions					\$4,752	\$4,934 Powderco	\$5,123	\$5,305	\$5,494	\$5,683	\$5,865	
\$3,177 Annina (Arm Cap STANDARD	\$3,632 Glider Op Options Upholstered	\$3,814 otions	\$4,003	\$4,192	\$4,374	\$4,563	\$4,752	\$4,934 Powderco	\$5,123 Pat Color Powder coated	\$5,305	\$5,494	\$5,683	\$5,865 lic, and Special (\$6,187
\$3,177 Annina (Arm Cap STANDARD 4408MPA	\$3,632 Glider Op Options Upholstered Wood Arm C	\$3,814 Dtions Arm Caps	\$4,003 dard Finish - S	\$4,192	\$4,374	\$4,563 No Upcharge	\$4,752	\$4,934 Powderco	\$5,123 Pat Color Powder coated	\$5,305 base in standard	\$5,494	\$5,683	\$5,865 lic, and Special (\$6,187 Gi No Upcharge
\$3,177 Annina (Arm Cap STANDARD 4408MPA 4408PEA	\$3,632 Glider Op Options Oupholstered Wood Arm C	\$3,814 Otions Arm Caps Caps In Ioa Stan	\$4,003 dard Finish - S y Color	\$4,192 Specify Finish C	\$4,374 olor	\$4,563 No Upcharge No Upcharge	\$4,752	\$4,934 Powderco	\$5,123 Pat Color Powder coated	\$5,305 base in standard	\$5,494	\$5,683	\$5,865 lic, and Special (\$6,187 Gi No Upcharge
\$3,177 Annina (Arm Cap STANDARD 4408MPA 4408PEA 4408SSA	\$3,632 Glider Options Dupholstered Wood Arm C Polyester Ar Flat Solid Su	\$3,814 OTIONS Arm Caps Caps In Ioa Stan m Caps - Specif	\$4,003 dard Finish - S y Color - Artic White	\$4,192 Specify Finish C	\$4,374 olor Cont	\$4,563 No Upcharge No Upcharge \$339	\$4,752 pair service	\$4,934 Powderco STANDARD 4000CPF	\$5,123 Pat Color Powder coated	\$5,305 base in standard stom powderce	\$5,494	\$5,683	\$5,865 lic, and Special (\$6,187 Gi No Upcharge
\$3,177 Annina (Arm Cap STANDARD 4408MPA 4408PEA 4408SSA	\$3,632 Glider Options Dupholstered Wood Arm C Polyester Ar Flat Solid Su	\$3,814 OTIONS Arm Caps Caps In Ioa Stan m Caps - Specif rface Arm Caps	\$4,003 dard Finish - S y Color - Artic White	\$4,192 Specify Finish C	\$4,374 olor Cont	\$4,563 No Upcharge No Upcharge \$339 act Customer S	\$4,752 pair service	Powderco STANDARD 4000CPF	\$5,123 Pat Color Powder coated 4000CPF Custok out Optic	\$5,305 base in standard stom powderce	\$5,494 colors: Black, Wi pat finish upch	\$5,683	\$5,865 lic, and Special (\$6,187 Gi No Upcharge

Back to Index

\$231

Base Options

STANDARD Stationary Base w/ Nylon Glides (Excluding SWB)

No Upcharge

4063GLO Glider lock-out (stops glider motion)

Annina Glider

Produ	ıct Code	St	yle	Туј	ре		Description				Dime	nsions		Weight Cap.
40	8-64	Anı	nina	Glic	ler	Glidar D	ecliner with Ca	octor Paca		Ove	erall	Spe	ecific	– 350 lbs.
		COM require	ment : 7 yds e	ach no repeats	5.	Glider Re	ecimer with Ca	aster base		29w x 34/	/39d x 40h	sh: 18	SW: 22	- 330 lbs.
<u>COM</u> \$4,020	<u>Grade A</u> \$4,475	<u>Grade B</u> \$4,657	<u>Grade C</u> \$4,846	<u>Grade D</u> \$5,035	<u>Grade E</u> \$5,217	<u>Grade F</u> \$5,406	<u>Grade G</u> \$5,595	<u>Grade H</u> \$5,777	<u>Grade I</u> \$5,966	<u>Grade J</u> \$6,148	<u>Grade K</u> \$6,337	<u>Grade L</u> \$6,526	<u>Grade M</u> \$6,708	<u>Grade N</u> \$7,030
Annina (Glider Op	tions												
Arm Cap	Options							Powderco	oat Color					
STANDARD	Upholstered A	Arm Caps				No Upcharge		STANDARD	Powder coated	base in standard	colors: Black, W	hite, Silver Metal	lic, and Special (3 No Upcharge
4408MPA	Wood Arm C	aps In Ioa Stan	dard Finish - S	pecify Finish Co	olor	No Upcharge		4000CPF	4000CPF Cu	stom powderc	oat finish upch	narge per color	- NET	\$443
4408PEA	Polyester Arn	n Caps - Specif	fy Color			\$339	pair	Base Opt	ions					
4408SSA	Flat Solid Sur	face Arm Caps	- Artic White		Conta	act Customer S	Service	STANDARD	Stationary Ba	ase w/ Nylon G	lides (Excludin	g SWB)		No Upcharge
4408PSS	Solid Surface	Arm Caps - Ar	tic White Or G	rey (New Style	e) Conta	act Customer S	Service	Glider Lo	ck out Optio	on				
Footrest L	ever							4060GLO	Glider lock-ou	ut (stops glide	r motion)			\$162
STANDARD	Steel Footres	t Lever - Stand	lard IOA Finish	(Standard Lev	er)	No Upcharge								
4000PFL	. Polyester leve	er IOA standard	d colors - Spec	ify Color		\$246								
4000PFL	. Polyester leve	er custom colo	r - Specify Cold	or		\$410	,						Вас	ck to Index

Cama Glider

Produ	uct Code	St	yle	Τ _λ	/pe		Description				Dime	nsions		Weight Cap.
108	8-60	Са	ma	Gli	der		Glider			Ove	erall	Spe	cific	– 350 lbs.
		COM require	ment : 6 yds e	each no repeat	ts.		Glider			25.5w x 3	31d x 44h	sh: 18	SW: 22	– 330 lbs.
COM \$3,679	<u>Grade A</u> \$4,069	<u>Grade B</u> \$4,225	<u>Grade C</u> \$4,387	<u>Grade D</u> \$4,549	<u>Grade E</u> \$4,705	<u>Grade F</u> \$4,867	<u>Grade G</u> \$5,029	<u>Grade H</u> \$5,185	<u>Grade I</u> \$5,347	<u>Grade J</u> \$5,503	<u>Grade K</u> \$5,665	<u>Grade L</u> \$5,827	<u>Grade M</u> \$5,983	<u>Grade N</u> \$6,259
108-	-60ot	Ca	ma	Otto	oman	Ottoman - N	1etal Legs stan	dard Powder		Ove	erall	Spe	cific	750 !!
		COM require	ment : 1 yds ea	ach no repeat	S.		Coated			16 w x 22	2 d x 15 h	N	/A	– 350 lbs.
f	==													
COM	<u>Grade A</u>	<u>Grade B</u>	Grade C	Grade D	<u>Grade E</u>	<u>Grade F</u>	Grade G	<u>Grade H</u>	<u>Grade I</u>	<u>Grade J</u>	<u>Grade K</u>	<u>Grade L</u>	<u>Grade M</u>	<u>Grade N</u>
\$1,619	\$1,684	\$1,710	\$1,737	\$1,764	\$1,790	\$1,817	\$1,844	\$1,870	\$1,897	\$1,923	\$1,950	\$1,977	\$2,003	\$2,049
108-60	ot-wood	Са	ma	Otto	oman	Ott		l £::-		Ove	erall	Spe	cific	750 II
/-/		COM require	ment : 1 yds ea	ach no repeat	s.	Ottoman - v	Vood Legs star	ndard finishes		16 w x 22	2 d x 15 h	N	/A	– 350 lbs.
												I		
<u>COM</u> \$1,829	<u>Grade A</u> \$1,894	<u>Grade B</u> \$1,920	<u>Grade C</u> \$1,947	<u>Grade D</u> \$1,974	<u>Grade E</u> \$2,000	<u>Grade F</u> \$2,027	<u>Grade G</u> \$2,054	<u>Grade H</u> \$2,080	<u>Grade I</u> \$2,107	<u>Grade J</u> \$2,133	<u>Grade K</u> \$2,160	<u>Grade L</u> \$2,187	<u>Grade M</u> \$2,213	<u>Grade N</u> \$2,259
\$1,829		\$1,920												

Cama Gilder Options

Arm Cap Options

No Upcharge STANDARD Fully Upholstered Arms 4000-108P Polyester Arm Caps - Specify Color \$339 pair 4108MPA Wood Arm Caps In Ioa Standard Finish - Specify Finish Color \$405 pair Contact Customer Service 4108SSA Solid Surface Arm Caps - Artic White

Leg Options

STANDARD Powder coated base in standard IOA colors - must specify finish No Upcharge 4000CPF Custom powdercoat finish upcharge per color - NET \$164 STANDARD Wood legs in IoA standard finish - Must Specify Finish No Upcharge \$315 4000CWF Custom wood finish per color - NET

Kangaroo Glider

Produ	uct Code	St	yle	Ty	/pe		Description				Dime	nsions		Weight Cap.
52	3-60	Kanç	garoo	Gli	der		Blider - No recl	ino		Ov	erall	Spe	ecific	– 350 lbs.
		COM require	ment : 8 yds e	each no repeat	ts.	G	nider - No reci	me		26w x 3	1d x 46h	22sw x 2	Osd x 19sh	– 330 lbs.
<u>COM</u>	<u>Grade A</u>	<u>Grade B</u>	<u>Grade C</u>	<u>Grade D</u>	<u>Grade E</u>	<u>Grade F</u>	<u>Grade G</u>	<u>Grade H</u>	<u>Grade I</u>	<u>Grade J</u>	<u>Grade K</u>	<u>Grade L</u>	<u>Grade M</u>	<u>Grade N</u>
\$3,307	\$3,827	\$4,035	\$4,251	\$4,467	\$4,675	\$4,891	\$5,107	\$5,315	\$5,531	\$5,739	\$5,955	\$6,171	\$6,379	\$6,747
Kangard	oo Glider	Options												
Arm Cap	Options	·						Casters						
STANDARE) Upholstered	Arm Caps				No Upcharge	:	STANDARD	2" Swivel Loc	king Casters			1	No Upcharge
STANDARE) Wood Arm C	Caps In Ioa Stan	dard Finish - S	pecify Color		No Upcharge			More Caster o	options availab	le in Options /	Accessories		
4523PEA	A Polyester Arr	m Caps - Specit	fy Color			\$339	pair							
4523SS <i>A</i>	Solid Surface	Arm Caps - Ar	tic White		Contact Cus	tomer Service		Continuo	us Footrest	Option				
								STANDARD	No Continuo	ıs footrest - (G	ap between se	eat and footres	it) I	No Upcharge
Head Bo	lster							4000CFR	Continuous fo	ootrest - 10 - 4	and 60 mech	1		\$297
STANDARE) Adjustable h	ead bolster				No Upcharge								
								Heated S	eat					
								4523HS	Heated seat o	only (Heated Ba	ack NOT offere	ed on Kangaro	0)	\$1,359



Sleeper Sofas and Chairs

Stay 88 Sleeper

	uct Code	•	yle	Ту	/pe		Description				Dimer	sions		Weight Cap.
570)n-88	Sta	y 88	Slee	eper		Cleans :: Ch			Ov	erall	Spe	cific	
		COM require	ment : 7 yds e	ach no repeat	rs.		Sleeper Chair	r		32.5w x 37	7/72d x 34h		n:18h sd:18 epth: 74d	– 550 lbs.
<u>COM</u> \$5,419	<u>Grade A</u> \$5,874	<u>Grade B</u> \$6,056	<u>Grade C</u> \$6,245	<u>Grade D</u> \$6,434	<u>Grade E</u> \$6,616	<u>Grade F</u> \$6,805	<u>Grade G</u> \$6,994	<u>Grade H</u> \$7,176	<u>Grade I</u> \$7,365	<u>Grade J</u> \$7,547	<u>Grade K</u> \$7,736	<u>Grade L</u> \$7,925	Grade M \$8,107	<u>Grade N</u> \$8,429
Produ	uct Code	St	yle	Ту	/pe		Description				Dimer	sions		Weight Cap.
570r	n-88-2	Sta	y 88	Slee	eper	Class	ar Chair Tura	Contor		Ov	erall	Spe	cific	550 lbs. each
		COM require	ment : 9 yds e	ach no repeat	cs.	Sleep	er Chair - Two	Seater		59.5 w x 3	36d x 38h	sw:27w sh:18h sd:18 sleep Depth: 74d each seat		seat
<u>COM</u>	<u>Grade A</u>	<u>Grade B</u>	<u>Grade C</u>	<u>Grade D</u>	<u>Grade E</u>	<u>Grade F</u>	<u>Grade G</u>	<u>Grade H</u>	<u>Grade I</u>	<u>Grade J</u>	<u>Grade K</u>	<u>Grade L</u>	<u>Grade M</u>	<u>Grade N</u>
\$8,304	\$8,889	\$9,123	\$9,366	\$9,609	\$9,843	\$10,086	\$10,329	\$10,563	\$10,806	\$11,040	\$11,283	\$11,526	\$11,760	\$12,174
Produ	uct Code	St	yle	Ту	/pe		Description				Dimer	sions		Weight Cap.
570n-	-88-P60	Sta	y 88	Slee	eper		Sleeper Chair 6	50		Ov	erall	Spe	cific	– 550 lbs.
- F		COM require	ment : 10 yds	each no repea	ets.		леерег Спап С			60w x 3	36d x 38h		h:18h sd:18 epth: 74d	_ 330 ibs.
<u>COM</u> \$6,809	Grade A \$7,459	Grade B \$7,719	<u>Grade C</u> \$7,989	Grade D \$8,259	<u>Grade E</u> \$8,519	<u>Grade F</u> \$8,789	<u>Grade G</u> \$9,059	<u>Grade H</u> \$9,319	<u>Grade I</u> \$9,589	<u>Grade J</u> \$9,849	<u>Grade K</u> \$10,119	<u>Grade L</u> \$10,389	<u>Grade M</u> \$10,649	<u>Grade N</u> \$11,109
Stay 88	Sleeper	Options												
Arm Cap C	Options							Leg/Cast	er Options					
STANDARD	Fully Uphols	tered Arms				No Upcharge		STANDARD	Heavy Duty S	wivel-locking (Casters		No Upcharge	9
4573PEA	Polyester Ar	m Caps - Specif	y Color			\$339	pair	4088cls3	central lock 5	70-88 and 570	n-88 3" wheel		\$2,24	5
4570SSA	Solid Surface	e Arm Caps - Ar	tic White		Contact Cus	stomer Service								
Front Pa	nel Options													
	Upholstered	Kick Panel (star	ndard)			No Upcharge								
	•	Drawer each			Contact Cus	tact Customer Service								
	Laminate Kick Panel Con					I Itact Customer Service								
	Laminate Dra				Contact Customer Service Contact Customer Service								Вас	ck to Index

Cama Sleeper

Produ	ıct Code	St	yle	Ty	/pe		Description				Dime	nsions		Weight Cap.
1	10	Ca	ma	Slee	eper			ith rear shelf, the standard		Ov	erall	Spe	ecific	– 1000 lbs.
		COM require	ment : 13 yds (each no repea	ts.		minate color			89w x 3	34d x 31h	sh: 18 SW:	76 SS: 30d	.000 120.
<u>COM</u> \$8,980	<u>Grade A</u> \$9,825	<u>Grade B</u> \$10,163	<u>Grade C</u> \$10,514	<u>Grade D</u> \$10,865	<u>Grade E</u> \$11,203	<u>Grade F</u> \$11,554	<u>Grade G</u> \$11,905	<u>Grade H</u> \$12,243	<u>Grade I</u> \$12,594	<u>Grade J</u> \$12,932	<u>Grade K</u> \$13,283	<u>Grade L</u> \$13,634	<u>Grade M</u> \$13,972	<u>Grade N</u> \$14,570
Produ	ıct Code	St	yle	Τy	/ре		Description				Dime	nsions		Weight Cap.
	111	Са	ma	Slee	eper	Family Chais	se Sleeper w	ith one Arm -		Ov	erall	Spe	ecific	– 1000 lbs.
		COM require	COM requirement : 12 yds each no repeats. Must specify right or left 82w x 34d x 31h s					sh: 18 SW:	76 SS: 30d	1000 105.				
<u>COM</u> \$9,076	<u>Grade A</u> \$9,856	<u>Grade B</u> \$10,168	<u>Grade C</u> \$10,492	<u>Grade D</u> \$10,816	<u>Grade E</u> \$11,128	<u>Grade F</u> \$11,452	Grade G \$11,776	<u>Grade H</u> \$12,088	<u>Grade I</u> \$12,412	<u>Grade J</u> \$12,724	<u>Grade K</u> \$13,048	<u>Grade L</u> \$13,372	<u>Grade M</u> \$13,684	<u>Grade N</u> \$14,236
Cama SI	eeper Op	otions					1							
Leg/Caste	r Options							Front Kick	Panel Optio	ns				
STANDARD	Steel legs Po	wder coated				No Upcharge		STANDARD) Upholstered					No Upcharge
STANDARD	STANDARD 3" Swivel Locking Casters									face (IOA Stan	dard color)			\$351
4110cls	110-111 centra	l lock 3" wheel				\$1,450								
								Rear Shelf	Options					
						STANDARD Laminate Sur			ate Surface (IOA Standard color)				No Upcharge	
						Solid Surfa			Solid Surface	Surface (IOA Standard color)				\$1,264

Full House Sleeper

Produ	ct Code	St	yle	Ту	pe		Description				Dime	nsions		Weight Cap.
570	D-96	Full F	House	Slee	per	40" Sleep	Depth Pull	Out Sleeper			erall		ecific	– 1000 lbs.
	1	COM requirer	ment : 11 yds e	ach no repeat	S.	·	·	·		83w x 3	3d x 36h	SW:76 sh	:18 SS:40d	
<u>COM</u>	<u>Grade A</u>	<u>Grade B</u>	<u>Grade C</u>	<u>Grade D</u>	<u>Grade E</u>	<u>Grade F</u>	<u>Grade G</u>	<u>Grade H</u>	<u>Grade I</u>	<u>Grade J</u>	<u>Grade K</u>	<u>Grade L</u>	<u>Grade M</u>	<u>Grade N</u>
\$5,827	\$6,542	\$6,828	\$7,125	\$7,422	\$7,708	\$8,005	\$8,302	\$8,588	\$8,885	\$9,171	\$9,468	\$9,765	\$10,051	\$10,557
Produ	ct Code	St	yle	Ту	ре		Description				Dime	nsions		Weight Cap.
570)-97	Full F	House	Slee	per	50" Slean	Denth Pull (Out Sleener		Ov	erall	Spe	ecific	– 1000 lbs.
					s.	50" Sleep Depth Pull Out Sleer				83w x 3	3d x 36h	SW:76 sh	:18 SS:50d	– 1000 ibs.
<u>COM</u> \$7,092	Grade A \$7,807	Grade B \$8,093	<u>Grade C</u> \$8,390	Grade D \$8,687	<u>Grade E</u> \$8,973	<u>Grade F</u> \$9,270	Grade G \$9,567	<u>Grade H</u> \$9,853	<u>Grade I</u> \$10,150	<u>Grade J</u> \$10,436	Grade K \$10,733	Grade L \$11,030	<u>Grade M</u> \$11,316	<u>Grade N</u> \$11,822
Full Hou	se Sleepe	er Options	5											
Arm Cap C	ptions							Leg/Caster	Options					
STANDARD	Fully Upholst	ered Arms				No Upcharge		STANDARD	Wood Legs -	standard IOA 1	inish		No Upcharge	9
4570PEA	Polyester Arn	n Caps In IOA s	standard colors	i i		\$339	pair	STANDARD	Heavy Duty S	wivel-locking (Casters (standa	ard)	No Upcharge	<u> </u>
4570SSA	Solid Surface	Arm Caps - Ar	tic White		Conta	act Customer S	Service	4000sofa1cls	central lock 5	70-92-96-97-9	17 2" wheel		\$1,545	5
Front Kick	Panel Optio	ns						Arm Style (Options (char	nges product sty	le number)			
STANDARD	Upholstered (Laminated \$- Thermofoil \$ Thermofoil \$	478 list 265 list quant 510 quanti	ities 50 plus ities 25-549 ties 1-24.			No Upcharge		STANDARD	570 Armstyle	(Flat top arm)			No Upcharge	3
4000WDR	Two drawers	- Wilsonart lam	ninate fronts -	Fusion Maple		\$760								

Horizon Sleeper

Product Code Style Туре Description Dimensions Weight Cap. 576-92at Horizon Sleeper Overall Horizon Sleep Bench w/Table -Solid Specific 1000 lbs. Surface SW:74 sd:20 sh:18 92.5w x 30d x 38h

COM

Contact Customer Service

Product Code	Style	Type	Description	Dime	nsions	Weight Cap.
576-92aa	Horizon	Sleeper	Horizon Sleep Sofa Bed -Solid Surface	Overall	Specific	— 1000 lbs.
			Florizon Sleep Sola Bed -Solid Surface	82w x 30d x 38h	SW:78 sd:20 sh:18	<u> </u>
					•	

COM

Contact Customer Service

Product Code	Style	Type	Description	Dimer	nsions	Weight Cap.			
576-92at	Horizon	Sleeper	Horizon Sleep Bench w/Table - Laminate	Overall	Specific	— 1000 lbs.			
			Honzon Sieep bench wy rabie - Laminate	92.5w x 30d x 38h	SW:74 sd:20sh:18	<u> </u>			

COM

Contact Customer Service

Product Code	Style	Type	Description	Dimer	nsions	Weight Cap.
576-92aa	Horizon	Sleeper	Horizon Sleep Sofa Bed - Laminate	Overall	Specific	1000 lbs.
			Tionzon Siccp Sora Bed Earninate	82w x 30d x 38h	SW:78 sd:20 sh:18	1000 lbs.

COM

Contact Customer Service

Horizon Sleeper Options

Lota Sleeper

Produ	ıct Code	St	yle	Ty	/pe		Description				Dime	nsions		Weight Cap.
570-	-92AA	Lo	ota	Slee	eper	Claana	er Sofa with T	wa Arma		Ov	erall	Spe	ecific	- 1000 lbs.
		COM require	ment : 13 yds	each no repea	its.	Sieepe	er Sofa With T	wo Arms		83w x 3	4d x 34h	SW:76w sł	n:18h SS:32d	– 1000 lbs.
COM	<u>Grade A</u>	Grade B	<u>Grade C</u>	<u>Grade D</u>	<u>Grade E</u>	<u>Grade F</u>	<u>Grade G</u>	<u>Grade H</u>	<u>Grade I</u>	<u>Grade J</u>	<u>Grade K</u>	<u>Grade L</u>	<u>Grade M</u>	<u>Grade N</u>
\$5,170	\$6,015	\$6,353	\$6,704	\$7,055	\$7,393	\$7,744	\$8,095	\$8,433	\$8,784	\$9,122	\$9,473	\$9,824	\$10,162	\$10,760
Produ	ıct Code	St	yle	Ty	/pe		Description				Dime	nsions		Weight Cap.
570-	-92BA	Lo	ota	Slee	eper	Sleeper Sc	ofa with One A Storage Arn	Arm and One		Ov	erall	Spe	ecific	- 1000 lbs.
		COM require	ment : 14 yds	each no repea	its.	- Must sp	_	side of storage arm		91w x 3	4d x 34h	SW:76w sł	n:18h SS:32d	- 1000 lb3.
COM	<u>Grade A</u>	<u>Grade B</u>	Grade C	<u>Grade D</u>	<u>Grade E</u>	<u>Grade F</u>	<u>Grade G</u>	<u>Grade H</u>	<u>Grade I</u>	<u>Grade J</u>	<u>Grade K</u>	<u>Grade L</u>	<u>Grade M</u>	<u>Grade N</u>
\$5,372	\$6,282	\$6,646	\$7,024	\$7,402	\$7,766	\$8,144	\$8,522	\$8,886	\$9,264	\$9,628	\$10,006	\$10,384	\$10,748	\$11,392
Produ	ıct Code	St	yle	Τy	/pe		Description				Dime	nsions		Weight Cap.
570-	570-92BB Lota Sleeper				eper	Sleeper Sofa with Two Storage Arms				Ov	erall	Spe	ecific	- 1000 lbs.
		COM require	ment : 15 yds	each no repea	ts.					100w x 3	34d x 34h	SW:76w sh	n:18h SS:32d	
COM	<u>Grade A</u>	Grade B	Grade C	Grade D	Grade E	Grade F	Grade G	<u>Grade H</u>	<u>Grade I</u>	Grade J	<u>Grade K</u>	<u>Grade L</u>	Grade M	<u>Grade N</u>
\$5,576	\$6,551	\$6,941	\$7,346	\$7,751	\$8,141	\$8,546	\$8,951	\$9,341	\$9,746	\$10,136	\$10,541	\$10,946	\$11,336	\$12,026
Lota Sle	eper Opt	tions												
Arm Cap	Options							Leg/Cast	er Options					
STANDARD	Fully Uphols	tered Arms				No Upcharge		STANDARD	Steel Powder	Coated legs Ir	n IOA standard	colors	No Upcharge)
4570MPA	. Wood arm c	aps in IoA stand	dard finish - sp	ecify finish col	or	\$335	pair	STANDARD	Heavy Duty S	wivel-locking	Casters		No Upcharge	<u>)</u>
4570PEA	Poly arm cap	os - specify colo	r			\$339	pair	4000sofa1cls	central lock 5	70-92-96-97-9	917 2" wheel		\$1,545	-)
4570PEA-BX	Polyester Bo	xed Arm Cap -	IOA standard	colors		\$339								
Front Pa	nel Options													
	Upholstered	Kick Panel (sta	ndard)			No Upcharge								
	Upholstered	Drawer each												
	Laminate Kid	ck Panel					ı							
	Laminate Dr	awer each											Вас	k to Inde

Nook Sleeper

Weight Cap.
– 1000 lbs.
1000 183.
<u>Grade N</u>
\$14,816
No Upcharge

Sideline Sleeper

Produ	ict Code	St	Style Type Description Dimensions W Sideline Sleeper Pull to the side sleeper with removable Overall Specific							Weight Cap.				
570	-504				•		give more sl	eeping surface -						_ 1000 lbs.
		COM require	ment : 9 yds e	acn no repeat	IS.		Flat style arr	m		60/86W :	x 31d x 31h	SW:52	SS: 78w	
<u>COM</u> \$5,128	<u>Grade A</u> \$5,713	Grade B \$5,947	<u>Grade C</u> \$6,190	<u>Grade D</u> \$6,433	<u>Grade E</u> \$6,667	<u>Grade F</u> \$6,910	<u>Grade G</u> \$7,153	<u>Grade H</u> \$7,387	<u>Grade I</u> \$7,630	<u>Grade J</u> \$7,864	Grade K \$8,107	<u>Grade L</u> \$8,350	<u>Grade M</u> \$8,584	<u>Grade N</u> \$8,998
Produ	ıct Code	St	yle	Ту	/pe		Description				Dime	nsions		Weight Cap.
5	04	Side	eline	Slee	eper			ith removable		Ov	erall	Spe	ecific	– 1000 lbs.
					ats.		Curved style a	eeping surface - arm		60/86w x 31d x 34h		SW:52 SS: 78w		– 1000 lbs.
<u>COM</u> \$4,449	<u>Grade A</u> \$5,099	Grade B \$5,359	<u>Grade C</u> \$5,629	<u>Grade D</u> \$5,899	<u>Grade E</u> \$6,159	<u>Grade F</u> \$6,429	<u>Grade G</u> \$6,699	<u>Grade H</u> \$6,959	<u>Grade I</u> \$7,229	<u>Grade J</u> \$7,489	<u>Grade K</u> \$7,759	<u>Grade L</u> \$8,029	<u>Grade M</u> \$8,289	<u>Grade N</u> \$8,749
Produ	ct Code	St	yle	Ty	/pe		Description				Dime	nsions		Weight Cap.
619	9-70	Side	eline	Slee	eper			ith removable ping surface -		Ov	erall	Spe	ecific	– 1000 lbs.
		COM require	ment : 10 yds (each no repea	its.	C	Curved style a	ırm		44/8IW X	31d x 34h	41.5W X I	8h x SS 83	
<u>COM</u>	<u>Grade A</u>	<u>Grade B</u>	<u>Grade C</u>	<u>Grade D</u>	<u>Grade E</u>	<u>Grade F</u>	<u>Grade G</u>	<u>Grade H</u>	<u>Grade I</u>	<u>Grade J</u>	<u>Grade K</u>	<u>Grade L</u>	<u>Grade M</u>	<u>Grade N</u>
\$4,784	\$5,434	\$5,694	\$5,964	\$6,234	\$6,494	\$6,764	\$7,034	\$7,294	\$7,564	\$7,824	\$8,094	\$8,364	\$8,624	\$9,084
Sidelin	e Sleepei	^r Options												
Arm Cap	Options							Leg/Caste	er Options					
TANDARD	Fully Uphols	tered Arms				No Upcharge		STANDARD	Legs with Hea	avy Duty Glide	S			No Upcharge
4570MPA	. Wood arm c	aps in IoA stand	dard finish - spe	ecify finish cold	or	\$335	pair	STANDARD	Heavy Duty S	wivel-locking (Casters			No Upcharge
4570PEA	Poly arm cap	s - specify colo	r			\$339	pair	4504cls	Sidelines 570	-504 and 570-	70 central lock	3" wheel		\$1,584
4570SSA	Solid Surface	e Arm Caps - Ar	rtic White		Contact Cu	ıstomer Service								
Front Kic	k Panel Op	tions												
STANDARD	Upholstered	(standard)				No Upcharge								
4000KPL	Laminate kic	k panel				\$350								
4070WDR	Single drawe	r on heavy duty	y ball bearing g	lides - Sideline)	\$760								
4504WDR	Single drawe	r on heavy duty	y ball bearing g	lides - 504 sid	leline	\$642								
													Вас	ck to Index

Sideline Sleeper

Produ	uct Code	Style Type Description Dimensions Sideline Sleeper Pull to the side sleeper with removable Overall Spec									Weight Cap.			
570	0-70	Side	eline	Slee	per					Ov	erall	Spe	ecific	1000 lbs
		COM require	ment : 10 yds	each no repea	ts.	cusnion, filp	Flat style arı	eping surface - m		46/83w x	31d x 34h	SS: 76 x	30 x 22h	– 1000 lbs.
<u>COM</u>	<u>Grade A</u>	<u>Grade B</u>	<u>Grade C</u>	<u>Grade D</u>	<u>Grade E</u>	<u>Grade F</u>	<u>Grade G</u>	<u>Grade H</u>	<u>Grade I</u>	<u>Grade J</u>	<u>Grade K</u>	<u>Grade L</u>	<u>Grade M</u>	<u>Grade N</u>
\$4,872	\$5,522	\$5,782	\$6,052	\$6,322	\$6,582	\$6,852	\$7,122	\$7,382	\$7,652	\$7,912	\$8,182	\$8,452	\$8,712	\$9,172
	uct Code		:yle	Ту		B 11. 11	Description							Weight Cap.
57	O-71	Side	eline	Slee	per			with attached eping surface -		Ov	erall	Spe	ecific	_ 1000 lbs.
		COM require	ment : 10 yds	each no repea	ts.	edomon, mp	Flat style arr			46/83w x	31d x 34h	SS: 76 x	30 x 22h	1000 103.
<u>COM</u> \$5,893	<u>Grade A</u> \$6,543	Grade B \$6,803	<u>Grade C</u> \$7,073	<u>Grade D</u> \$7,343	Grade E \$7,603	Grade F \$7,873	Grade G \$8,143	Grade H \$8,403	<u>Grade I</u> \$8,673	<u>Grade J</u> \$8,933	<u>Grade K</u> \$9,203	<u>Grade L</u> \$9,473	<u>Grade M</u> \$9,733	<u>Grade N</u> \$10,193
Sidelin	e Sleeper	Options												
Arm Cap	Options							Leg/Caste	er Options					
STANDARD	Fully Upholst	ered Arms				No Upcharge		STANDARD	Legs with Hea	avy Duty Glide	S			No Upcharge
4570MPA	Wood arm ca	ps in IoA stand	dard finish - spe	ecify finish colo	or	\$335	pair	STANDARD	Heavy Duty S	wivel-locking (Casters			No Upcharge
4570PEA	Poly arm cap	s - specify colo	or			\$339	pair	4504cls	Sidelines 570	-504 and 570-	70 central lock	3" wheel		\$1,584
4570SSA	Solid Surface	Arm Caps - Ar	rtic White		Contact Cu	stomer Service								
Front Kid	ck Panel Opt	ions												
STANDARD	Upholstered ((standard)				No Upcharge								
4000KPL	Laminate kick	k panel				\$350								
4070WDR	Single drawe	on heavy duty	y ball bearing g	glides - Sideline		\$760								
4504WDR	R Single drawe	on heavy duty	y ball bearing c	glides - 504 side	eline	\$642								
	-		0.0				i i						D -	برمام صلياءا

Stay Sleeper Bench

Produ	ct Code	St	yle	Ту	pe		Description				Dime	ensions		Weight Cap.
519	-99	St	ay	Sleeper	Bench	Dull out alo	eper on adjus	معامات مانامه		Ove	erall	Spe	ecific	– 1000 lbs.
	3	COM require	ment : 11 yds e	each no repeat	S.	Pull out sie	eper on adjus	stable glides		31h x 80	Ow x 21d	sh:20 SW:76	sd:17 SS:36d	
<u>COM</u> \$5,103	<u>Grade A</u> \$5,818	<u>Grade B</u> \$6,104	<u>Grade C</u> \$6,401	<u>Grade D</u> \$6,698	<u>Grade E</u> \$6,984	<u>Grade F</u> \$7,281	<u>Grade G</u> \$7,578	<u>Grade H</u> \$7,864	<u>Grade I</u> \$8,161	<u>Grade J</u> \$8,447	<u>Grade K</u> \$8,744	<u>Grade L</u> \$9,041	<u>Grade M</u> \$9,327	<u>Grade N</u> \$9,833
Arm Car	eper Ben Options Fully Upholst	ch Option	ns			No Upcharge			ter Style Adjustable He	avy duty glide	s			No Upcharge
	4519MPA Wood Arm Caps In Ioa Standard Finish - Specify Finish Color 4519PEA Polyester Arm Caps - Specify Color				olor	\$335 pair <i>More ca</i> \$339 pair			More caster o	ptions availble				
ront Kick	Panel Optic	ons												
STANDARD	IDARD Upholstered (standard)						No Upcharge							

Laminated \$478 list

Thermofoil \$265 list quantities 50 plus Thermofoil \$510 quantities 25-549 Thermofoil \$576 quantities 1-24.

Sonno Sleeper

Produc	ct Code	Style		Type		Description				Dimensions				Weight Cap.
570-114			nno ment : 12 yds (Sleeper each no repeats.		Pull out fold over sleeper with center folding table no arm caps and ss table top Standard casters				Overall 79.5w x 33.5/58.5d x 38.5h		Specific Seat Width:71.5 Seat Height:17.7 Seat Depth 22.5 Sleep Depth: 49.5 Fold down table w:24"		– 1000 lbs.
<u>COM</u> \$13,605	<u>Grade A</u> \$14,385	Grade B	<u>Grade C</u> \$15,021	<u>Grade D</u> \$15,345	<u>Grade E</u> \$15,657	<u>Grade F</u> \$15,981	<u>Grade G</u> \$16,305	<u>Grade H</u> \$16,617	<u>Grade I</u> \$16,941	<u>Grade J</u> \$17,253	<u>Grade K</u> \$17,577	<u>Grade L</u> \$17,901	<u>Grade M</u> \$18,213	<u>Grade N</u> \$18,765
		\$14,697				\$15,981		\$10,017	\$10,941	\$17,255			\$18,213	
Product Code		Style		Туре		Description Pull out fold over sleeper with center				Dimens		sions		Weight Cap.
570-114_CLS		Sonno		Sleeper		folding table no arm caps and ss table top Central locking casters				Overall		Specific		– 1000 lbs.
		COM requirement : 12 yds e		each no repeats.						81.5w x 33.5/58.5d x 38.5h		Seat Width:71.5 Seat Height:17.7 Seat Depth 22.5 Sleep Depth: 49.5 Fold down table w:24"		
COM	Grade A	<u>Grade B</u>	<u>Grade C</u>	<u>Grade D</u>	<u>Grade E</u>	<u>Grade F</u>	<u>Grade G</u>	<u>Grade H</u>	<u>Grade I</u>	<u>Grade J</u>	<u>Grade K</u>	<u>Grade L</u>	<u>Grade M</u>	<u>Grade N</u>
\$15,099	\$15,879	\$16,191	\$16,515	\$16,839	\$17,151	\$17,475	\$17,799	\$18,111	\$18,435	\$18,747	\$19,071	\$19,395	\$19,707	\$20,259
Product Code		Style		Туре		Description				Dimensions				Weight Cap.
570-114_SS			nno ment : 12 yds (Sleeper each no repeats.		Pull out fold over sleeper with center folding table SS arm caps and ss table top Standard casters				Overall 79.5w x 33.5/58.5d x 38.5h		Specific Seat Width:/1.5 Seat Height:17.7 Seat Depth 22.5 Sleep Depth: 49.5 Fold down table w:24"		– 1000 lbs.
COM	<u>Grade A</u>	<u>Grade B</u>	<u>Grade C</u>	<u>Grade D</u>	<u>Grade E</u>	Grade F	<u>Grade G</u>	<u>Grade H</u>	<u>Grade I</u>	<u>Grade J</u>	<u>Grade K</u>	<u>Grade L</u>	<u>Grade M</u>	<u>Grade N</u>
\$14,910	\$15,690	\$16,002	\$16,326	\$16,650	\$16,962	\$17,286	\$17,610	\$17,922	\$18,246	\$18,558	\$18,882	\$19,206	\$19,518	\$20,070
Product Code		Style		Туре		Description				Dimensions			Weight Cap.	
570-114_SS_CLS		Sonno COM requirement : 12 yds ea		Sleeper ach no repeats.		Pull out fold over sleeper with center folding table SS arm caps and ss table top Central locking casters				Overall 81.5w x 33.5/58.5d x 38.5h		Seat w Seat He Seat De Sleep De	Specific Seat Width:71:5 Seat Height:17.7 Seat Depth 22.5 Sleep Depth: 49.5 Fold down table w:24"	
<u>COM</u> \$16,404	<u>Grade A</u> \$17,184	<u>Grade B</u> \$17,496	<u>Grade C</u> \$17,820	<u>Grade D</u> \$18,144	<u>Grade E</u> \$18,456	<u>Grade F</u> \$18,780	<u>Grade G</u> \$19,104	<u>Grade H</u> \$19,416	<u>Grade I</u> \$19,740	<u>Grade J</u> \$20,052	<u>Grade K</u> \$20,376	Grade L \$20,700	Grade M \$21,012	<u>Grade N</u> \$21,564

Sonno Sleeper Options



Specialty Products

360 Ottoman

Produ	ct Code	St	yle	Ту	pe		Description				Dime	nsions		Weight Cap.
fp	22	36	60	Otto	man		an 22 diameter -			Ove	erall	Spe	cific	
		COM require	ment : 2 yds e	ach no renea	nte	straight or an	gled leg both sa	ame price - (4		22d :	x 18h	n	/a	— 350 lbs.
of	To	CONTEGUIRE	ment. 2 yas e	acii no reped			legs)			224	X IOII	I ''	, u	
COM	Grade A	<u>Grade B</u>	Grade C	<u>Grade D</u>	<u>Grade E</u>	<u>Grade F</u>	Grade G	<u>Grade H</u>	<u>Grade I</u>	<u>Grade J</u>	<u>Grade K</u>	<u>Grade L</u>	<u>Grade M</u>	<u>Grade N</u>
\$1,260	\$1,390	\$1,442	\$1,496	\$1,550	\$1,602	\$1,656	\$1,710	\$1,762	\$1,816	\$1,868	\$1,922	\$1,976	\$2,028	\$2,120
Produ	ct Code	St	yle	Туј	ре		Description				Dime	nsions		Weight Cap.
fp	36	36	60	Otto	man		an 36 diameter -			Ove	erall	Spe	cific	750 !!
		COM require	ment : 3 yds e	each no repea	its.	straight or an	gled leg both sa legs)	ame price - (4		36d	x 18h	n	/a	350 lbs.
The state of the s							.3.7					I		
COM	<u>Grade A</u>	Grade B	Grade C	<u>Grade D</u>	<u>Grade E</u>	Grade F	Grade G	Grade H	<u>Grade I</u>	<u>Grade J</u>	<u>Grade K</u>	<u>Grade L</u>	<u>Grade M</u>	<u>Grade N</u>
\$1,550	\$1,745	\$1,823	\$1,904	\$1,985	\$2,063	\$2,144	\$2,225	\$2,303	\$2,384	\$2,462	\$2,543	\$2,624	\$2,702	\$2,840
Produ	ct Code	St	yle	Туј	ре		Description				Dime	nsions		Weight Cap.
fp	144	36	60	Otto	man		an 44 diameter -			Ove	erall	Spe	cific	— 350 lbs.
		COM require	ment : 4.5 yds	each no rep	eats.	straight of an	gled leg both sa legs)	arne price - (5		44d	x 18h	n	/a	— 330 lbs.
COM	Grade A	<u>Grade B</u>	Grade C	<u>Grade D</u>	<u>Grade E</u>	<u>Grade F</u>	<u>Grade G</u>	Grade H	<u>Grade I</u>	<u>Grade J</u>	Grade K	<u>Grade L</u>	Grade M	Grade N
\$1,813	\$2,105	\$2,222	\$2,344	\$2,465	\$2,582	\$2,704	\$2,825	\$2,942	\$3,064	\$3,181	\$3,302	\$3,424	\$3,541	\$3,748
Produ	ct Code	St	yle	Туј	ре		Description				Dime	nsions		Weight Cap.
fp	52	36	60	Otto	man		an 52 diameter -			Ove	erall	Spe	cific	750 11
	l o	COM require	ment : 5 yds e	each no repea	its.	straight or an	gled leg both sa legs)	ame price - (5		52d	x 18h	n	/a	— 350 lbs.
<u>COM</u> \$2,921	<u>Grade A</u> \$3,246	<u>Grade B</u> \$3,376	<u>Grade C</u> \$3,511	<u>Grade D</u> \$3,646	<u>Grade E</u> \$3,776	<u>Grade F</u> \$3,911	<u>Grade G</u> \$4,046	<u>Grade H</u> \$4,176	<u>Grade I</u> \$4,311	<u>Grade J</u> \$4,441	<u>Grade K</u> \$4,576	<u>Grade L</u> \$4,711	<u>Grade M</u> \$4,841	<u>Grade N</u> \$5,071

360 Ottoman Options

Leg options

straight or angled leg both same price

 ${\sf STANDARD}\,$ Powder coated base in standard IOA colors - must specify color

No Upcharge \$164

4000CPF Custom powdercoat finish upcharge per color - NET

Breeze Rocker

Produ	uct Code	St	yle	Ту	/pe		Description				Dime	nsions		Weight Cap.
36	3RK	Bre	eeze	Roo	cker	Cusas	- Doolear Mas	th Back		Ove	erall	Spe	ecific	7EO lbs
0	2)	COM require	ment : 3 yds e	ach no repeat	is.	Guest	: Rocker - Mes	sn Back		30w x 3	0d x 43h	sh: 18	SW: 24	– 350 lbs.
2												I		
<u>COM</u> \$3,199	<u>Grade A</u> \$3,394	<u>Grade B</u> \$3,472	<u>Grade C</u> \$3,553	<u>Grade D</u> \$3,634	<u>Grade E</u> \$3,712	<u>Grade F</u> \$3,793	<u>Grade G</u> \$3,874	<u>Grade H</u> \$3,952	<u>Grade I</u> \$4,033	<u>Grade J</u> \$4,111	<u>Grade K</u> \$4,192	<u>Grade L</u> \$4,273	<u>Grade M</u> \$4,351	<u>Grade N</u> \$4,489
						Ψ5,755		Ψ3,332	Ψ4,000	Ψ+,ιιι			Ψ4,551	
	uct Code BRK-U		eze		/pe oker		Description					nsions		Weight Cap.
303						Guest Ro	cker - Fully Up	pholstered			erall		ecific	— 350 lbs.
(COM require	ment : 5 yds e	each no repeat	IS.					30W X 3	0d x 43h	sn: 18	SW: 24	
СОМ	Grade A	Grade B	Grade C	Grade D	<u>Grade E</u>	Grade F	Grade G	Grade H	Grade I	Grade J	<u>Grade K</u>	Grade L	Grade M	Grade N
\$3,615	\$3,940	\$4,070	\$4,205	\$4,340	\$4,470	\$4,605	\$4,740	\$4,870	\$5,005	\$5,135	\$5,270	\$5,405	\$5,535	\$5,765
	uct Code		yle		/pe	. , , , , , ,	Description			,		nsions		Weight Cap.
	RK-SS		eze		cker	Guest Pock	er - Stainless S	Stool Eramo -		Ovi	erall		ecific	
3		COM require	mant · 3 vds a	each no repeat	·c	Odest Nock	Mesh Back	oteeri rairie			0d x 43h		SW: 24	350 lbs.
<												I		
COM	Grade A	Grade B	Grade C	<u>Grade D</u>	<u>Grade E</u>	<u>Grade F</u>	Grade G	<u>Grade H</u>	<u>Grade I</u>	<u>Grade J</u>	<u>Grade K</u>	<u>Grade L</u>	Grade M	Grade N
\$3,504	\$3,699	\$3,777	\$3,858	\$3,939	\$4,017	\$4,098	\$4,179	\$4,257	\$4,338	\$4,416	\$4,497	\$4,578	\$4,656	\$4,794
Produ	uct Code	St	yle	Ту	/pe		Description				Dime	nsions		Weight Cap.
363R	RK-USS	Bre	eeze	Roo	cker	Guest Ro	cker - Fully Up	pholstered		Ove	erall	Spe	ecific	– 350 lbs.
0	7	COM require	ment : 5 yds e	ach no repeat	is.		Stainless Stee	I		30w x 3	0d x 43h	sh: 18	SW: 24	– 350 lbs.
2												I		
сом	Grade A	Grade B	Grade C	Grade D	Grade E	Grade F	Grade G	Grade H	Grade I	Grade J	Grade K	Grade L	Grade M	Grade N
\$3,781	\$4,106	\$4,236	\$4,371	\$4,506	\$4,636	\$4,771	\$4,906	\$5,036	\$5,171	\$5,301	\$5,436	\$5,571	\$5,701	\$5,931
Breeze I	Rocker O	ntions												
Arm Cap		peroris						Powderco	at Color					
	Fully upholst	arad Arms				No Upcharge				hase in standard	IOA colors - mu	st specify color	No Unchara	9
		ered Arms m Caps in IOA s	standard Color	rs - Spacify Cal	or	\$339					ipcharge per c		\$16	
4000-1081	- Polyester Ar	iii Caps III IOA S	stariuaru Color	s - specify COI	OI	\$559	haii .	4000CPF	Custom powe	iei coat IIIIISN U	ipcharge per C	OIOI - INE I	ΨΙΟ	

4000-108P Polyester Arm Caps in IOA standard Colors - Specify Color

Breeze Chair

COM requirement : 4 yds each no repeats. Guest Chair- Mesh Back 31w x 36d x 42h sh: 18 SV	rade M <u>Grade N</u>		6d x 42h			n Back	t Chair- Mesh	Gues	air	Ch	eeze	Bre	 3CH	36.
COM requirement : 4 yds each no repeats. COM grade A Grade B Grade C Grade D Grade E Style Type Description COM requirement : 5 yds each no repeats. COM requirement : 5 yds each no repeats. COM requirement : 6 yds each no repeats. COM requirement : 5 yds each no repeats. COM	rade M Grade N 64,454 \$4,638	I <u>Grade L Grade M</u>	'	31w x 36d		1 Back	c chair i lesi							
\$2,918 \$3,178 \$3,282 \$3,390 \$3,498 \$3,602 \$3,710 \$3,818 \$3,922 \$4,030 \$4,134 \$4,242 \$4,350 \ Product Code Style Type Description	\$4,454 \$4,638		Grade K						s.	each no repeat	ment : 4 yds e	COM require		
Product Code Style Type Description Overall Specification 363CH-U Breeze Chair Guest Chair - Fully Upholstered Overall Specification COM requirement : 5 yds each no repeats. Grade B Grade C Grade D Grade E Grade F Grade G Grade H Grade J Grade J Grade K Grade L \$3,332 \$3,657 \$3,787 \$3,922 \$4,057 \$4,187 \$4,322 \$4,457 \$4,587 \$4,722 \$4,852 \$4,987 \$5,122 Product Code Style Type Description Dimensions 363OT Breeze Ottoman Ottoman Ottoman Ottoman			<u> </u>	<u>Grade J</u>	<u>Grade I</u>	<u>Grade H</u>	<u>Grade G</u>	<u>Grade F</u>	<u>Grade E</u>	<u>Grade D</u>	<u>Grade C</u>	<u>Grade B</u>	<u>Grade A</u>	<u>COM</u>
Specifical Product Code Style Type Description Overall Specifical Product Code Style Type Description Overall Specifical Product Code Style Type Description Overall Specifical Product Code Style Type Description Overall Specifical Code Specifical Product Code	Weight Cap.	\$4,350 \$4,454	\$4,242	\$4,134	\$4,030	\$3,922	\$3,818	\$3,710	\$3,602	\$3,498	\$3,390	\$3,282	\$3,178	\$2,918
COM requirement : 5 yds each no repeats. Guest Chair - Fully Upholstered Slw x 36d x 42h Sh: 18 SV		ensions	Dimensi				Description		pe	Ту	tyle	St	ct Code	Produ
COM requirement : 5 yds each no repeats. Sh: 18 SV Sh: 18 SV Sh: 18 SV	350 lbs.	Specific	erall	Overa	_	pholetered	nair - Fully I In	Guest Ch	air	Ch	eeze	Bre	CH-U	3630
\$3,332 \$3,657 \$3,787 \$3,922 \$4,057 \$4,187 \$4,322 \$4,457 \$4,587 \$4,722 \$4,852 \$4,987 \$5,122 Product Code Style Type Description Dimensions 363OT Breeze Ottoman Ottoman		sh: 18 SW: 24	6d x 42h	31w x 36d			, .,		s.	ach no repeat	ment : 5 yds e	COM require		
Product CodeStyleTypeDescriptionDimensions363OTBreezeOttomanOttomanOverallSpecification	rade M Grade N	Grade L Grade M	<u>Grade K</u>	<u>Grade J</u>	<u>Grade I</u>	<u>Grade H</u>	<u>Grade G</u>	<u>Grade F</u>	<u>Grade E</u>	<u>Grade D</u>	<u>Grade C</u>	<u>Grade B</u>	<u>Grade A</u>	<u>COM</u>
363OT Breeze Ottoman Ottoman Ottoman	\$5,252 \$5,482	\$5,122 \$5,252	\$4,987	\$4,852	\$4,722	\$4,587	\$4,457	\$4,322	\$4,187	\$4,057	\$3,922	\$3,787	\$3,657	\$3,332
Ottoman Ottoman Specific	Weight Cap.	ensions	Dimensi				Description		ре	Ту	tyle	St	ct Code	Produ
	750 !!	Specific	erall	Overa			011		man	Otto	eeze	Bre	ЗОТ	363
n	350 lbs.	N/A	3d x 18h	19w x 18d	-		Ottoman		5.	ach no repeats	ment : 1 yds ea	COM require		
COM Grade A Grade B Grade C Grade D Grade E Grade F Grade G Grade H Grade I Grade J Grade K Grade L \$1,229 \$1,294 \$1,320 \$1,347 \$1,400 \$1,427 \$1,454 \$1,480 \$1,507 \$1,533 \$1,560 \$1,587														
Breeze Chair Options		•					_							
Arm Cap Options Powdercoat Color					at Color	Powderco						10113	•	
STANDARD Fully upholstered Arms No Upcharge STANDARD Powder coated base in standard IOA colors - must specify color No.		at an asife called No. I lead on an	IOA colors - must s	base in standard IC				No Upcharge				ered Arms	•	•

\$339 pair

Back to Index

\$164

4000CPF Custom powdercoat finish upcharge per color - NET

Delos Bench

Produ	ıct Code	St	yle	Ту	pe		Description				Dime	nsions		Weight Cap.
271-	48-U	De	elos	Ber	nch		2 Seater Bench			Ove	erall	Spe	ecific	350 lbs.
	War and the second	COM require	ment : 2 yds e	ach no repeat	s.		z seater Bencr	1		48w x 2	4d x 18h	Cushion	width: 48	each seat
<u>COM</u>	<u>Grade A</u>	<u>Grade B</u>	<u>Grade C</u>	<u>Grade D</u>	<u>Grade E</u>	<u>Grade F</u>	<u>Grade G</u>	<u>Grade H</u>	<u>Grade I</u>	<u>Grade J</u>	<u>Grade K</u>	<u>Grade L</u>	<u>Grade M</u>	<u>Grade N</u>
\$1,544	\$1,674	\$1,726	\$1,780	\$1,834	\$1,886	\$1,940	\$1,994	\$2,046	\$2,100	\$2,152	\$2,206	\$2,260	\$2,312	\$2,404
Produ	ıct Code	St	yle	Ту	pe		Description				Dime	nsions		Weight Cap.
	uct Code 8-CT-L		yle elos		r pe nch	Danah wi	·	inata Tan		Ove			ecific	Weight Cap. 350 lbs.
		De	elos		nch	Bench wi	Description th Table - Lam	inate Top				Spe	ecific width: 36	
		De	elos	Ber	nch	Bench wi Grade F \$2,403	·	inate Top Grade H \$2,509	Grade I \$2,563		erall	Spe		350 lbs.

Delos Bench Options

Leg Options

STANDARD Hard maple legs in IoA standard finish - Specify Finish Color 4000CWF Custom wood finish per color - NET

No Upcharge \$297

Delos Bench

20100 DOI1	011												
Product Code		Style	Ту	pe		Description				Dime	nsions		Weight Cap.
271-96-CTC-L	Г	Pelos	Ber	nch	Seater Be	nch with Cent	er Table -		Ove	erall	Spe	ecific	350 lbs.
	COM requir	ement : 4 yds e	each no repeat	s.		Laminate Top			96w x 2	4d x 18h	Cushion	width: 36	each seat
<u> </u>	de A Grade B	Grade C	Grade D	Grade E	Grade F	Grade G	Grade H	Grade I	Grade J	Grade K	Grade L	Grade M	Grade N
\$2,603 \$2,	863 \$2,967	\$3,075	\$3,183	\$3,287	\$3,395	\$3,503	\$3,607	\$3,715	\$3,819	\$3,927	\$4,035	\$4,139	\$4,323

Delos Bench Options

Leg Options

STANDARD Hard maple legs in IoA standard finish - Specify Finish Color 4000CWF Custom wood finish per color - NET

No Upcharge \$315

\$.3

FunForms Special

Produ	uct Code	St	yle	Ту	pe		Description				Dime	nsions		Weight Cap.
FF	P-01	FunF	orms	Spe	ecial		oam Splat Sha			Ove	erall			– 350 lbs.
		COM require	ment : 3 yds e	ach no repeat	S.	F1	oam spiat snaj	pe		13.5h x 46.	5w x 39.5d			- 350 lbs.
<u>COM</u>	Grade A	Grade B	Grade C	Grade D	Grade E	Grade F	Grade G	Grade H	Grade I	Grade J	Grade K	Grade L	Grade M	Grade N
\$1,485	\$1,680	\$1,758	\$1,839	\$1,920	\$1,998	\$2,079	\$2,160	\$2,238	\$2,319	\$2,397	\$2,478	\$2,559	\$2,637	\$2,775
	uct Code		yle		rpe		Description					nsions		Weight Cap.
FF	P-02		orms	Spe		F	oam Drip Shap	oe .			erall	ı		3 50 lbs.
		COM require	ment : 2 yas e	ach no repeat	S.					is.on x ii	6w x 29d	l		
COM	<u>Grade A</u>	<u>Grade B</u>	<u>Grade C</u>	Grade D	<u>Grade E</u>	<u>Grade F</u>	Grade G	<u>Grade H</u>	<u>Grade I</u>	<u>Grade J</u>	<u>Grade K</u>	<u>Grade L</u>	<u>Grade M</u>	<u>Grade N</u>
\$1,024	\$1,154	\$1,206	\$1,260	\$1,314	\$1,366	\$1,420	\$1,474	\$1,526	\$1,580	\$1,632	\$1,686	\$1,740	\$1,792	\$1,884
Produ	uct Code	St	yle	Ту	'pe		Description				Dime	nsions		Weight Cap.
FF	P-04	FunF	orms	Spe	ecial	_	oam Plop Shar	20		Ove	erall			– 350 lbs.
		COM require	ment : 3 yds e	ach no repeat	s.	·				13.5h x 19	w x 39.5d			330 153.
COM \$1,146	Grade A \$1,341	Grade B \$1,419	<u>Grade C</u> \$1,500	<u>Grade D</u> \$1,581	Grade E \$1,659	<u>Grade F</u> \$1,740	<u>Grade G</u> \$1,821	<u>Grade H</u> \$1,899	<u>Grade I</u> \$1,980	<u>Grade J</u> \$2,058	<u>Grade K</u> \$2,139	<u>Grade L</u> \$2,220	<u>Grade M</u> \$2,298	<u>Grade N</u> \$2,436
FunForr	ns Specia	al Options						0.1						
	* Draw a s * Specify a * Send us	rameters for hape with a mand height within the drawing in paper, cad, sl	naximum ove n 10"-36" n any format	erall size of 4				Other STANDARD	CTB 117-2013	oer seat			No Upcharge	<u> </u>

FunForms Special

Product Code	St	yle	Ту	pe		Description			Dimer	nsions	Weight Cap.
FP-05	FunF	orms	Spe	cial	For	am Triangle Sha	200	Ove	erall		- 350 lbs.
	COM require	ment : 2 yds e	ach no repeat	5.	1-06	ani mangle sh	ape	13.5h x 22v	w x 26.25d		- 330 ibs.

FunForms Special Options

Design parameters for designing your own piece:

- * Draw a shape with a maximum overall size of 48" x 48"
- * Specify a height within 10"-36"
- * Send us the drawing in any format (sketch on paper, cad, sketch-up etc...)

Other

STANDARD CTB 117-2013 per seat

No Upcharge



Tables and Case Goods

Cama Tables

Product Code	Style	Type		Description	Dimensions	Weight Cap.
11O-T	Cama	Tables	Side Task Ta	able Thermofoil Top No Wheels	Overall 18w x 26d x 29h	N/A
	List Price \$1,651					
110T-C-T	Cama List Price \$1,997	Tables	Side Task Ta	ble Thermofoil Top with Wheels	Overall 18w x 26d x 29h	N/A
Cama Table Optio						
STANDARD Powder coated			No Upcharge	4110TRW Rear Wheels		\$315
	rcoat finish upcharge per color -	NET	\$164	4110SST CusSolid Surface Top		\$676

Cantilever Table

Cantilever	Table	Small Cantilever Table - Solid Surface top,	Overall	N/A
		color Arctic White	12w x 14d x 22h	N/A
List Price				
\$1,046				
Style	Туре	Description	Dimensions	Weight Cap.
Cantilever	Table	Small CantileverTable - Thermofoil Top,	Overall	N/A
		color Arctic White	12w x 14d x 22h	N/A
List Price				
\$955				
Style	Туре	Description	Dimensions	Weight Cap.
Cantilever	Table	Small Cantilever Table - Wilsonart	Overall	N/A
		Laminate, color Artric White	12w x 14d x 22h	N/A
List Price				
\$948				
<u> </u>				
J113		Rase Ontions - must spec	sifv	
minate uncharge per color -	NET		-	No Upcharge
· - ·				\$164
	ΞT		34: IIII 31: apailai go poi 00:0: 112:	\$234
race apenalge per color TNL	- 1	T OF CHARGE Stainless Steel		
11	Style Cantilever List Price \$955 Style Cantilever List Price \$948 Ons uminate upcharge per color - upcharge per color - NET	Style Type Cantilever Table List Price \$955 Style Type Cantilever Table List Price \$948 Ons	Style Type Description Cantilever Table Small CantileverTable - Thermofoil Top, color Arctic White List Price \$955 Style Type Description Cantilever Table Small Cantilever Table - Wilsonart Laminate, color Artric White List Price \$948 Ons Base Options - must special spec	Color Arctic White 12w x 14d x 22h List Price \$1,046 Style Type Description Overall Cantilever Table Small CantileverTable - Thermofoil Top, color Arctic White 12w x 14d x 22h List Price \$955 Style Type Description Overall 12w x 14d x 22h List Price \$955 List Price \$948 Small Cantilever Table - Wilsonart Laminate, color Artric White 12w x 14d x 22h Contilever Table Small Cantilever Table - Wilsonart Laminate, color Artric White 12w x 14d x 22h Contilever Table Small Cantilever Table - Wilsonart Laminate, color Artric White 12w x 14d x 22h Contilever Table Small Cantilever Table - Wilsonart Laminate, color Artric White 12w x 14d x 22h Contilever Table Small Cantilever Table - Wilsonart Laminate, color Artric White 12w x 14d x 22h Contilever Table Small Cantilever Table - Wilsonart Laminate, color Artric White 12w x 14d x 22h Contilever Table Small Cantilever Table - Wilsonart Laminate, color Artric White 12w x 14d x 22h Contilever Table Small Cantilever Table - Wilsonart Laminate, color Artric White 12w x 14d x 22h Contilever Table Small Cantilever Table - Wilsonart Laminate, color Artric White 12w x 14d x 22h Contilever Table Small Cantilever Table - Wilsonart Laminate, color Artric White 12w x 14d x 22h Contilever Table Small Cantilever Table - Wilsonart Laminate, color Artric White 12w x 14d x 22h Contilever Table Small Cantilever Table - Wilsonart Laminate, color Artric White 12w x 14d x 22h Contilever Table Small Cantilever Table - Wilsonart Laminate, color Artric White 12w x 14d x 22h Contilever Table Small Cantilever Table - Wilsonart Laminate, color Artric White 12w x 14d x 22h Contilever Table Small Cantilever Table - Wilsonart Laminate, color Artric White 12w x 14d x 22h Contilever Table Small Cantilever Table - Wilsonart Laminate, color Artric White 12w x 14d x 22h Contilever Table Small Cantilever Table - Wilsonart Laminate, color Artric White 12w x 14d x 22h Contilever Table Small Cantilever Table - Wilsonart Laminate, color Artric White 12w x 14d x 22h Contilever Table Smal

4000CTC Custom Thermofoil upcharge per color - NET

4000CSC Custom LG Solid Surface upcharge per color - NET

Cantilever Table

Product Code	Style	Type	Description	Dimensions	Weight Cap.
500	Cantilever	Table	Large Cantilever Table - Solid Surface	Overall	N/A
J	List Price \$1,046		top, color Arctic White	13.5w x 15.5d x 23.5h	TV/A
Product Code	Style	Туре	Description	Dimensions	Weight Cap.
500	Cantilever	Table	Large Cantilever Table - Thermofoil top,	Overall	N/A
			color Arctic White	13.5w x 15.5d x 23.5h	IV/A
	List Price				
5	\$955				
Table Top Option	s Options				
Table Top Options			Base Options - must specify		
4000CLC Custom Wilso	nart laminate upcharge per color -	NET	\$324 STANDARD Powder coated base i	in standard IOA colors - must specify color	No Upcharge

UPCHARGE Stainless Steel

4000CPF Custom powdercoat finish upcharge per color - NET

\$297

\$637

Back to Index

\$164

\$234

Contact Customer Service

Contact Customer Service

Contact Customer Service

Catesby Table

Product Code	Style	Туре	Description	Dimensions	Weight Cap.
336T18SQ-W	Catesby	Table	18 Square Table - Top in Wilsonart	Overall	N/A
			Laminate	18w x 18d x 17 h	14/4
	List Price				
n # W	Contact Custome	r Sarvica			

Product Code	Style	Type	Description	Dimensions	Weight Cap.
336T20SQ-W	Catesby	Table	20 Square Table - Top in Wilsonart	Overall	N/A
			Laminate	20w x 20d x 17 h	TV/A
	List Price				
	Contact Customer	Sorvico			

Product Code	Style	Туре	Description	Dimensions	Weight Cap.
336T23SQ-W	Catesby	Table	23 Square Table - Top in Wilsonart	Overall	N/A
			Laminate	23w x 23d x 17 h	IN/ A
H L H	List Price				

Catesby Table Options			
Boot Options		Top Options	
STANDARD Powdercoat in IOA standsard colors - must specify	No Upcharge	LAMINATE STANDARD: Fusion Maple or Neutral Glace	No Charge
4000CPF Custom powdercoat finish upcharge per color - NET	\$164	4000CLC Custom Wilsonart laminate upcharge per color - NET	\$324
Leg Options			
STANDARD Hard maple legs in IoA standard finish - Specify Finish Color	No Upcharge		
4000CWF Custom wood finish per color - NET	\$297		

Contact Customer Service

Contact Customer Service

Contact Customer Service

Catesby Table

•					
Product Code	Style	Type	Description	Dimensions	Weight Cap.
 336T30SQ-W	Catesby	Table	30 Square Table - Top in Wilsonart	Overall	N/A
			Laminate	30w x 30d x 17 h	IN/ A
	List Price				

Product Code	Style	Type	Description	Dimensions	Weight Cap.
336T18SQ-SS	Catesby	Table	18 Square Table - Solid Surface Top (Arctic White)	Overall	N/A
	List Price				

Product Code	Style	Туре	Description	Dimensions	Weight Cap.
336T20SQ-SS	Catesby	Table	20 Square Table - Solid Surface Top	Overall	N/A
			(Arctic White)	20w x 20d x 17 h	IN/ A
	List Price				

Catesby Table Options			
Boot Options		Top Options	
STANDARD Powdercoat in IOA standsard colors - must specify	No Upcharge	LAMINATE STANDARD: Fusion Maple or Neutral Glace	No Charge
4000CPF Custom powdercoat finish upcharge per color - NET	\$164	4000CLC Custom Wilsonart laminate upcharge per color - NET	\$324
Leg Options			
STANDARD Hard maple legs in IoA standard finish - Specify Finish Color	No Upcharge		
4000CWF Custom wood finish per color - NET	\$297		

Contact Customer Service

Contact Customer Service

Catesby Table

Product Code	Style	Туре	Description	Dimensions	Weight Cap.
336T23SQ-SS	Catesby	Table	23 Square Table - Solid Surface Top	Overall	· ·
			(Arctic White)	23w x 23d x 17 h	N/A
	List Price				

Product Code	Style	Style Type Description		Dimensions	Weight Cap.
336T30SQ-SS	Catesby	Table	30 Square Table - Solid Surface Top	Overall	N/A
			(Arctic White)	30w x 30d x 17 h	N/A
	List Price				
	Contact Customor	Camina			

STANDARD Options			
Boot Options		Top Options	
STANDARD Powdercoat in IOA standsard colors - must specify	No Upcharge	LAMINATE STANDARD: Fusion Maple or Neutral Glace	No Charge
4000CPF Custom powdercoat finish upcharge per color - NET	\$164	4000CLC Custom Wilsonart laminate upcharge per color - NET	\$324
Leg Options			
STANDARD Hard maple legs in IoA standard finish - Specify Finish Color	No Upcharge		
4000CWF Custom wood finish per color - NET	\$297		

Catesby Table

Product Code	Product Code Style		Description	Dimensions	Weight Cap.
336T2330-SS	Catesby	Table	23 x 30 Rectangle Table - Solid Surface	Overall	N/A
			Top (Arctic White)	23d x 30w x 17 h	TV/A
H L	List Price				

Product Code	Style	Type	Description	Dimensions	Weight Cap.
336T2330-W	Catesby	Table	23 x 30 Rectangle Table - Top in	Overall	NI/A
			Wilsonart Laminate	23d x 30w x 17 h	N/A
	List Price				

STANDARD Options

Contact Customer Service

Contact Customer Service

STANDARD Options			
Boot Options		Top Options	
STANDARD Powdercoat in IOA standsard colors - must specify	No Upcharge	LAMINATE STANDARD: Fusion Maple or Neutral Glace	No Charge
4000CPF Custom powdercoat finish upcharge per color - NET	\$164	4000CLC Custom Wilsonart laminate upcharge per color - NET	\$324
Leg Options			
STANDARD Hard maple legs in IoA standard finish - Specify Finish Color	No Upcharge		
4000CWF Custom wood finish per color - NET	\$297		

Delos Table

Product CodeStyleTypeDescriptionDimensionsWeight Cap.271-2448-LDelosTable48 Rectancle Table - Laminate TopOverallN/A48w x 24d x 15.5h



List	Price
\$1,4	497

Product Code	Style	Type	Description	Dimensions	Weight Cap.
271-2448-SS	Delos	Table	48 Rectancle Table - Solid Surface Top	Overall 48w x 24d x 15.5h	N/A



List Price

Delos Table Options

Powdercoat Options

STANDARD Powder coated base in IOA standard colors

4000CPF Custom powdercoat finish upcharge per color - NET

Leg Options

STANDARD Wood finish: Standard in one of 8 wood finishes

No Charge

4000CWF Custom wood finish per color - NET

Table Top Options
No Upcharge
LAMINATE STANDARD

\$297

LAMINATE STANDARD: standard IOA laminates

4000CLC Custom Wilsonart laminate upcharge per color - NET

SOLID SURFACE STANDARD: Arctic White

Contact Customer Service

4000CSC Custom LG Solid Surface upcharge per color - NET

\$637

Delos Table

Product CodeStyleTypeDescriptionDimensionsWeight Cap.270-S24-LDelosTable24 Square Table - Laminate TopOverall24 square x 20h



List Price

Back to Index

Product Code	Style	Type	Description Dimensions		Weight Cap.
270-S24-SS	Delos	Table	24 Square Table - Solid Surface Top	Overall	N/A
			24 Square rable Solid Surface rop	24 square x 20h	14/ 🖰



List Price \$2,084

Delos Table Options

Powdercoat Options		I
STANDARD Powder coated base in IOA standard colors	No Upcharge	
4000CPF Custom powdercoat finish upcharge per color - NET	\$164	
Leg Options		
STANDARD Wood finish: Standard in one of 8 wood finishes	No Charge	
4000CWE Custom wood finish per color - NET	\$297	

Table Top Options

LAMINATE STANDARD: standard IOA laminates

4000CLC Custom Wilsonart laminate upcharge per color - NET

SOLID SURFACE STANDARD: Arctic White

Contact Customer Service

4000CSC Custom LG Solid Surface upcharge per color - NET

\$637

Delos Table

Product CodeStyleTypeDescriptionDimensionsWeight Cap.270-R26-LDelosTable26 Round Table - Laminate TopOverall
26 round x 20h



List Price \$1,125

Product Code	Style	Type	Description	Dimensions	Weight Cap.
270-R26-SS	Delos	Table	26 Round Table - Solid Surface Top	Overall 26 round x 20h	N/A



List Price \$2.084

Delos Table Options

Powdercoat Options STANDARD Powder coated base in IOA standard colors 4000CPF Custom powdercoat finish upcharge per color - NET Leg Options STANDARD Wood finish: Standard in one of 8 wood finishes 4000CWF Custom wood finish per color - NET \$297

Table Top Options

LAMINATE STANDARD: standard IOA laminates	No Charge
4000CLC Custom Wilsonart laminate upcharge per c	or - NET \$324
SOLID SURFACE STANDARD: Arctic White	Contact Customer Service
4000CSC Custom LG Solid Surface upcharge per col	- NET \$637

Delos Table

Product Code Style Туре Description Dimensions Weight Cap. 270-S36-L Delos Table Overall 36 Square Table - Laminate Top N/A 36 square x 15.5h



List Price \$1,606

Product Code	Style	Туре	Description	Dimensions	Weight Cap.
270-S36-SS	Delos	Table	36 Square Table - Solid Surface Top	Overall	N/A
			30 Square Table Solid Surface Top	36 square x 15.5h	IN/ A



List Price \$2.925

Delos Table Options

Powdercoat Options

STANDARD Powder coated base in IOA standard colors \$164 4000CPF Custom powdercoat finish upcharge per color - NET Leg Options

STANDARD Wood finish: Standard in one of 8 wood finishes 4000CWF Custom wood finish per color - NET

No Upcharge

No Charge \$297

Table Top Options

LAMINATE STANDARD: standard IOA laminates No Charge \$324 4000CLC Custom Wilsonart laminate upcharge per color - NET SOLID SURFACE STANDARD: Arctic White Contact Customer Service \$637 4000CSC Custom LG Solid Surface upcharge per color - NET

Delos Table

Product Code	Style	Type	Description	Dimensions	Weight Cap.
270-R44-L	Delos	Table	44 Round Table - Laminate Top	Overall	N/A
			Tritodila rabio Editiliato rop	44 round x 15.5h	, , ,



List Price \$2,245

Product Code	Style	Туре	Description	Dimensions	Weight Cap.
270-R44-SS	Delos	Table	44 Round Table - Solid Surface Top	Overall	N/Δ
			44 Round Public Solid Surface Pop	44 round x 15.5h	IV/A



List Price \$4,448

HeySH

Delos Table Options

4000CWF Custom wood finish per color - NET

Powdercoat Options	
STANDARD Powder coated base in IOA standard colors	No Upcharge
4000CPF Custom powdercoat finish upcharge per color - NET	\$164
Leg Options	
STANDARD Wood finish: Standard in one of 8 wood finishes	No Charge
1000CWE Custom wood finish per color - NET	\$297

Table Top Options

LAMINATE STANDARD: standard IOA laminates No Charge \$324 4000CLC Custom Wilsonart laminate upcharge per color - NET Contact Customer Service SOLID SURFACE STANDARD: Arctic White \$637 4000CSC Custom LG Solid Surface upcharge per color - NET

Joey Tables

Product	t Code	St	yle	Ту	pe pe		Description				Dime	nsions		Weight Cap
J200-I	-BSC	Jo	ey	Tak	oles	2 Drawer Be	dside Table - L	aminate Ton		Ove	erall	i		N/A
	II all					2 Drawer Be	asiae rabie E	arrinate rop		34 h x 20	0 d x 21 w			14//
			List Price	9										
			Contact Custo	omer Service										
	1 1													
Product	t Code	St	yle	Ту	rpe		Description				Dime	nsions		Weight Ca
J200-B	BSC-D	Jo	ey	Tak	oles	1-Drawer	& 1-Door Bedsi	de Table -		Ove	erall			N/A
00							Laminate Top			34 h x 20	0 d x 21 w			14/ /
00			List Price	Э										
			Contact Custo	omer Service										
П	1													
Product	ct Code	St	yle	Ту	pe		Description				Dime	nsions		Weight C
J200-		St; Jo			rpe pol		·			Ove	Dime erall		ecific	
	-STL	Jo	ey		ool		Description Stool					Spe	ecific /A	
	-STL	Jo	ey	Sto	ool		·				erall	Spe		
J200-	-STL Grade A	Jo COM requirer <u>Grade B</u>	ey ment :1 yds ea <u>Grade C</u>	Sto ach no repeats <u>Grade D</u>	ool s. <u>Grade E</u>	Grade F	Stool	Grade H	<u>Grade I</u>	18 h x 17 s	erall w x 14.5 d Grade K	Spe N <u>Grade L</u>	/A <u>Grade M</u>	- N/A Grade
J200-	-STL	Jo COM requirer	ey ment : 1 yds ea	Sto	s.	<u>Grade F</u> \$950	Stool	<u>Grade H</u> \$1,003	<u>Grade I</u> \$1,030	18 h x 17	erall w x 14.5 d	Spe N	/A	Weight Ca N/A Grade \$1,182
J200 COM \$752	-STL Grade A	Jo COM requirer <u>Grade B</u> \$843	ey ment :1 yds ea <u>Grade C</u>	Sto ach no repeats <u>Grade D</u>	ool s. <u>Grade E</u>		Stool			18 h x 17 s	erall w x 14.5 d Grade K	Spe N <u>Grade L</u>	/A <u>Grade M</u>	- N/A Grade
J200- COM \$752 ey Tab	-STL Grade A \$817	Jo COM requirer <u>Grade B</u> \$843	ey ment :1 yds ea <u>Grade C</u>	Sto ach no repeats <u>Grade D</u>	ool s. <u>Grade E</u>		Stool Grade G \$977			18 h x 17 s	erall w x 14.5 d Grade K	Spe N <u>Grade L</u>	/A <u>Grade M</u>	- N/A Grade
COM \$752 ey Tab	Grade A \$817	Jo COM requirer Grade B \$843	ey ment : 1 yds ea <u>Grade C</u> \$870	Sto ach no repeats <u>Grade D</u> \$897	ool s. <u>Grade E</u>		Stool Grade G \$977 Powderce	\$1,003	\$1,030	18 h x 17 s Grade J \$1,056	erall w x 14.5 d Grade K \$1,083	Spe N <u>Grade L</u>	/A <u>Grade M</u>	- N/A Grade \$1,18
COM \$752 ey Tab able Top	Grade A \$817 Diles Optico Options Fixed or foldin	Jo COM requirer Grade B \$843 DNS	ey ment : 1 yds ea Grade C \$870	Sto ach no repeats <u>Grade D</u> \$897	Grade E \$923	\$950	Stool Grade G \$977 Powderco	\$1,003	\$1,030 d base in IOA	18 h x 17 y Grade J \$1,056	erall w x 14.5 d Grade K \$1,083	Spe N <u>Grade L</u>	/A Grade M \$1,136	- N/A <u>Grade</u> \$1,18.
COM \$752 ey Tab able Top	Grade A \$817 Diles Optico Options Fixed or foldin	Jo COM requirer Grade B \$843 DDS ag shelf in Wils er drawer (per	Grade C \$870	Sto ach no repeats Grade D \$897	Grade E \$923	\$950 \$196	Stool Grade G \$977 Powderco	\$1,003 Dat Options Powder coate	\$1,030 d base in IOA	18 h x 17 y Grade J \$1,056	erall w x 14.5 d Grade K \$1,083	Spe N <u>Grade L</u>	Grade M \$1,136	- N/A <u>Grade</u> \$1,18.
J200- COM \$752 ey Tab able Top 1000SCH F	Grade A \$817 Oles Optico Options Fixed or foldin Drawer liner po	Grade B \$843 DNS og shelf in Wils er drawer (per	Grade C \$870	Sto ach no repeats Grade D \$897	Grade E \$923	\$950 \$196 \$126	Stool Grade G \$977 Powderco	\$1,003 Dat Options Powder coate	\$1,030 d base in IOA	18 h x 17 y Grade J \$1,056	erall w x 14.5 d Grade K \$1,083	Spe N <u>Grade L</u>	Grade M \$1,136	- N/A <u>Grade</u> \$1,18:
COM \$752 ey Tab able Top 1000SCH F 1000LNR E	Grade A \$817 Dies Optico Options Fixed or foldin Drawer liner po	Grade B \$843 DNS og shelf in Wils er drawer (per c laminate colo	Grade C \$870	Sto ach no repeats Grade D \$897	Grade E \$923	\$950 \$196 \$126 \$298	Stool Grade G \$977 Powderco	\$1,003 Dat Options Powder coate	\$1,030 d base in IOA	18 h x 17 y Grade J \$1,056	erall w x 14.5 d Grade K \$1,083	Spe N <u>Grade L</u>	Grade M \$1,136	- N/A <u>Grade</u> \$1,18:

Leo Tables

Product Code	Style	Type	Description	Dimensio	Dimensions	
276-CT	Leo	Lounge	Coffee Table - Solid Surface	Overall	Specific	550 lbs.
	List		Powdercoated steel base	15 h x 44 w x 22 d	n/a	330 lbs.
	\$3,253					

Product Code	Style	Type	Description	Dimens	Dimensions		
276-CT	Leo	Lounge	Coffee Table - Thermofoil	Overall	Specific	550 lbs.	
			Powdercoated steel base	15 h x 44 w x 22 d	n/a	550 lbs.	
	List						
V	\$2,402						

Product Code	Style	Туре	Description	Dimensio	Weight Cap.	
276-ET	Leo	Lounge	End Table - Solid Surface	Overall	Specific	550 lbs.
	List		Powdercoated steel base	18 h x 22 w x 22 d	n/a	

Product Code	Style	Туре	Description	Dimensio	Weight Cap.	
276-ET	Leo	Lounge	End Table - Thermofoil	Overall	Specific	550 lbs.
	List \$1.204		Powdercoated steel base	18 h x 22 w x 22 d	n/a	330 lb3.

Options

Base Options

STANDARD Heavy gauge steel frame - Silver Metallic

4000CPF Custom powdercoat finish upcharge per color - NET

\$1,662

No Upcharge \$164

Prato Table

Product CodeStyleTypeDescriptionDimensionsWeight Cap.730-R36PratoTableSolid Stainless Inlay Table 36 DiameterOverallN/A



List Price \$5,813

Product Code	Style	Type	Description Dimensions		Weight Cap.
730-R30	Prato	Table	Solid Stainless Inlay Table 30 Diameter	Overall	NI/A
			Solid Stairliess Irliay Table 30 Diameter	30 dia x 16h	IV/A



List Price \$5,535

Product Code	Style	Type	Description Dimensions		Weight Cap.
730-R18	Prato	Table	Solid Stainless Inlay Table 18 Diameter	Overall	N/A
			18 dia x 18h	,	



List Price \$2,830

Prato Table Options

Base Options

STANDARD Powder coated base in standard colors: Black, White, Silver Metallic, and Special Gray.

4000CPF Custom powder coated finish upcharge per color - NET

No Upcharge \$164

Table top Options

Contact Customer Service Back to Index

Prato Table

Product CodeStyleTypeDescriptionDimensionsWeight Cap.730-T2436PratoTableSolid Stainless Inlay Table 24 X 36OverallN/A



List Price \$6,191

Product Code	Style	Туре	Description Dimensions		Weight Cap.
730-T2828	Prato	Table	Solid Stainless Inlay Table 28 X 28	Overall	
			Solid Stainless Inlay Table 28 X 28	28w x 28d x 16h	IV/A



List Price \$5,991

Product Code	Style	Type	Description	Weight Cap.	
730-T18	Prato	Table	Solid Stainless Inlay Table 18 Square	Overall	NI/A
		Solid Stairliess Irriay Table to Square	18w x 18d x 18h		



List Price \$2,759

Prato Table Options

Base Options

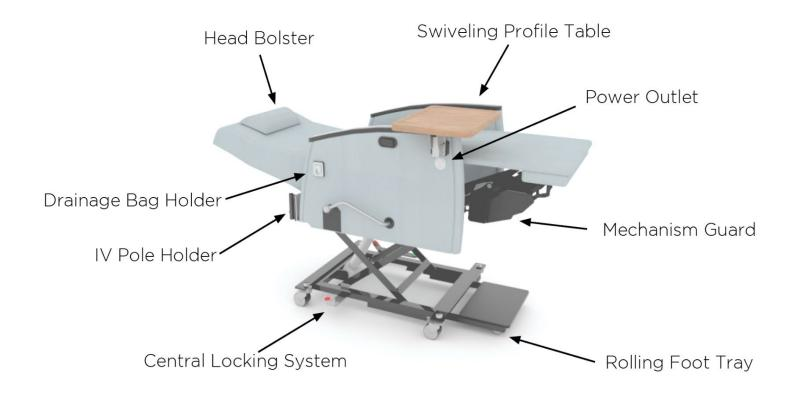
STANDARD Powder coated base in standard colors: Black, White, Silver Metallic, and Special Gray.

4000CPF Custom powder coated finish upcharge per color - NET

No Upcharge \$164

Table top Options

Contact Customer Service Back to Index



Options & Accessories

Standard	d Access	ories
----------	----------	-------

tandard Accessories		
4000DBH Drainage bag hook-up - set of two	\$174	Unspecified
4000RHH Restraint hook-up - set of two	\$174	Unspecified
4000CRH Custom restraint hook-up	\$283	Unspecified
4000XTH Oxygen tank holder	\$172	Unspecified
4009BPB Tubular steel push bar - old style w/soft grip (09M)	\$227	Unspecified
4000PBR Tubular steel push bar - NO SOFT GRIP	\$198	Unspecified
4000PBS Soft grip push bar	\$171	Unspecified
4000PBT Orthopedic push bar	\$529	Unspecified
4000TPB Custom trendelenburg support steel push bar	\$327	Unspecified
4000PBC Push bar cover	\$79	Unspecified
4000PBS-2V Soft grip push bar - 2 vertical push bars per unit	\$501	Unspecified
4000IVP IV Pole & holder	\$390	Unspecified
4000IVH IV Pole holder only	\$94	Unspecified
4000PHK Purse hook	\$31	Unspecified
4000RMP Remote pouch	\$76	Unspecified
4000RCS Remote control straps - one each side of back	\$101	Unspecified
4000RMH TV remote holder - black plastic	\$44	Unspecified
4000AHB Adjustable head bolster	\$123	Unspecified
4000PRD Paper roll dispenser - attached to back of chair	\$302	Unspecified
4000ISP Custom inside fingerpull	\$210	Unspecified
4000FRG Footrest guards - black plastic	\$152	Unspecified
4009VPB Double - vertical - lateral push bar	\$453	(09m)
4000TAG Embroidered Tag - Standard size 2"x 6" Set up \$715 and then \$96 each	\$0	Price drops with quantity
4000XMB Seat moisture barrier	\$69	small chair
4000XMB1 Seat moisture barrier	\$117	recliner
4000XMBX Seat & back mositure barrier	\$138	sofa
4000FPX Fall Prevention System - Tip Resistant with non-breaking footrest up to 300 lbs	\$899	15, 15-650, 15-750, 51, 51m, 51H 51swb, 52, 52m, 52HL, 52swl 25M
Moxy Back		
4000BK Moxy Back - only available on 51,52,and 53 models		51, 52, 53
4000BM Moxy Bumpers - only available on 51,52,and 53 models	\$769	51, 52, 53
Glider Lock-Out		
4053GLO Glider lock-out (stops glider motion)		53 mech
4060GLO Glider lock-out (stops glider motion)		60 mech
4063GLO Glider lock-out (stops glider motion)		63 mech
4061CLO Custom lock-out for the 336-61		61 mech
		Back to Inde

Ro	lling	Foot	Tray
----	-------	------	------

4000RFT Rolling foot tray	\$403	Unspecified
4052RFT5 Rolling foot tray - used with 5" casters	\$646	Unspecified
4000RFT-HL Rolling foot tray - hydraulic lift recliners	\$656	Unspecified
Casters		
4000CST20 Caster base: two swivel-locking rear casters, two fixed front casters	\$363	Unspecified
4000CST30 Caster base: two swivel-locking rear casters, two fixed front casters	\$364	Unspecified
4000CST30-4 Caster base: four swivel-locking rear casters	\$398	Unspecified
4000CST35 Caster base: two swivel-locking rear casters, two fixed front casters	\$346	Unspecified
4000CST35-4 Caster base: four swivel-locking rear casters	\$364	Unspecified
4000CST60 Caster base: two swivel-locking rear casters, two fixed front casters	\$326	Unspecified
Folding Tablets - Folding tablet that does not swivel and is not removable		
4000FST Folding side tablet - 10x13 thermofoil top	\$399	Unspecified
4000FSTX Folding side tablet - 10x17 thermofoil top - Must specify finish	\$433	Unspecified
4000FST-SS Folding side tablet - 10x13 LG solid surface top - Artic White	\$581	Unspecified
Swiveling Tablets - Folding swivel tablet that is not removable		
4000SPT2 BKH swivel profile tablet 14x19 thermofoil top - Must specify finish	\$620	Unspecified
4000SPT2X BKH swivel profile tablet -15 x 21.5 thermofoil top - Must specify finish	\$684	Unspecified
4000SPT2-LIP BKH swivel profile tablet -14 x 19 thermofoil top W/LIP - Must specify finish	\$643	Unspecified
Swiveling Tablets - Removable tablet that does not fold		
4000SWT Swiveling side tablet - 10x13 thermofoil top - Must specify finish	\$280	Unspecified
4000SWTX Swiveling side tablet - 10x17 thermofoil top - Must specify finish	\$299	Unspecified
	·	'

Tab	let	Cup	Hol	der -	- Can	be	added	to	the	tablets	above
-----	-----	-----	-----	-------	-------	----	-------	----	-----	---------	-------

let Cup Holder - Can be added to the tablets above		
4000CUP side tablet - cup holder only	\$112	Unspecified
	\$0	
gotron Arm and Electronics	\$0	
4000ETV Ergotron TV arm - no wiring (will need VESA pattern from TV)	\$769	Unspecified
4000CC12 12' Coaxial cable	\$137	Unspecified
4000ETV-W Ergotron arm wiring	\$91	Unspecified
4000ETVX Extended Ergotron TV arm - no wiring (will need VESA pattern from TV)	\$1,027	Unspecified
4000EAT Ergotron arms track (per arm)	\$303	Unspecified
4000IPC IPAD cradle (Must also specify Ergotron TV arm to mount IPAD cradle to)	\$619	Unspecified
4000TVE 12V DVD extension	\$121	Unspecified
4000BBU Battery back up for motorized product (for emergency situations only)	\$244	Unspecified
4000ESW Emergency Switch on rear side of back	\$84	Unspecified
4000EXB Extra vertical control button for assist to stand on 628-09M-750	\$274	Unspecified
4000XPC15 15' Power cord	\$95	Unspecified
4000FCW Foot control switch - 1 button - controls lift , wand control for back / footrest	\$391	Unspecified
4000FC3 Foot control switch - 3 button - controls lift, back / footrest	\$903	Unspecified
4000HSL-NM Heated seat & lumbar	\$1,237	Unspecified
4000HC-MSG Heated seat & lumbar w/massage - NOT on kangaroo	\$1,557	Unspecified
4000POP One 3-prong outlet, no USB - round plug w/power cord	\$282	Unspecified
4000USBC-P One USB-A port and One USB-C Port	\$469	Unspecified
4000SHR Speaker Headrest - (COM req 1/2 yd)	\$1,501	Unspecified
Grade A upholstery	\$1,534	Unspecified
Grade B upholstery	\$1,547	Unspecified
Grade C upholstery	\$1,560	Unspecified
Grade D upholstery	\$1,574	Unspecified
Grade E upholstery	\$1,587	Unspecified
Grade F upholstery	\$1,600	Unspecified
Grade G upholstery	\$1,614	Unspecified
Grade H upholstery	\$1,627	Unspecified
Grade I upholstery	\$1,640	Unspecified
Grade J upholstery	\$1,653	Unspecified
Grade K upholstery	\$1,667	Unspecified
Grade L upholstery	\$1,680	Unspecified
Grade M upholstery	\$1,693	Unspecified
Grade N upholstery	\$1,716	Unspecified

Folding Arm Rest

4000FAR Folding arm - specify right or left arm facing unit (COM req 1/2 yd)	\$622	Suspend & Kangaroo
Grade A upholstery	\$660	Suspend & Kangaroo
Grade B upholstery	\$675	Suspend & Kangaroo
Grade C upholstery	\$690	Suspend & Kangaroo
Grade D upholstery	\$706	Suspend & Kangaroo
Grade E upholstery	\$721	Suspend & Kangaroo
Grade F upholstery	\$736	Suspend & Kangaroo
Grade G upholstery	\$752	Suspend & Kangaroo
Grade H upholstery	\$766	Suspend & Kangaroo
Grade I upholstery	\$781	Suspend & Kangaroo
Grade J upholstery	\$796	Suspend & Kangaroo
Grade K upholstery	\$812	Suspend & Kangaroo
Grade L upholstery	\$827	Suspend & Kangaroo
Grade M upholstery	\$842	Suspend & Kangaroo
Grade N upholstery	\$868	Suspend & Kangaroo
Drawers		

Drawers

4000WDR Two drawers - Wilsonart laminate fronts - Must specify color	\$679	570 - 96,97
4092WDR Two drawers - Wilsonart laminate fronts - Must specify color	\$885	570-92

System	
Description	List
central lock 570-88 and 570n-88 3" wheel	\$2,245
central lock 570-92-96-97-917 2" wheel	\$1,545
Sidelines 570-504 and 570-70 central lock 3" wheel	\$1,584
110-111 central lock 3" wheel	\$1,450
29m central lock 3" wheel	\$1,548
09 central lock kit 3" wheel	\$1,618
3" central locking caster Standard 15's and 483-15 483-50	\$1,560
3" cl for 15-650 and 15-750	\$1,645
51 central lock 3" and 4" wheels	\$1,552
52 central lock 3" and 4" wheels	\$1,552
53 central lock 3" and 4" wheels	\$1,125
HL-51 central lock 3" and 4" wheels	\$1,357
HL-52 central lock 3" and 4" wheels	\$1,357
20 style chair-not motorized 3" wheel	\$1,741
40 style chair 3"	\$1,575
45 style chair 3"	\$1,543
0092 2" wheel	\$1,186
11 style mech not PR with 3" cl	\$1,517
annina 408-17 central lock back of chair only 3" wheel	\$887
cable locking system for 108-56 style	\$552
cable locking system for 108-56 style	\$552
3"cl for 628s-10 or any 10 mech chair	\$1,540
OB Stirrups - Standard (628-29M only Assembled on the recliner)	\$2,591
OB Stirrups - Flip (628-29M only Assembled on the recliner)	\$2,591
	central lock 570-88 and 570n-88 3" wheel central lock 570-92-96-97-917 2" wheel Sidelines 570-504 and 570-70 central lock 3" wheel 110-111 central lock 3" wheel 29m central lock kit 3" wheel 09 central lock kit 3" wheel 3" central locking caster Standard 15's and 483-15 483-50 3" cl for 15-650 and 15-750 51 central lock 3" and 4" wheels 52 central lock 3" and 4" wheels HL-51 central lock 3" and 4" wheels HL-52 central lock 3" and 4" wheels 20 style chair-not motorized 3" wheel 40 style chair 3" 45 style chair 3" 0092 2" wheel 11 style mech not PR with 3" cl annina 408-17 central lock back of chair only 3" wheel cable locking system for 108-56 style cable locking system for 108-56 style 3"cl for 628s-10 or any 10 mech chair

Privacy Panels

30 square panel	S	
Acrylic		
30sq-Ppa-1	Single wide panel for a single chair	\$1,008
30sq-Ppa-2	Double wide panel for 2 joined chairs	\$1,898
30sq-Ppa-3	Triple wide panel for 3 joined chairs	\$2,191
Laminated		
30sq-Ppl-1	Single wide panel for a single chair	\$1,186
30sq-Ppl-2	Double wide panel for 2 joined chairs	\$2,511
30sq-Ppl-3	Triple wide panel for 3 joined chairs	\$2,852